

Approved Budget FY 2018/2019

# **City of Coos Bay Budget Committee**

#### Fiscal Year 2018/2019

# **City Council Members**

Joe Benetti, Mayor Jennifer Groth, Council President Lucinda DiNovo Drew Farmer Stephanie Kilmer Stephanie Kramer Philip Marler

# Citizen Lay Members

Patrick Terry
Harold Folker
Steve Horne
Melissa Cribbins
Roy Metzger
Joseph Monahan
Curt Benward

#### **Administrative Staff**

City Manager Rodger Craddock
Finance Director Susanne Baker
Fire Chief Mark Anderson
Library Director Samantha Pierson
Police Chief Gary McCullough
Public Works & Community Development Director Jim Hossley

# City of Coos Bay Budget 2018/2019 Table of Contents

Budget Committee Members	DEBT SERVICE BUDGET	
Table of Contents	Bond Redemption Schedule	45
Mission Statement, 25 Year Vision, Leadership Approach,	G.O. Bond Redemption Fund	
and Council Priorities	Revenue Bond Redemption Fund	
City of Coos Bay Budget Message	·	
	CAPITAL IMPROVEMENT BUDGET	
Property Tax Levy Computations1	Special Improvement Fund	
List of Transfers4	Street Improvement Fund5	51
Summary of Resources and Expenditures5	Parks Improvement Fund	
Summary of General Fund Resources7	Bike/Pedestrian Fund	54
General Fund Resources and Expenditures8	Transportation SDC Fund	55
·	Wastewater SDC Fund5	56
OPERATING BUDGET	Stormwater SDC Fund5	58
General Fund		
City Council12	RESERVE BUDGET	
City Manager13	Fire Station Reserve Fund	
Urban Renewal Administration14	Wastewater Improvement Fund6	
Finance15	Major Capital Reserve Fund	
City Attorney16	Jurisdictional Exchange Streets Reserve Fund6	63
City Hall17	Technology Reserve Fund6	64
Community Contributions18	County-wide CAD Core Reserve Fund6	ô5
Non-Departmental/Other Financing Sources 19	Rainy Day Reserve Fund6	66
Police21		
Fire24	APPENDIX	
Public Works & Community Development26	ATime Driven Activity Explanation	
Gas Tax Fund30	BSalary Distribution Chart	
Wastewater Fund32	CSalary Distribution Chart Changes	
Hotel/Motel Tax Fund38	DSalary Schedule	
Library Fund40	EBudget Glossary	
Building Codes Fund42	FAcronyms List	
9-1-1 Tax Fund44		
Library ESO Fund48		



# **City of Coos Bay Mission Statement**

The Mission of the City of Coos Bay is to work as a stable, progressive municipality to enhance the quality of life for all citizens through a government that is accessible to everyone and dedicated to the development of a diversified economy, sound fiscal planning; and preservation and enhancement of the cultural, historical, and natural beauty of our area.

# City Council's 25 Year Vision

- Coos Bay is a vital, thriving, and beautiful city serving both local residents and visitors.
- Our community is a safe place.
- We are thoughtful and intentional in our approach to growth in all nodes of the City Downtown, Empire, and Eastside.
- We have a diverse and bustling economy. Coos Bay is welcoming and supportive for businesses small and large.
- City infrastructure and facilities are well-maintained and fully meet the needs of the community.
- Our waterfront, greenspaces, sidewalks, and trails offer healthy recreation opportunities for all to enjoy.
- We work closely with our partners in North Bend, Coos County, and the region to achieve our mutual goals.

# City Council's Leadership Approach for 2017-2019

- The Council serves the whole City.
- The City is a good steward, good partner, good communicator, and collaborative leader.
- The Mayor and Councilors are leaders in articulating a vision for our City and demonstrating how we can achieve that vision.
- The City builds credibility through tangible actions, large and small, that benefit the people of Coos Bay.
- The City effectively informs and engages the community.



### 2017-2019 Council Priorities

# 1. The Coos Bay City Council has identified ongoing maintenance and improvement of the City's Wastewater System as a priority.

The City is in year five of an adopted twenty-year Wastewater System Capital Improvement Plan (CIP). It's the Council's desire to focus on the upcoming five years of the Capital Improvement Plan with emphasis on the following:

- The creation and adoption of five-year Financial Plan to address planned capital improvements and ongoing operational and maintenance needs. (To be accomplished before end of FYE2017)
- A Communications Plan aimed at educating the public on the health of the infrastructure to include deficiencies, the adopted CIP intended at addressing major system deficiencies along with the cost to operate and maintain this vital community utility. (To be accomplished before end of FYE2018)
- Evaluate current and potential policies aimed at improving and maintaining privately-owned business and residential sewer laterals which connect to the wastewater utility. Policies to be evaluated could include but are not limited to: (1) the requirement of sewer lateral inspections and the completion of necessary repairs prior to the sale of the property; (2) City considering financially partnering with private property owners who's laterals beneath the City's streets need to be replaced; and (3) an ordinance requiring commercial business to limit fats, oils, and grease from entering in the City's collection system. (To be accomplished before end of FYE2019)

# 2. The Coos Bay City Council has identified maintenance and repair of the City's Transportation and Parking Infrastructure as a priority.

The health of the City's roads and parking lots are in fair to poor condition due to deferred maintenance from a lack of sufficient resources. In 2013, the Council established a Streets Task Force which provided recommendations on the management and financing of transportation infrastructure. Two of the recommendations and been completed and a third pursued: (1) updating the City's Street Conditions Assessment report (updated in 2014 and adopted in 2015); (2) increasing the Pacific Power and Light franchise fee 2% to cover streetlight and traffic signal expenses paid out the limited City's share of state's gas tax which limited resources for street maintenance (franchise was renegotiated and adopted in 2015); implementing a local fuel tax (a gas tax ballot measure failed in 2016).

It's the Council's desire to focus on improving the health of the City's transportation and parking infrastructure through the following:

- The adoption of an ordinance aimed at preserving the health of the infrastructure through the establishment of requirements for utility companies who disturbed the road surface and/or road beds to maintain or install utilities. (To be accomplished before end of FYE2017)
- Consideration of increasing needed revenue through a local gas tax, Urban Renewal special levy, a street utility fee, parking district assessment and/or General Obligation bonds. (To be accomplished before end of FYE2018)



### 2017-2019 Council Priorities

# 3. The Coos Bay City Council has identified the building of a new Library facility outside of the tsunami inundation zone as a priority.

The foundation pilings supporting the Library have failed and resulted in foundation settlement. The cost to mitigate and stabilize the foundation far exceeds the value of the 60-year-old facility which is located within the tsunami inundation zone. While the foundation continues to sink, it is still considered safe to occupy; but there will come a time when it will no longer be useable. In 2014, the Council established a Library Facility Steering Committee who have undertaken a strategic planning process (Council adopted the Strategic Plan in 2015) and completed a library needs assessment in late 2016. It is currently being evaluated.

It's the Council's desire to focus on the following:

- Locate a site for the new library facility outside the tsunami inundation zone; and if possible, within the downtown URA district. (To be accomplished before end of CY 2017)
- Consider co-locating community resources to meet unmet community needs and generate funding options. (To be accomplished before end of CY2018)
- Create a capital building project budget and a fundraising plan to fund the project. (To be accomplished before end of CY2018)

# 4. The Coos Bay City Council has identified economic development as a priority.

There is little doubt that tourism is an important sector of the economy in our city and the greater community. The City's role in support of tourism promotions has been through its longstanding partnership in the Coos Bay North Bend Visitor Convention Bureau (VCB). The City of Coos Bay has a long history of supporting tourism attractions such as the Coos Art Museum, Marshfield Sun Museum, Egyptian Theatre, Dolphin Theatre, Coos Bay Boat Building Center, Coos History Museum, annual Tall Ship visits, Fun Festival, Blackberry Arts Festival, and Empire Clamboree, just to name a few organizations and events.

Through the City's two Urban Renewal Districts, a vast number of economic development projects have been undertaken over the years in an effort to eliminate blight which adversely affect how our city looks and the economic health of our community. While much has been done, the existing Downtown Urban Renewal District and the Empire Renewal District plans are in need of updating.

It's the Council's desire to focus on the following:

- Stabilize the VCB though an updated agreement. (To be accomplished before end of FYE2017)
- Consider increasing the transient occupancy tax with the goal of providing additional funds to the VCB. (To be accomplished before end of CY2018)



#### 2017-2019 Council Priorities

- Update the Downtown URA Plan. (To be accomplished before end of CY2017)
- Update the Empire URA Plan. (To be accomplished before end of CY2018)
- Complete the Jordan Cove Community Enhancement Plan and encourage adoption of the Plan by our Enterprise Zone partners. (To be accomplished before end of CY2017)
- Pursue development of the Hollering Place property. (To be accomplished before end of FYE2017)
- Update the Front Street Plan. (To be accomplished before end of CY2017)
- Update and reinstate System Development Charges to defray the costs of creating additional capacity in transportation, wastewater, and stormwater infrastructure for future development within the City. (To be accomplished before end of CY2018)
- Create and adopt a 20-year infrastructure Capital Improvement Plan to identify and plan for future infrastructure needs. (To be accomplished before end
  of CY2018)

#### 5. The Coos Bay City Council has identified updating the City Charter as a priority.

The Coos Bay City Charter is the most important legal document of the City. The Coos Bay City Charter defines the powers, functions, and essential procedures of city government. The City Charter has been amended from time to time to meet the needs of the City and the desires of the voters. One of the prior amendments (public safety staffing levels) was determined after the amendment to be unconstitutional and invalid. The wording of another amendment (bonding) contradicts another section and is overly broad and limits the City from taking timely advantage a financing option. Part of the original City Charter language (meeting requirements of the Council) could be amended to provide greater flexibility for the Council to meet as needed.

It's the Council's desire to evaluate possible changes to the City Charter to include, but not limited to the following:

- Section 4.1 Meetings of the Council (To be accomplished before end of CY2018)
- Section 9.11 Funds for Police Officers and Firefighters (To be accomplished before end of CY2018)
- Section 9.12 Sales of Bonds and Warrants (To be accomplished before end of CY2018)

# CITY OF COOS BAY BUDGET MESSAGE FY 2018-2019

To the Honorable Mayor Joe Benetti, members of the City Council, citizen members of the Budget Committee, and the citizens of Coos Bay it is my honor and pleasure to submit the City's fiscal year (FY) 2018-2019 proposed budget.

The annual budget is the single most important policy document of the City. It sets standards and establishes an action, operational, and financial plan for the delivery of City services. It has been prepared to provide a comprehensive overview of all City funds and services, and to give residents a better understanding of the City's operating and fiscal programs. The City of Coos Bay annual budget has been prepared pursuant to Oregon Local Budget Law. It presents my recommendations as Budget Officer, and it incorporates the cooperative efforts of the City's management team.

**<u>Financial Practices:</u>** The budget has been prepared based on the following City practices:

- Revenues are estimated conservatively.
- Expenditures are based on actual experience and incremental increases and/or decreases where needed.
- Reserves should be maintained at adequate funding levels in accordance with generally accepted accounting principles and to
  provide sufficient cash carryover to meet the City's needs until tax revenues arrive in November.
- Capital equipment and vehicles should be maintained and/or replaced as funds allow, so they are in proper working order.
- While this City budget is a one-year document, a multi-year approach is used to consider the future implications of current fiscal conditions and decisions.

The FY 2018-2019 City of Coos Bay budget recommendations for all funds and accounts totals \$69,192,245 which includes \$13,509,817 in wastewater capital improvements. The Budget document is organized into 24 funds and are broadly organized into four categories: Operating Funds, Debt Service Funds, Capital Improvement Funds, and Reserve Funds.

• <u>Operating Funds</u> provide for ongoing services such as police and fire protection, building services, street maintenance, wastewater collection and treatment, library services, and governmental administration and risk management activities.

- <u>Debt Service Funds</u> pay for prior debt which was incurred to complete major community capital improvements.
- <u>Capital Improvement Funds</u> provide funding for annual improvements such as street repairs, park enhancements, and wastewater collection and treatment infrastructure improvements.
- Reserve Funds provide for a mix of physical improvements, vehicles, equipment, and technology replacements.

The majority of the budget funds, outside of the wastewater capital improvement cost, contain operational expenditures which are categorized personnel services or materials and services expenditures.

• <u>Personnel Services</u>: The City of Coos Bay provides our residents with a wide array of municipal services. Police and fire protection, beautiful parks, street repair and maintenance programs, storm water and wastewater utilities, and many other fine services which are provided by dedicated City employees. To provide these services to our residents, other City employees are required to supply internal functions in areas such as finance, legal, and human resources services.

Employee salaries and benefits are paid from a variety of revenue sources and some employee costs are paid from more than one source, which you will find are detailed in the budget document. Projected personnel costs include contracted salary adjustments for all three of the City's three bargaining units. The current Collective Bargaining Agreements (CBA) are with the International Association of Firefighter's (IAFF), Coos Bay Police Officer's Association (CBPOA), and the American Federation of State, County, and Municipal Employees (AFSCME). The proposed budget reflects a 1% cost of living adjustment (COLA) for IAFF; 2.5% for AFSCME; and 3% for CBPOA and non-represented (management) employees. Personnel expenses comprise 18% of the total City operating budget; of that percentage salaries are 62% and benefits 38% of personnel expenses. Benefits include insurances (medical, dental, vision, long term disability, workers compensation, unemployment etc.), Public Employee Retirement System contributions, and social security contributions (tax).

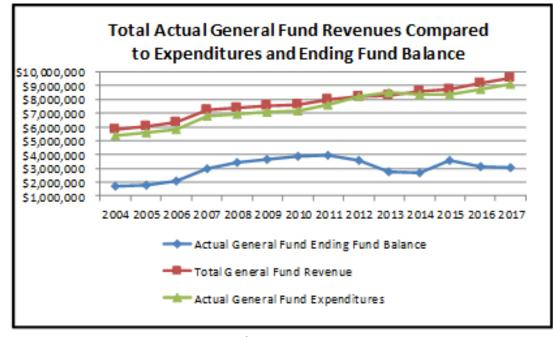
The proposed budget reflects increases in employee insurance costs (5.1% medical/vision and 1.66% dental) over the prior fiscal year budget and no increase in PERS rates (second year of biennium).

Materials & Services: Department heads submitted a budget this year that generally reflects a status quo budget from the previous year or small increases to account for inflation and/or the need to replace critical items. The City continues to contract and/or use public / private partnerships for the delivery of certain services. These include a contract with Operations Management International (CH2MHILL OMI) for maintenance and operation of our wastewater and storm water systems; the Coos Art Association for operation of the Coos Art Museum; the Chamber of Commerce for the operation of the Coos Bay Visitor Information Center (possible change); the Boys and Girls Club for youth recreation services; and the Mingus Pool Association for the operation of the Mingus Pool.

General Fund: The "Great Recession" was declared to be over in our Nation in 2010 and the proposed budget reflects the improving economy. The prior year property tax revenue did increase slightly, \$57,363 over the prior year, some fees were increased, and staff continues to review other areas for adjustment.

The adjacent chart illustrates General Fund expenditures were slightly less than revenue and resulted in an additional Carryover from the budget of \$27,478 to start the next fiscal year. The Carryover balance (also known as the ending fund balance) continues to be a challenge to maintain.

The *Carryover* is used to *carry* the General Fund over a four-month period of time where no substantial revenues are received. The



carryover is used to pay employees and to pay the General Fund bills from July 1<sup>st</sup> until mid-November when the City expects the first property tax disbursement from Coos County.

This budget includes an increase of 2% in property tax revenue over the prior year. Property tax revenue is not sufficient by itself to meet operational expenses let alone contribute to rebuilding the Carryover to the healthy level required to meet the first quarter budget operational needs. Staff has continued to monitor expenditures which include:

- Limiting all discretionary spending on materials and services.
- Restricting capital expenditures.

The actions taken to increase revenues included:

- Using grant and / or contracts where possible to fund existing positions
- Selling surplus equipment

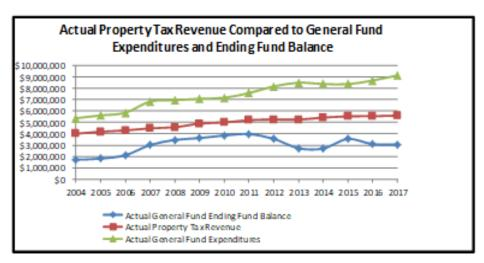
- Listing surplus property (lots) for sale
- Increasing existing fees
- Increasing fees on agreements

Through the collective efforts of the Council and staff, the General Fund is expected to begin the new fiscal year with a \$3,025,000 beginning fund balance (Carryover). With the increase in building activity it is evident the recession has ended and our area is experiencing an improved economy.

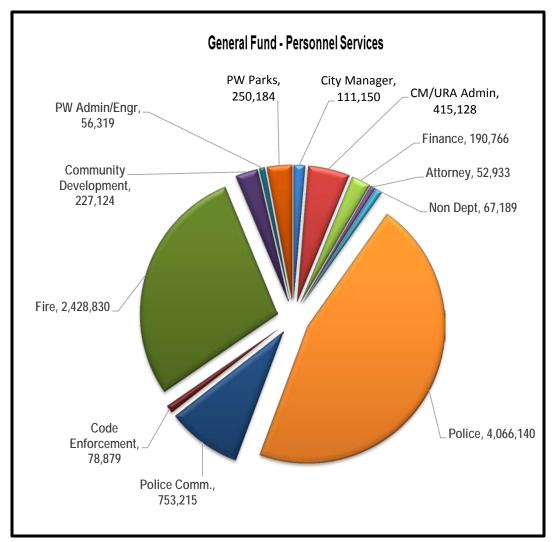
#### General Fund Revenue resources are estimated to be:

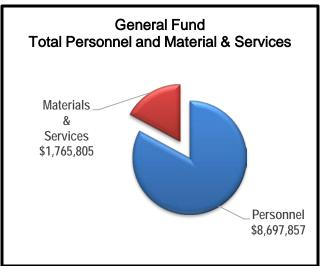
1.	Property taxes	\$5,788,027
2.	Franchise Fees	2,104,000
3.	Licenses & Permits	160,462
4.	Fines, Grants, & State Revenues	738,700
5.	Use of Money & Property	114,000
6.	Services & Repayments	864,125
7.	Other Revenue	21,000
8.	Du Jour Financing Repayment	1,425,000
9.	Transfers in	<u>61,633</u>
	Total (including carryover):	\$14,301,947

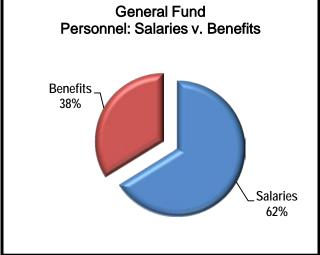
<u>Property Tax Revenue:</u> The primary source of General Fund revenue is property tax. Projected property tax revenue reflects an increase in the growth in property assessments. While expenses have continued to rise, the projected property tax revenue is expected to be approximately 2% more than actually received during the FYE 2018 budget year. The following chart illustrates the slow growth and relative flattening of property tax revenue since 2009, which is the primary cause for lagging General Fund revenues.



<u>General Fund Expenditures:</u> General Fund expenditures are separated into two broad categories: Personnel Services and Materials and Services. The charts illustrate both personnel and material and services expenditures from the General Fund:







<u>Gas Tax Fund – Streets</u>: Currently, funding for the Streets Division comes from the State gas tax, interest from the City's Jurisdictional Exchange funds, Oregon Department of Transportation, and funds received in the past from System Development Charges. Interest rates have increased which will start rebuilding resources for the Jurisdictional Exchange fund, the \$4.8 million held in reserve by the City as part of the "Jurisdictional Exchange" program. Urban Renewal funding is also available for certain street infrastructure projects. The City anticipates receiving \$1,135,000 in revenue sharing from the State tax placed on gasoline. This amount includes an estimated increase of \$125,000 as a result of the transportation package recently enacted by the State Legislature.

The Council created a Streets Task Force and charged them with evaluating the street infrastructure needs, current funding levels, and possible revenue alternatives. At the conclusions of their meetings, the Streets Task Force recommended: (1) updating the Pavement Condition Assessment Report (completed); (2) adopting an Asphalt Right-of-Way Restoration policy (completed); (3) consider adopting a Streetlight Installation and Maintenance policy (a project yet to be undertaken); (4) consider reinstating System Development Charges (listed as a Council goal for this calendar year); (5) consider seeking an amendment to the City Charter to allow for increased flexibility for bonding alternatives (May 2018 ballot measure for the voters consideration); and (6) creating a comprehensive marketing and education campaign (in progress). Pursuant to recommendations from the Streets Task Force and approval of the City Council, the PP&L franchise fee was increased 2% during FYE 16. This fiscal year will be the second full year in which the revenue will be collected and in which we anticipate receiving \$400,000 during FYE2019 to be used primarily on neighborhood and local street repairs and grant match for street repair projects.

Maintaining the City's street infrastructure is an ongoing concern. It is currently estimated in order to bring the City streets up to a "good" condition it would cost at least \$20,000,000, based upon a recently revised Pavement Condition Assessment report. While the proposed FYE2019 budget includes increased funding for maintenances of the City's street infrastructure, it's still insufficient to adequately address the backlog of deferred maintenance.

<u>Wastewater Fund</u>: The Wastewater Fund is able to cover basic operations; however, in order to meet the demands for improvements, the proposed budget includes rate increase of approximately 6.4%. The rate reflects a policy decision to manage debt as a way to stabilize rates based on the recommendation of the commissioned Sewer Rate – Cost of Service Study. The City's Wastewater Capital Improvement Plan (CIP) continues in the 20 year window for the state mandated improvements at a cost of approximately \$81.4 million (today's dollars) of which we are in year five of the 20 year CIP. The proposed budget includes \$13,509,817 in loan and grant proceeds comprised of DEQ and State IFA loans to undertake identified projects in the wastewater CIP, including construction of a new wastewater treatment plant in Empire scheduled to be completed and online during the fall of

2018. To ensure a cost-effective project, an engineer specializing in wastewater was hired temporarily as staff to provide quality review/quality control during construction. This type of service was included in the overall wastewater construction budget and ensures the facilities are constructed according to the design specifications at a high level of detail.

<u>Hotel/Motel Fund</u>: The Hotel/Motel Fund includes an increase in funds provided to the Coos Bay – North Bend Visitor Convention Bureau (VCB), 50% of the tax received to increase the support to increase tourism to our area. Through this process the VCB would manage the Visitor Information Center and related expenses.

<u>Jurisdictional Exchange Fund:</u> In 1999, the City accepted ownership of 23 miles of formerly owned state roadways within the City limits. In exchange, the City ultimately received \$4,800,000 to maintain those roads in perpetuity. Per the City Charter, only the interest from the \$4,800,000 can be used for road maintenance and/or debt service for road maintenance projects. In 2003, the City obtained a loan for the Newmark Avenue widening project which matured in 2014. Due to low interest rates, the General Fund was required to fund the last three debt service payments through an interfund transfer. This budget will make a double payment to fully repay the General Fund.

<u>Building Code Fund:</u> The budget for Building Codes includes expenses for the administration of completing structural and mechanical inspections as well as carrying out the plan review program within the City of Coos Bay. As a result of a 1997 City Charter amendment approved by the voters, this budget is mandated to operate as an enterprise fund with the revenue from the permits fully supporting the related expenses. Personnel expenses are cost allocated for several personnel and paid for by this program for complete cost accounting. In response to an increase demand for building permits (plan reviews, inspections, etc.) the City added one full-time Code Inspector and a half-time Code Inspector to meet the division's business demands. In an effort to support the added personnel costs this budget includes a 10% increase to the building code permit fees.

<u>Major Capital Fund:</u> This fund is used to purchase capital items such as police cars or to pay for capital projects. Revenue from biannual timber harvests are the primary revenue source for this fund. Traditionally, 40 to 50 acres are harvested every other year with this budget year including a timber sale.

Rainy Day Reserve Fund: This fund was created during the FY 2008-09 budget year. I am recommending the Budget Committee appropriate the 2.5% of the General Fund beginning balance of FYE 19. Currently, the fund has approximately \$689,728.

<u>Urban Renewal:</u> The proposed budget includes du jour financing (short term loan) to the Urban Renewal Agency for \$1,425,000.

In May 1998, the City Council selected "Option 1" as the method to be used in collecting urban renewal property taxes [ORS 457.435(2) (a)]. Accordingly, each year the Budget Committee and City Council must decide during the annual budget meetings whether "Option 1 Special Levy" should be certified for collection.

The Coos Bay Urban Renewal Agency Budget reflects the imposition of 28% of the Special Levy for the Downtown District. If selected, this option may be used to further Urban Renewal priorities such as streets infrastructure and other projects listed in the newly adopted plan.

<u>Recommendation</u>: The recommended budget as presented maintains current City services and represents an effective use of the City's resources. Staff looks forward to working with the Budget Committee to review the plan and to discuss alternative approaches to delivering key community services while maintaining the financial stability and continue to build to a brighter future for the City of Coos Bay.

Respectfully submitted,

man man

March 20, 2018

# City of Coos Bay 2018-2019 Budget Property Tax Levy Summary

	Actual 2015-16	Actual 2016-17	Budget Adopted 2017-18	Actual 2017-18	Budget Proposed 2018-19	Budget Adopted 2018-19
Coos County Assessor Table 4a Line 17 Assessed Value (Less UR Excess Value)	892,192,003	904,689,559	906,920,039	940,033,254	958,127,045	958,127,045
General Fund Tax Imposed Line 24 Within Statutory Limits	5,678,178	5,757,716	5,771,911	5,982,654	6,097,808	6,097,808
Actual and Estimated Tax Rate (/1000) ** Line 18 General Fund - Certified	6.3643	6.3643	6.3643	6.3643	6.3643	6.3643
Line 13 Assessed Value	998,156,195	1,003,412,860	1,010,402,053	1,049,448,987	1,064,500,180	1,064,500,180
Line 12 G.O. Bonds Tax Imposed - Certified	542,944	542,833	470,000	499,700	546,834	546,834
Actual and Estimated Tax Rate (/1000) ** Line 18 G.O. Bonds	0.5439	0.5410	0.4652	0.4762	0.5137	0.5137
TOTAL PROPERTY TAX IMPOSED	6,221,122	6,300,549	6,241,911	6,482,354	6,644,642	6,644,642
Total City Tax Rate Per Thousand (before reduction)	6.9082	6.9053	6.8295	6.8405	6.8780	6.8780

# City of Coos Bay 2018-2019 Budget General Fund Tax Levy Computations

	Actual 2015-16	Actual 2016-17	Budget Adopted 2017-18	Budget Proposed 2018-19	Budget Adopted 2018-19
Carryover	2,697,174	3,089,494	3,000,000	3,025,000	3,025,000
Current Property Taxes	5,256,337	5,358,690	5,194,721	5,488,027	5,488,027
Delinquent Taxes	294,649	249,659	300,000	300,000	300,000
Non Property Tax Revenues	3,604,559	3,946,218	3,881,566	4,002,287	4,002,287
Du Jour Repayment	452,277	1,474,050	1,901,023	1,425,000	1,425,000
CBNBWB Water Project Loan	404,000	3,200,000	0	0	0
Transfers	95,804	30,799	30,800	61,633	61,633
Total	12,804,800	17,348,911	14,308,111	14,301,947	14,301,947
December Tow December	Actual 2015-16	Actual 2016-17	Budget Adopted 2017-18	Budget Proposed 2018-19	Budget Adopted 2018-19
Property Tax Revenue Within Statutory Limits	5,678,178	5,757,716	5,771,911	6,097,808	6,097,808
Uncollectible (10%)	(567,818)	(575,772)	(577,191)	(609,781)	(609,781)
Taxes Necessary to Balance (Current Budget)	5,110,360	5,181,944	5,194,720	5,488,027	5,488,027
Taxes Current Actual more (less) than Budget	145,977	176,745	1	0	0

# City of Coos Bay 2018-2019 Budget General Obligation Bonds Tax Levy Computations

	Actual 2015-16	Actual 2016-17	Budget Adopted 2017-18	Budget Proposed 2018-19	Budget Adopted 2018-19
Beginning Fund Balance (July)	295,646	342,037	356,687	381,741	381,741
Property Tax Revenues	502,717	501,715	450,000	492,151	492,151
Non Property Tax Revenues	3,267	6,058	1,000	5,000	5,000
Delinquent Taxes	28,958	23,880	20,000	20,000	20,000
Transfers	0	0	0		0
Total Revenues	830,587	873,690	827,687	898,892	898,892
Total Bonded Debt Uncollectible Taxes Necessary to Balance Budget	488,550 54,517 543,067	491,950 50,883 542,833	493,000 48,833 541,833	492,151 54,683 546,834	492,151 54,683 546,834
Tax Levy (imposed) Less Uncollectible (10%) Taxes Necessary to Balance Budget (anticipated)	542,944 54,294 488,650	542,833 54,283 488,550	470,000 47,000 423,000	546,834 54,683 492,151	546,834 54,683 492,151
Total Revenues less Bonded Debt equals Carryover	342,037	381,740	334,687	406,741	406,741

# City of Coos Bay 2018-2019 Budget Transfers

Transiers		
GENERAL FUND	Transfers In	Transfers Out
to Technology Fund	0	40,000
to Revenue Bond Fund	0	62,400
to Rainy Day Fund	0	90,000
to State Gas Fund	0	400,000
from Jurisdictional Exchange Fund	61,633	0
to Major Capital Fund	0	73,000
STATE GAS TAX FUND		
from General Fund	400,000	0
to Technology Reserve Fund	0	10,000
to Street Improvement Fund	0	400,000
WASTEWATER FUND		
to Wastewater Improvement Fund	0	1,559,817
to Technology Reserve Fund	0	25,000
from Revenue Bond Fund	725,000	0
to Revenue Bond Fund	0_	1,484,817
BUILDING CODES FUND		
to Technology Fund	0	10,000
JURISDICTIONAL EXCHANGE FUND	0	04.000
to General Fund	0	61,633
REVENUE BOND FUND		725,000
to Wastewater Fund	62.400	125,000
from General Fund	1,484,817	
from Wastewater Fund STREET IMPROVEMENT FUND	1,404,017	
from State Gas Tax Fund	400,000	0
PARKS IMPROVEMENT FUND	400,000	
from Major Capital Fund	50,050	0
WASTEWATER IMPROVEMENT FUND	30,030	
from Wastewater Fund	1,559,817	0
MAJOR CAPITAL RESERVE FUND	1,000,017	
to Parks Improvement Fund	0	50,050
to Technology Reserve Fund	0	50,000
from General Fund	73,000	0
TECHNOLOGY RESERVE FUND	. 0,000	
from General Fund	40,000	0
from Major Capital Fund	50,000	0
from State Gas Fund	10,000	0
from Building Codes Fund	10,000	
to County-wide CAD Reserve Fund	0	4,200
COUNTY-WIDE CAD CORE RESERVE FUND		1,200
from Technology Reserve Fund	4,200	0
RAINY DAY FUND		
from General Fund	90,000	0
TOTAL TRANSFERS IN & OUT	5,045,917	5,045,917

# City of Coos Bay 2018-2019 Budget Summary of Resources

		Council	•		Committee	Council
Actual	Actual	Adopted		Proposed	Approved	Adopted
2015-16	2016-17	2017-18		2018-19	2018-19	2018-19
			OPERATING RESOURCES			
13,649,698	17,348,910	14,308,110	General Fund	14,301,947	14,301,947	14,301,947
1,574,478	1,718,758	1,466,754	State Gas Tax Fund	1,733,000	1,733,000	1,733,000
9,630,753	9,642,252	8,671,686	Wastewater Fund	9,598,108	9,598,108	9,598,108
844,395	906,955	739,664	Hotel/Motel Tax Fund	754,000	754,000	754,000
1,880,201	1,988,318	1,717,577	Library Fund	1,783,300	1,783,300	1,783,300
786,994	953,305	930,604	Library ESO Fund	974,198	974,198	974,198
405,235	502,810	396,108	Building Codes Fund	531,950	531,950	531,950
279,820	253,365	220,898	9-1-1 Tax Fund	226,093	226,093	226,093
29,051,574	33,314,672	28,451,401	TOTAL OPERATING RESOURCES	29,902,596	29,902,596	29,902,596
			DEBT SERVICE RESOURCES			
830,587	873,690	827,687	General Obligation Redemption Fund	898,892	898,892	898,892
4,872,666	5,572,510	6,187,108	Revenue Bond Fund	15,004,006	15,004,006	15,004,006
5,703,253	6,446,200	7,014,795	TOTAL DEBT SERVICE RESOURCES	15,902,898	15,902,898	15,902,898
			CAPITAL IMPROVEMENT RESOURCES			
146,306	147,907	145,651	Special Improvement Fund	148,000	148,000	148,000
1,131,646	654,830	3,215,432	Street Improvement Fund	1,519,658	1,519,658	1,519,658
163,426	278,481	1,348,613	Parks Improvement Fund	393,050	393,050	393,050
52,223	60,176	67,628	Bicycle/Pedestrian Path Construction Fund	130,850	130,850	130,850
14,749	14,912	14,970	Transportation SDC Fund	15,417	15,417	15,417
248,864	251,617	252,598	Wastewater SDC Fund	260,151	260,151	260,151
19,165	19,377	19,453	Stormwater SDC Fund	20,035	20,035	20,035
5,371,935	15,095,358	32,508,658	Wastewater Improvement Fund	13,509,817	13,509,817	13,509,817
7,148,314	16,522,658	37,573,003	TOTAL CAPITAL IMPROV. RESOURCES	15,996,978	15,996,978	15,996,978
			RESERVE FUNDS RESOURCES			
216,822	219,221	743,448	Fire Station Reserve Fund	251,000	251,000	251,000
1,030,497	1,361,862	1,506,897	Major Capital Reserve Fund	975,000	975,000	975,000
4,882,113	4,904,704	4,886,513	Jurisdictional Exchange Reserve Fund	5,041,941	5,041,941	5,041,941
156,533	234,434	192,611	Technology Reserve Fund	221,500	221,500	221,500
51,515	55,683	48,283	County-wide CAD Core Reserve Fund	44,376	44,376	44,376
582,360	666,511	689,728	Rainy Day Reserve Fund	855,956	855,956	855,956
6,919,840	7,442,415	8,067,480	TOTAL RESERVE FUND RESOURCES	7,389,773	7,389,773	7,389,773
48,822,981	63,725,945	81,106,679	GRAND TOTAL ALL FUNDS RESOURCES	69,192,245	69,192,245	69,192,245

# City of Coos Bay 2018-2019 Budget Summary of Expenditures

		Council			Committee	Council
Actual	Actual	Adopted		Proposed	Approved	Adopted
2015-16	2016-17	2017-18		2018-19	2018-19	2018-19
			OPERATING EXPENDITURES			
13,649,698	17,348,910	14,308,110	General Fund	14,301,947	14,301,947	14,301,947
1,574,478	1,718,758	1,466,754	State Gas Tax Fund	1,733,000	1,733,000	1,733,000
9,630,753	9,642,252	8,671,686	Wastewater Fund	9,598,108	9,598,108	9,598,108
844,395	906,955	739,664	Hotel/Motel Tax Fund	754,000	754,000	754,000
1,880,201	1,988,318	1,717,577	Library Fund	1,783,300	1,783,300	1,783,300
786,994	953,305	930,604	Library ESO Fund	974,198	974,198	974,198
405,235	502,810	396,108	Building Codes Fund	531,950	531,950	531,950
279,820	253,365	220,898	9-1-1 Tax Fund	226,093	226,093	226,093
29,051,574	33,314,672	28,451,401	TOTAL OPERATING EXPENDITURES	29,902,596	29,902,596	29,902,596
			DEBT SERVICE EXPENDITURES			
830,587	873,690	827,687	General Obligation Redemption Fund	898,892	898,892	898,892
4,872,666	5,572,510	6,187,108	Revenue Bond Fund	15,004,006	15,004,006	15,004,006
5,703,253	6,446,200	7,014,795	TOTAL DEBT SERVICE EXPENDITURES	15,902,898	15,902,898	15,902,898
			CAPITAL IMPROVEMENT EXPENDITURES			
146,306	147,907	145,651	Special Improvement Fund	148,000	148,000	148,000
1,131,646	654,830	3,215,432	Street Improvement Fund	1,519,658	1,519,658	1,519,658
163,426	278,481	1,348,613	Parks Improvement Fund	393,050	393,050	393,050
52,223	60,176	67,628	Bicycle/Pedestrian Path Construction Fund	130,850	130,850	130,850
14,749	14,912	14,970	Transportation SDC Fund	15,417	15,417	15,417
248,864	251,617	252,598	Wastewater SDC Fund	260,151	260,151	260,151
19,165	19,377	19,453	Stormwater SDC Fund	20,035	20,035	20,035
5,371,935	15,095,358	32,508,658	Wastewater Improvement Fund	13,509,817	13,509,817	13,509,817
7,148,314	16,522,658	37,573,003	TOTAL CAPITAL IMPROV. EXPENDITURES	15,996,978	15,996,978	15,996,978
			RESERVE FUNDS EXPENDITURES			
216,822	219,221	743,448	Fire Station Reserve Fund	251,000	251,000	251,000
1,030,497	1,361,862	1,506,897	Major Capital Reserve Fund	975,000	975,000	975,000
4,882,113	4,904,704	4,886,513	Jurisdictional Exchange Reserve Fund	5,041,941	5,041,941	5,041,941
156,533	234,434	192,611	Technology Reserve Fund	221,500	221,500	221,500
51,515	55,683	48,283	County-wide CAD Core Reserve Fund	44,376	44,376	44,376
582,360	666,511	689,728	Rainy Day Reserve Fund	855,956	855,956	855,956
6,919,840	7,442,415	8,067,480	TOTAL RESERVE FUND EXPENDITURES	7,389,773	7,389,773	7,389,773
48,822,981	63,725,945	81,106,679	GRAND TOTAL ALL FUNDS EXPENDITURES	69,192,245	69,192,245	69,192,245

# City of Coos Bay 2018-2019 Budget Summary of General Fund Resources

Actual 2015-16	Actual 2016-17	Council Adopted 2017-18	· · · · · · · · · · · · · · · · · · ·	Budget Proposed 2018-19	Committee Approved 2018-19	Council Adopted 2018-19
2,697,174	3,089,494	3,000,000	Carryover	3,025,000	3,025,000	3,025,000
5,550,986	5,608,349	5,494,721	Property Taxes (Includes Delinquent)	5,788,027	5,788,027	5,788,027
1,951,590	2,106,304	1,996,484	Franchise Taxes	2,104,000	2,104,000	2,104,000
132,384	141,931	155,397	Licenses & Permits	160,462	160,462	160,462
627,272	619,449	741,250	Fines, Grants & State Revenues	738,700	738,700	738,700
116,477	121,766	112,000	Use of Money & Property	114,000	114,000	114,000
719,967	907,551	827,850	Services and Repayments	864,125	864,125	864,125
56,870	49,217	48,585	Other Revenue	21,000	21,000	21,000
452,277	1,474,050	1,901,023	Du Jour Financing Repayment	1,425,000	1,425,000	1,425,000
404,000	3,200,000	0	CBNBWB Water Project Loan	0	0	0
95,804	30,799	30,800	Transfers In	61,633	61,633	61,633
12,804,798	17,348,911	14,308,111	TOTAL GENERAL FUND RESOURCES	14,301,947	14,301,947	14,301,947

# City of Coos Bay 2018-2019 Budget General Fund Resources Fund 01-000

				Contract and Recognition Falls of Con			_
		Council	_		_	Committee	Council
Actual	Actual	Adopted	Acct.		Proposed	Approved	Adopted
2015-16	2016-17	2017-18	No.	CARRYOVER	2018-19	2018-19	2018-19
3,542,072	3,089,494	3,000,000	01-000-300-0100	Carryover - Unassigned	3,025,000	3,025,000	3,025,000
3,542,072	3,089,494	3,000,000		Total Carryover	3,025,000	3,025,000	3,025,000
				PROPERTY TAXES			
5,256,337	5,358,690	5,194,721	01-000-310-0100	Current Property Taxes	5,488,027	5,488,027	5,488,027
294,649	249,659	300,000	01-000-310-0200	Delinquent Property Taxes	300,000	300,000	300,000
5,550,986	5,608,349	5,494,721		Total Property Taxes	5,788,027	5,788,027	5,788,027
				FRANCHISE FEES			
1,435,197	1,573,976	1,485,484	01-000-320-0100	Electricity	1,573,000	1,573,000	1,573,000
168,514	169,070	167,000	01-000-320-0200	Cable TV	169,000	169,000	169,000
157,287	169,292	158,000	01-000-320-0300	Solid Waste	170,000	170,000	170,000
133,828	122,968	130,000	01-000-320-0400	Telephone	122,000	122,000	122,000
56,764	70,998	56,000	01-000-320-0500	Natural Gas	70,000	70,000	70,000
1,951,590	2,106,304	1,996,484		Total Franchise Taxes	2,104,000	2,104,000	2,104,000
				LICENSES AND PERMITS			
93,212	93,059	98,000	01-000-330-0100	Business Licenses	93,002	93,002	93,002
1,145	1,444	0	01-000-330-0101	Business Licenses Late Fees	0	0	0
1,725	2,103	1,800	01-000-330-0200	Liquor License Applications	1,800	1,800	1,800
2,020	2,340	1,900	01-000-330-0300	Card Table Licenses, Permits & Fees	2,000	2,000	2,000
(78)	0	75	01-000-330-0400	Parking Service Permits	0	0	0
4,350	0	20,000	01-000-330-0650	Contracted Plan Check Fees	15,000	15,000	15,000
22,555	35,583	27,000	01-000-330-1300	Planning Fees	40,000	40,000	40,000
6,815	6,743	6,000	01-000-330-1500	Other Permits	8,000	8,000	8,000
641	660	622	01-000-330-2500	Seafood Market	660	660	660
132,384	141,931	155,397		Total Licenses and Permits	160,462	160,462	160,462
				FINES, GRANTS & STATE REVENUES			
65,403	66,699	65,000	01-000-340-0100	Court Fines	65,000	65,000	65,000
1,482	3,405	1,100	01-000-340-0200	Parking Fines	1,300	1,300	1,300
0	0	37,000	01-000-340-0300	State Grants	30,000	30,000	30,000
14,100	14,500	14,500	01-000-340-0301	State Marine Board Grant	14,500	14,500	14,500
4,622	616	20,000	01-000-340-0303	FEMA Grant	20,000	20,000	20,000
2,324	0	0	01-000-340-0317	Federal Grant	0	0	0
21,056	11,242	16,000	01-000-340-0320	Private Grants/Donations	16,000	16,000	16,000
0	5,950	20,000	01-000-340-0322	Fire Federal Grants	20,000	20,000	20,000
12,755	14,852	21,950	01-000-340-0323	Police Enforcement Grants	22,000	22,000	22,000

# General Fund Resources (Continued)

		Council		Concrair and resources (Continued)		Committee	Council
Actual	Actual	Adopted	Acct.		Proposed	Approved	Adopted
2015-16	2016-17	2017-18	No.		2018-19	2018-19	2018-19
87,160	51,078	2017-16	01-000-340-0324	 Police Federal Grants	2010-19	0	2010-19
2,155	1,284	500	01-000-340-0325	Bulletproof Vest Grant	500	500	500
21,624	21,015	20,000	01-000-340-0323	Cigarette Tax	21,000	21,000	21,000
		236,000	01-000-340-0400	Liquor Tax			
235,800 1,200	253,843 1,200	1,200	01-000-340-0500		258,000 1,200	258,000 1,200	258,000 1,200
			01-000-340-0600	9-1-1 Intergovernmental Agency			
145,457	157,451	151,000		State Revenue Sharing	157,000	157,000	157,000
0	1,580	50,000	01-000-340-0750	State Miscellaneous Revenue (MJ)	50,000	50,000	50,000
0	0	75,000	01-000-340-0751	SCINT State Revenue (MJ)	50,000	50,000	50,000
3,000	3,000	3,000	01-000-340-0800	CB NB Visitors & Conventions Bureau	3,000	3,000	3,000
7,140	8,020	7,000	01-000-340-0900	DUII Impact Panel Class Fees	7,200	7,200	7,200
1,996	3,713	2,000	01-000-340-1000	Range User Fees	2,000	2,000	2,000
627,272	619,449	741,250		Total Fines, Grants & State Revenue	738,700	738,700	738,700
				LICE OF MONEY AND DOODEDTY			
04.074	00.444	00.000	04 000 050 0400	USE OF MONEY AND PROPERTY	40.000	40.000	40.000
24,074	36,441	30,000	01-000-350-0100	Interest	40,000	40,000	40,000
47,916	39,226	45,000	01-000-350-0700	Moorage Fees	37,000	37,000	37,000
1,264	1,743	0	01-000-350-3000	Moorage Fees Late Fees	0	0	0
43,223	44,355	37,000	01-000-350-1200	Property Rental	37,000	37,000	37,000
116,477	121,766	112,000		Total Use of Money and Property	114,000	114,000	114,000
				SERVICES AND REPAYMENTS			
4,288	3,975	2,000	01-000-360-0100	Copies	3,000	3,000	3,000
15,075	18,315	17,000	01-000-360-0200	Lien Search Fees	18,000	18,000	18,000
94,145	197,605	136,140	01-000-360-0300	Police Services	134,390	134,390	134,390
455	735	100	01-000-360-0500	Alarm Permits & Fees	300	300	300
14,232	14,776	14,920	01-000-360-0525	Jordon Cove Energy Project	15,650	15,650	15,650
20,112	19,630	19,854	01-000-360-0550	Oregon Resources	20,271	20,271	20,271
44,290	53,042	51,907	01-000-360-0600	Fire Protection Bunker Hill	54,837	54,837	54,837
43,708	52,345	53,087	01-000-360-0700	Fire Protection Timber Park	56,097	56,097	56,097
83,967	100,559	105,418	01-000-360-0900	Fire Protection Libby Rural	110,847	110,847	110,847
0	650	0	01-000-360-1000	Fire Services - Reimbursements	0	0	0
3,637	660	1,500	01-000-360-1100	Police Services - Reimbursements	500	500	500
527	1,713	850	01-000-360-1300	Public Records Requests	500	500	500
395,530	424,182	425,074	01-000-360-2000	Urban Renewal Agency Management	449,733	449,733	449,733
393,330	15,733	425,074	01-000-370-0100	Bancroft Principal Payments	449,733	449,733	449,733
0	3,632	0	01-000-370-0100	Loan Repayment District 99 - Misc	0	0	0
0	3,632	0	01-000-370-0700	Housing Principal Payments	0	0	0
719,967	907,551	827,850	01-000-370-0300	Total Services and Repayments	864,125	864,125	864,125
119,901	907,331	021,000		rotal Services and Repayments	004,120	004,120	004,120

# General Fund Resources (Continued)

		Council		Constant and Resources (Commisses)		Committee	Council
Actual	Actual	Adopted	Acct.		Proposed	Approved	Adopted
2015-16	2016-17	2017-18	No.		2018-19	2018-19	2018-19
				OTHER REVENUE			
45,540	31,886	10,000	01-000-380-0100	Miscellaneous Revenue	10,000	10,000	10,000
0	0	0	01-000-380-0101	Misc Revenue Online Service Fees	800	800	800
5	(10)	0	01-000-380-0200	Cash Short/Over	0	0	0
11,177	17,121	6,000	01-000-380-0300	State Emergency Response	10,000	10,000	10,000
148	220	200	01-000-380-0400	Witness Fees	200	200	200
0	0	32,385	01-000-380-0500	Property Sales	0	0	0
0	0	0	01-000-380-0900	Special Donations	0	0	0
56,870	49,217	48,585		Total Other Revenue	21,000	21,000	21,000
				TRANSFERS IN			
0	0	0	01-000-390-0300	From Rainy Day Fund	0	0	0
30,800	30,799	-	01-000-390-0300	From Jurisdictional Exchange Loan	61,633	61,633	61,633
30,800	30,799	30,800	01-000-390-1600	From Major Capital Fund	01,033	01,033	01,033
31,021	0	0	01-000-390-1700	Loan Proceeds	0	0	0
33,984	0	0	01-000-390-1500	Fire Proceeds	0	0	0
95,804	30,799	30,800	01-000-390-1300	Total Transfers In	61,633	61,633	61,633
33,004	00,700	50,000		Total Transiers III	01,000	01,000	01,000
				OTHER FINANCING SOURCES			
452,277	1,474,050	1,901,023	01-000-390-0600	URA Du Jour Financing (repayment)	1,425,000	1,425,000	1,425,000
404,000	3,200,000	0	01-000-390-0700	CBNBWB Water Project Loan	0	0	0
856,277	4,674,050	1,901,023		Total Other Financing Sources	1,425,000	1,425,000	1,425,000
13,649,698	17,348,910	14,308,110		TOTAL GENERAL FUND RESOURCES	14,301,947	14,301,947	14,301,947

# City of Coos Bay 2018-2019 Budget General Fund Expenditures by Department & Division

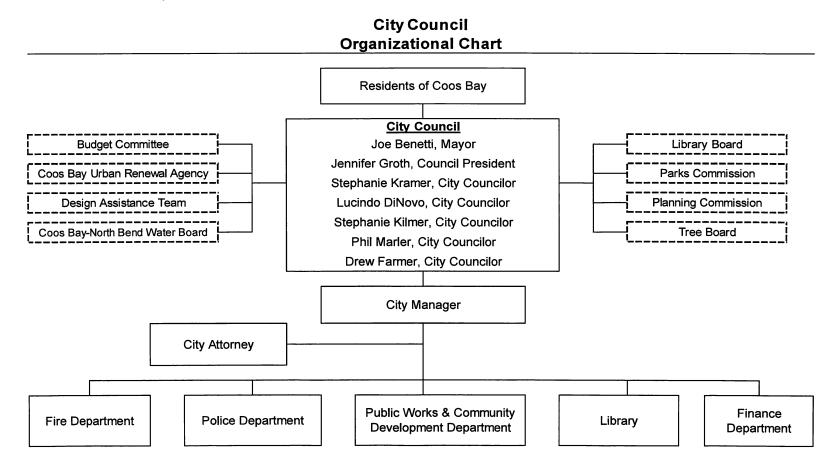
		Council				Committee	Council
Actual	Actual	Adopted			Proposed	Approved	Adopted
2015-16	2016-17	2017-18	Department		2018-19	2018-19	2018-19
				General Government			
69,322	92,758	80,700	100	City Council	100,200	100,200	100,200
504,175	535,314	548,618	120/121	City Manager/URA Administration	576,883	576,883	576,883
201,417	203,905	232,064	130	Finance	239,366	239,366	239,366
57,380	56,044	67,669	140	City Attorney	69,133	69,133	69,133
117,140	140,732	143,000	170	City Hall	154,500	154,500	154,500
25,000	22,879	25,000	180	Community Contributions	28,000	28,000	31,000
327,576	240,380	342,059	190	Non-Departmental	318,589	318,589	318,589
4,032,516	5,007,470	4,176,903	195	Other Financing Uses & Expenditures	3,835,285	3,835,285	3,832,285
5,334,525	6,299,482	5,616,013		Total General Government	5,321,956	5,321,956	5,321,956
				Public Safety			
3,713,648	3,701,927	4,181,838	240	Police Operations & Administration	4,447,490	4,447,490	4,447,490
790,307	772,628	828,057	242	Police Communication	778,965	778,965	778,965
43,868	38,105	52,451	243	Codes Enforcement	98,129	98,129	98,129
4,547,823	4,512,660	5,062,346		Subtotal Police	5,324,584	5,324,584	5,324,584
2,490,498	2,477,896	2,675,628	261	Fire Department	2,727,430	2,727,430	2,727,430
7,038,321	6,990,556	7,737,974		Total Public Safety	8,052,014	8,052,014	8,052,014
				Public Works & Community Development			
317,479	314,449	287,401	301	Planning	261,874	261,874	261,874
0	. 0	0	302	Coastal Implementation Grant	0	0	. 0
88,514	93,303	76,735	305	Engineering	77,569	77,569	77,569
466,860	453,967	589,987	306	Parks	588,534	588,534	588,534
404,000	3,197,153	0	313	Coos Bay North Bend Water Board Loan	0	0	0
1,276,853	4,058,872	954,123		Total Public Works & Community Dev.	927,977	927,977	927,977
13,649,698	17,348,910	14,308,110		TOTAL GENERAL FUND	14,301,947	14,301,947	14,301,947
10,010,000	77,010,010	1 1,000,110			1 1,00 1,0 11	. 1,001,017	1 1,00 1,0 17

#### **CITY COUNCIL**

## **Program Description**

The City Council is responsible for enacting city laws and formulating policy as required by the city charter. The Mayor and a six-member City Council form the governing body of the City.

The Mayor presides over the City Council and is elected for a two-year term; each City Councilor is elected for alternating four-year terms. The Mayor and City Councilors also serve as Council representatives on city boards, committees and commissions as well as other organizations in the community.



## City of Coos Bay 2018-2019 Budget Expenditures General Fund 01 City Council Department 100

Counc	il			Committee	Council
Actual Actual Adopte	ed Acct.		Proposed	Approved	Adopted
2015-16 2016-17 2017-1	8 No.		2018-19	2018-19	2018-19
		""MATERIALS AND SERVICES			
10,894 14,492 8	3,000 01-100-520-2001	Meetings, Travel & Memberships	15,000	15,000	15,000
11,502 12,078 14	,000 01-100-520-2002	2 Dues - LOC, OCZMA, OR Mayors, LGPI, etc.	14,000	14,000	14,000
3,718 10,010 5	5,000 01-100-520-2105	5 Advertising	7,000	7,000	7,000
0 0 5	5,000 01-100-520-2108	3 Contractual	14,500	14,500	14,500
3,504 1,558 5	5,000 01-100-520-2109	Labor Negotiations	5,000	5,000	5,000
26,930 39,575 16	5,000 01-100-520-2113	B Audit Fees	17,000	17,000	17,000
747 541 1	,500 01-100-520-2122	2 Duplicating	1,500	1,500	1,500
1,055 2,678 2	2,000 01-100-520-2205	Office Supplies	2,000	2,000	2,000
92 18	300 01-100-520-2206	5 Postage	300	300	300
556 900 5	5,000 01-100-520-2421	Employee/Volunteer Recognition	5,000	5,000	5,000
10,325 10,910 15	5,500 01-100-520-2422	2 Economic Development	15,500	15,500	15,500
0 0 3	3,400 01-100-520-2423	B Government Channel	3,400	3,400	3,400
69,322 92,758 80	7,700	Total Materials and Services	100,200	100,200	100,200
69,322 92,758 80	),700	TOTAL CITY COUNCIL	100,200	100,200	100,200

#### **CITY MANAGER'S OFFICE**

#### **Department Description**


The City Manager's Office provides oversight and direction to ensure that all departments are responding to City Council goals, applying policy consistently, and identifying key issues that need Council direction. The department is also responsible for personnel administration, managing the annual budget, oversee the City's collective bargaining agreements, franchises, personnel policies, and provides staff support for the City Council.

#### **Budgeted Departmental Personnel Expenses**

The City Manager and the Executive Assistant provides administrative related services to both general fund and non-general funded City programs and departments. Personnel related expenses listed within this departmental budget reflect 27% of the City Manager's and 49% of the Executive Assistant's salary and associated benefit / employment costs.

The allocation of personnel salaries charged to more than one department or fund can be found in the Appendix A & B at the end of this budget.

Approximate FTE by allocation: 0.76 employees.



City of Coos Bay 2018-2019 Budget Expenditures General Fund 01 City Manager Department 120

		Council		, , ,		Committee	Council
Actual	Actual	Adopted	Acct.		Proposed	Approved	Adopted
2015-16	2016-17	2017-18	No.		2018-19	2018-19	2018-19
				PERSONNEL SERVICES	***************************************		•••••
70,574	73,699	73,026	01-120-510-1001	Salaries and Car Allowance	75,030	75,030	75,030
16,378	16,989	18,486	01-120-510-1003	P.E.R.S.	19,026	19,026	19,026
4,794	4,862	5,252	01-120-510-1004	Social Security	5,405	5,405	5,405
10,338	10,943	11,032	01-120-510-1005	Employee Insurance	11,242	11,242	11,242
0	0	190	01-120-510-1006	Unemployment	190	190	190
171	178	258	01-120-510-1007	Workers' Compensation	257_	257	257
102,254	106,671	108,244		Total Personnel Services	111,150	111,150	111,150
				MATERIALS AND SERVICES			
11,636	8,685	7,500	01-120-520-2001	Meetings, Travel & Memberships	7,500	7,500	7,500
0	0	4,500	01-120-520-2005	Training	4,500	4,500	4,500
0	0	0	01-120-520-2108	Contractual	0	0	0
841	681	1,400	01-120-520-2122	Duplicating	1,400	1,400	1,400
2,563	2,577	1,750	01-120-520-2205	Office Supplies	2,500	2,500	2,500
26	24	150	01-120-520-2206	Postage	100_	100	100
15,065	11,967	15,300		Total Materials and Services	16,000	16,000	16,000
117,319	118,638	123,544		TOTAL CITY MANAGER	127,150	127,150	127,150

#### URBAN RENEWAL ADMINISTRATION DEPARTMENT

#### **Program Description**

The City of Coos Bay has two separate urban renewal districts. The Downtown Plan was adopted in 1988 and includes the downtown core area and the industrial/commercial/recreational areas located along the bay. The Empire Plan was adopted in 1995 and includes the business district located on Newmark Avenue and the waterfront area along the bay. The purpose of the urban renewal plans is to enhance the livability, health, and welfare of the community which in turn strengthens the economy and future of the City.

Oregon Revised Statutes (ORS) Chapter 457 establishes and governs urban renewal districts. Administrative costs associated with implementation of urban renewal projects are an allowable expenditure of urban renewal funds. An intergovernmental agreement between the City and the Urban Renewal Agency was implemented in 1992 for the purpose of transferring funds to the City to pay administrative costs.

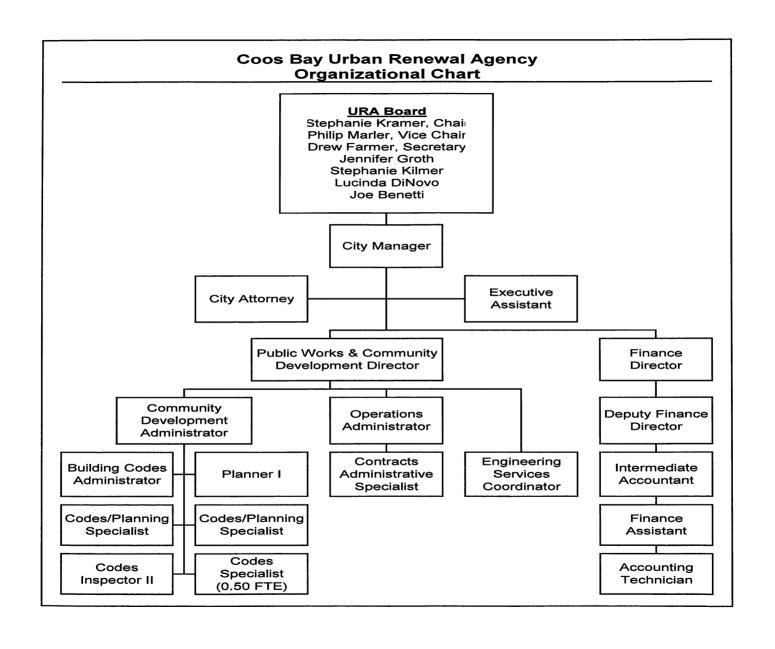
#### **Administrative Services Provided**

- ♦ Professional contracts such as engineering, design, audit, and consulting services
- ♦ Promotion of business retention and recruitment plan
- ♦ Management of the façade improvement and business grant programs
- ♦ Management of improvement projects
- ◆ Provide staff to work for the Urban Renewal Agency

#### **Budgeted Departmental Personnel Expenses**

Personnel related expenses listed within this budget reflects: 21% City Manager, 5% Codes Specialist, 10% Executive Assistant, 10% Finance Director, 10% Deputy Finance Director, 5% Finance Assistant, 5% Accounting Tech, 6% Intermediate Accountant, 10% City Attorney, 25% Public Works & Community Development Director, 50% Community Development Administrator, 35% Planner I, 15% PW Contracts Administrative Specialist, 5% Engineering Services Coordinator, 58% PW Operations Administrator, 10% Building Codes Administrator, 10% Codes Inspector II, and 2.5% of two (2) Codes/Planning Specialist salary and associated benefit / employment costs.

The allocation of personnel salaries charged to more than one department or fund can be found in the Appendix A & B at the end of this budget. Approximate FTE allocation: 3.0 Employees.



#### City of Coos Bay 2018-2019 Budget Expenditures General Fund 01 City Manager Department Urban Renewal Administration Department 121

		Council		·		Committee	Council
Actual	Actual	Adopted	Acct.		Proposed	Approved	Adopted
2015-16	2016-17	2017-18	No.	"	2018-19	2018-19	2018-19
				PERSONNEL SERVICES			
252,964	273,967	255,162	01-121-510-1001	Salaries	274,378	274,378	274,378
0	0	866			929	929	929
46,344	47,782	52,713	01-121-510-1003		57,916	57,916	57,916
18,726	20,198	19,629	01-121-510-1004	· · · · · · · · · · · · · · · · ·	21,533	21,533	21,533
39,917	39,588	44,787	01-121-510-1005	Employee Insurance	49,244	49,244	49,244
0	3,540	10,441	01-121-510-1006	Unemployment	3,949	3,949	3,949
4,748	4,545	6,921	01-121-510-1007	Workers' Compensation	7,179	7,179	7,179
362,700	389,621	390,519		Total Personnel Services	415,128	415,128	415,128
				MATERIALS AND SERVICES			
4,020	5,742	6,250	01-121-520-2001	Meetings, Travel & Memberships	6,250	6,250	6,250
0	537	200	01-121-520-2003	Publications	200	200	200
53	11	30	01-121-520-2102	Telephone	30	30	30
0	1,106	0	01-121-520-2108	Contractual	500	500	500
4,900	5,317	8,000	01-121-520-2113	Audit	8,000	8,000	8,000
13,374	13,569	17,000	01-121-520-2120	Insurance	17,000	17,000	17,000
787	399	1,200	01-121-520-2122	Duplicating	750	750	750
0	0	300	01-121-520-2123	Printing	300	300	300
735	369	700	01-121-520-2205	Office Supplies	700	700	700
21	0	175	01-121-520-2206	Postage	175	175	175
5	5	200	01-121-520-2209	Document Recording	200	200	200
260	0	500	01-121-520-2216	Small Equipment	500	500	500
24,156	27,055	34,555		Total Materials and Services	34,605	34,605	34,605
386,855	416,676	425,074		TOTAL URBAN RENEWAL ADMIN	449,733	449,733	449,733
504,175	535,314	548,618		TOTAL ALL URA & CITY MANAGER	576,883	576,883	576,883

#### FINANCE DEPARTMENT

#### **Program Description**

Services provided are financial, recorder, risk management, and personnel support services for the entire City. Activities are guided by State and Federal statutes, generally accepted accounting principles, ordinances, and policies.

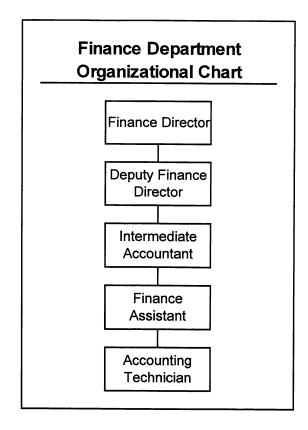
Financial services include budgeting, general ledger accounting, cash receipting, payroll, accounts payable, improvement districts, fixed asset management, and property/liability insurance. Recorder services include Council and budget minutes, public hearing notices, elections, ballots, and liens. Personnel support services include payroll and benefits, health insurance, workers' compensation, compliance with labor contracts, and ongoing labor relations support.

Support is provided to all of the City departments to report revenues, expenditures, and grant management. Staff work closely with Public Works and Community Development to track capital projects, improvement districts, engineering and architectural contracts, management plans, Requests for Proposals and Qualifications, and special projects.

#### **Budgeted Departmental Personnel Expenses**

Staff provides payroll, accounts payable, accounts receivable and additional accounting services to both general funded and non-general funded City programs and departments. Personnel related expenses listed within this departmental budget reflect: 27% Executive Assistant, 20% Finance Director, 24% Deputy Finance Director, 30% Finance Assistant, 30% Accounting Tech, and 15% Intermediate

Accountant's salary and associated benefit / employment costs. This budget anticipates attrition of several employees and succession planning for the transition. The allocation of personnel salaries charged to more than one department or fund can be found in the Appendix A & B at the end of this budget. Approximate FTE by allocation: 1.64 employees.



### City of Coos Bay 2018-2019 Budget Expenditures General Fund 01 Finance Department 130

Actual	Actual	Council Adopted	Acct.	·	Proposed	Committee	Council
	2016-17	2017-18	No.		2018-19	Approved 2018-19	Adopted 2018-19
2010 10	2010 17	2017 10		PERSONNEL SERVICES	2010 10	2010 13	2010 10
104,248	101,457	107,852	01-130-510-1001	Salaries	107,729	107,729	107,729
0	0	987			978	978	978
19,966	19,231	27,368			29,835	29,835	29,835
7,770	7,522	8,326	01-130-510-1004	Social Security	9,046	9,046	9,046
24,492	23,844	34,356	01-130-510-1005	Employee Insurance	34,135	34,135	34,135
0	0	7,748	01-130-510-1006	Unemployment	8,600	8,600	8,600
262	240	427	01-130-510-1007	Workers' Compensation	443	443	443
156,738	152,294	187,064		Total Personnel Services	190,766	190,766	190,766
				MATERIAL C AND CERVICES			
2.004	4.074	2 000	04 400 500 0004	MATERIALS AND SERVICES	2 000	2.000	2.000
3,994	4,874	3,000	01-130-520-2001	Meetings, Travel & Memberships	3,000	3,000	3,000
5,636	7,083	5,500	01-130-520-2005	Training	5,500	5,500	5,500
27,397	29,618	27,000		Contractual	30,000	30,000	30,000
247	250	1,000		Duplicating	1,000	1,000	1,000
704	1,754	2,200		Printing	2,200	2,200	2,200
2,313	3,635	1,500	01-130-520-2205	Office Supplies	2,000	2,000	2,000
2,559	2,762	2,700	01-130-520-2206	Postage	2,800	2,800	2,800
85	73	500	01-130-520-2209	Document Recording	500	500	500
1,745	1,562	1,600	01-130-520-2224	Data Processing Supplies	1,600	1,600	1,600
44,679	51,611	45,000		Total Materials and Services	48,600	48,600	48,600
201,417	203,905	232,064		TOTAL FINANCE DEPARTMENT	239,366	239,366	239,366

#### **CITY ATTORNEY**

#### **Program Description**

The City Attorney is the legal advisor, attorney and counsel to the City Council, City Manager, city staff, boards and commissions in matters relating to their official duties, and represents the City in legal proceedings in which it may have an interest. The City Attorney attends the City Council meetings and as requested, attends advisory committee and commission meetings; provides specialized counsel in specific areas such as planning, zoning, and personnel; attends litigation and legal proceedings to which the city is a party; and provides legal counsel for labor negotiations with the City's three labor unions.

The City Attorney maintains office hours at city hall on Tuesday afternoons. The City attorney's hours are budgeted for 17.5 hours per week. The City Attorney has a key role in labor relations issues. The special counsel line exists to be used if needed to pay for extra hours worked on special, unforeseen matters requiring the attorney's services that fall outside the 17.5 hours per week work, or special counsel such as bond counsel.

#### **Budgeted Departmental Personnel Expenses**

Personnel related expenses listed within this departmental budget reflect 34% of the City Attorney's salary and associated benefit / employment costs. The allocation of personnel salaries charged to more than one department or fund can be found in the Appendix A & B at the end of this budget.

Approximate FTE by allocation: 0.34 Employee

# City Attorney's Office Organizational Chart City Council Joe Benetti, Mayor Jennifer Groth, Council President Stephanie Kramer, City Councilor Lucindo DiNovo, City Councilor Stephanie Kilmer, City Councilor Phil Marler, City Councilor Drew Farmer, City Councilor City Manager

City Attorney

# City of Coos Bay 2018-2019 Budget Expenditures General Fund 01 City Attorney Department 140

			Council				Committee	Council
Α	ctual	Actual	Adopted	Acct.		Proposed	Approved	Adopted
20	15-16	2016-17	2017-18	No.		2018-19	2018-19	2018-19
•••••					"PERSONNEL SERVICES	·····		
	31,578	35,741	32,180	01-140-510-1001	Salaries	33,145	33,145	33,145
	7,340	8,316	8,666	01-140-510-1003	P.E.R.S.	8,926	8,926	8,926
	2,314	2,593	2,462	01-140-510-1004	Social Security	2,536	2,536	2,536
	6,866	7,334	8,002	01-140-510-1005	Employee Insurance	8,168	8,168	8,168
	0	0	37	01-140-510-1006	Unemployment	37	37	37
	72	69	122	01-140-510-1007	Worker's Compensation	121_	121	121
	48,169	54,055	51,469		Total Personnel Services	52,933	52,933	52,933
					MATERIALS AND SERVICES			
	6	1,238	600	01-140-520-2001	Meetings, Travel & Memberships	600	600	600
	945	0	300	01-140-520-2003	Publications	300	300	300
	8,259	751	15,200	01-140-520-2114	Special Counsel	15,200	15,200	15,200
	0_	0	100	01-140-520-2205	Office Supplies	100_	100	100
	9,210	1,990	16,200		Total Materials and Services	16,200	16,200	16,200
-	57,380	56,044	67,669		TOTAL CITY ATTORNEY	69,133	69,133	69,133

# **CITY HALL**

## **Program Description**

The City Hall budget includes expenses for the operations and maintenance of the city hall building and contractual custodian services. Materials and services cover utility costs such as electricity, water, cable services, and phone expenses.

All expenses for building maintenance and any physical modifications for better operations are included here as well as the custodial supplies and equipment. This also includes the cost of landscape maintenance; however, the expense for Parks division staff to patrol and police the grounds is within the Parks budget.

# City of Coos Bay 2018-2019 Budget Expenditures General Fund 01 City Hall Department 170

		Council				Committee	Council
Actual	Actual	Adopted	Acct.		Proposed	Approved	Adopted
2015-16	2016-17	2017-18	No.		2018-19	2018-19	2018-19
				MATERIALS AND SERVICES	····		
56,681	65,675	56,000	01-170-520-2101	Utilities	67,000	67,000	67,000
8,285	22,343	24,000	01-170-520-2102	Telephone	24,000	24,000	24,000
39,452	37,548	40,000	01-170-520-2108	Contractual	40,000	40,000	40,000
3,226	3,003	3,000	01-170-520-2225	Janitorial Supplies	3,500	3,500	3,500
9,495	12,163	20,000	01-170-520-2309	Building & Grounds Maintenance	20,000	20,000	20,000
117,140	140,732	143,000		Total Materials and Services	154,500	154,500	154,500
117,140	140,732	143,000		TOTAL CITY HALL	154,500	154,500	154,500

## **COMMUNITY CONTRIBUTIONS**

## **Program Description**

The Community Contributions Department sets aside expenditures approved by Council to support various community groups. Over the past ten years, the amount provided to community groups has averaged 35% of the total State Revenue Sharing funds received from the State of Oregon.

The highest total grants allocated to the community groups was \$64,240 in FYE 11 and the lowest amount allocated was \$17,500 in FYE 05.

As such, there is not a set amount required by resolution or any governing authority (other than the contractual obligation to the Boys and Girls Club for \$10,000) to be provided to community groups. The amount budgeted this fiscal year is \$25,000 of the anticipated revenue.

#### City of Coos Bay 2018-2019 Budget Expenditures General Fund 01 Community Contributions Department 180

		Council				Committee	Council
Actual	Actual	Adopted	Acct.		Proposed	Approved	Adopted
2015-16	2016-17	2017-18	No.		2018-19	2018-19	2018-19
				MATERIALS AND SERVICES			
0	0	0	01-180-520-2407	Coos Cares	2,000	2,000	2,000
0	0	1,000	01-180-520-2409	Alternative Youth Activities	0	0	0
0	0	2,000	01-180-520-2411	Bay Area Hospital Kids' HOPE Center	1,500	1,500	1,500
0	0	0	01-180-520-2412	Coos Bay Area Habitat for Humanity (CBHFH)	2,500	2,500	2,500
10,000	10,000	10,000	01-180-520-2416	SWOYA Boys and Girls Club (contract)	10,000	10,000	10,000
4,000	5,000	2,000	01-180-520-2418	T.H.E. House (Temporary Help in Emergency)	2,000	2,000	2,000
3,500	4,000	3,000	01-180-520-2420	Coos County Area Transit Service District (CCAT)	4,000	4,000	7,000
0	0	1,000		Oregon Children's Foundation, SMART	0	0	0
2,200	2,236	2,000	01-180-520-2424	Bob Belloni Ranch, Inc.	2,000	2,000	2,000
1,500	1,643	1,500	01-180-520-2425	Mental Health Association SW OR (Shama House)	1,500	1,500	1,500
2,300	0	0		Coos Bay Public Schools Maslow Project	0	0	0
500	0	0	01-180-520-2429	Bay Area First Step	0	0	0
0	0	2,500	01-180-520-2430	Southwestern Oregon Veterans Outreach (SOVO)	2,500	2,500	2,500
1,000	0	0	01-180-520-2431	Oregon Coast Community Action (CASA)	0	0	0
25,000	22,879	25,000		Total Materials and Services	28,000	28,000	31,000
25,000	22,879	25,000		TOTAL COMMUNITY CONTRIBUTIONS	28,000	28,000	31,000

The 14% State revenue sharing distributed from the OLCC account is authorized for distribution under ORS 221.770. State revenue sharing is different than the 20 percent state shared liquor tax revenue per capita disbursement. State revenue sharing is allocated on a formula basis that compares the recipient City's consolidated property tax rate, per capita income and population against statewide averages.

State revenue sharing: Over the past ten years the community contributions have averaged 35% of the total funds received from the state for revenue sharing. The highest total grants was in FYE 11 at \$64,240 and the lowest was in FYE 05 at \$17,500. Funds to be provided conditionally upon the organizations continued existence. Annually, staff reviews the grant requests and recommends the funds be allocated through the proposed budget process.

Grants requests received from	Requests
Bay Area Hospital Kids' HOPE Center	3,000
Boys and Girls Club	10,000
Bob Belloni Ranch, Inc.	2,236
Coos Bay Area Habitat for Humanity (CBHFH)	10,000
Coos Cares	10,000
Coos County Area Transit Service District (CCAT)	18,000
Mental Health Association of SW OR	1,600
Oregon Children's Foundation SMART	1,500
Southwestern Oregon Veterans Outreach (SOVO)	5,000
THE House	8,000
Total	69,336

## **NON-DEPARTMENTAL**

## **Program Description**

The Non-Departmental budget accounts for the expenditures to provide centralized services to all of the General Fund departments. The Personnel Services expenses are those of the mechanics providing vehicle maintenance service to the vehicles utilized by personnel funded through the General Fund.

The Materials and Services line items provide for the common expenses to the General Fund departments such as the internet, property/general/auto liability insurance, printing, duplicating, postage, bad debt expense, VISA merchant fees, banking fees, tax payments for special districts located within the city limits, appropriation authority for refunds, etc.

Separating the common expenses to all of the General Fund departments into an internal service fund provides the ability, over time, to observe cost trends to better manage and evaluate management activity. It also enhances the ability to distribute costs equitably among the various funds.

## **Budgeted Departmental Personnel Expenses**

Personnel related expenses listed within this departmental budget reflect 72% of the full-time Mechanic's salary and associated benefit / employment costs. The allocation of personnel salaries charged to more than one department or fund can be found in the Appendix A & B at the end of this budget.

Approximately FTE by allocation: .72 employee

# City of Coos Bay 2018-2019 Budget Expenditures General Fund 01 Non Departmental Department 190

			Council		·		Committee	Council
	Actual	Actual	Adopted	Acct.		Proposed	Approved	Adopted
	2015-16	2016-17	2017-18	No.		2018-19	2018-19	2018-19
••••					PERSONNEL SERVICES			
	38,827	38,815	39,558	01-190-510-1001	Salaries	40,547	40,547	40,547
	0	0	1,979	01-190-510-1002	Overtime	2,028	2,028	2,028
	5,751	5,749	6,538	01-190-510-1003	P.E.R.S.	6,702	6,702	6,702
	2,754	2,744	3,178	01-190-510-1004	Social Security	3,257	3,257	3,257
	11,012	11,738	12,684		•	12,920	12,920	12,920
	0	0	180	01-190-510-1006	Unemployment	180	180	180
	876	913	1,526			1,539	1,539	1,539
	13	14	16	01-190-510-1008	City Council Volunteer W/Compensation	16	16	16
	59,233	59,972	65,659		Total Personnel Services	67,189	67,189	67,189
					MATERIALS AND SERVICES			
	7,550	6,151	40,000	01-190-520-2004	Permits, License, & Fees	15,000	15,000	15,000
	0	0	20,000	01-190-520-2112	Storm/flood Damage Repairs	20,000	20,000	20,000
	10,475	10,532	25,000	01-190-520-2116	Internet Costs	25,000	25,000	25,000
	168,177	156,998	180,000	01-190-520-2120	Property/Liability/Auto Insurance	180,000	180,000	180,000
	0	0	1,000	01-190-520-2121	Insurance Deductible	1,000	1,000	1,000
	2,453	2,328	2,800	01-190-520-2122	Duplicating/Printing	2,800	2,800	2,800
	2,276	1,804	2,000	01-190-520-2302	Postage/Machine Rental	2,000	2,000	2,000
	5,610	2,594	3,500	01-190-520-2320	Library Building Maintenance	3,500	3,500	3,500
	0	0	600	01-190-520-2412	Health & Safety (OSHA)	600	600	600
	5,798	0	1,500	01-190-520-2500	Bad Debts Expense	1,500	1,500	1,500
	202,339	180,408	276,400		Total Materials and Services	251,400	251,400	251,400
					CAPITAL OUTLAY			
	34,984	0	0	01-190-530-3005	Fire Proceeds Expenditure	0	0	0
	31,021	0	0	01-190-530-3006	Loan Proceeds Expenditure	0	0	0
_	66,004	0	0		Total CAPITAL OUTLAY	0	0	0
_	327,576	240,380	342,059		TOTAL NON-DEPARTMENTAL	318,589	318,589	318,589

## OTHER FINANCING USES AND OTHER EXPENDITURES DEPARTMENT

### **Program Description**

The Other Financing Uses and Other Expenditures Department is the mechanism to transfer funds from or through the General Fund to other funds. The Rainy-Day Fund transfer is pursuant to a resolution requiring 2.5% of the fund balance to be set aside for specific purposes. The Revenue Bond Fund transfer is the debt service payment from the General Fund to the Urban Renewal Agency.

The Debt Service section provides the accounting for the du jour financing (loan to the URA) to convert tax increment revenue into spendable construction funds. This loan is repaid within a few days.

The Contingency line item is set aside to fund Council approved, unknown expenditures of the current fiscal year. The intention is to carry as much of this amount over to the next fiscal year as possible. The Unappropriated Ending Fund Balance cannot be appropriated during the current fiscal year pursuant to Oregon Revised Statutes and are funds set aside to fund the General Fund departments the first part of the fiscal year until the tax payments are received in November.

The activities of this department meet the generally accepted accounting principles of centralizing and accounting for risk financing activities through the General Fund.

# City of Coos Bay 2018-2019 Budget Expenditures General Fund 01 Other Financing Uses and Other Expenditures Department 195

		Council				Committee	Council
Actual	Actual	Adopted	Acct.		Proposed	Approved	Adopted
2015-16	2016-17	2017-18	No.		2018-19	2018-19	2018-19
				TRANSFERS			
292,517	349,664	300,000	01-195-550-5000	Gas Tax Fund	400,000	400,000	400,000
50,000	0	0	01-195-550-5005	Hotel/Motel Fund	0	0	0
0	0	0	01-195-550-5020	Technology Fund	40,000	40,000	40,000
88,552	77,237	100,000	01-195-550-5021	Rainy Day Fund	90,000	90,000	90,000
64,200	66,447	63,000	01-195-550-5026	Revenue Bond Fund CH Seismic Payment	62,400	62,400	62,400
0	0	14,000	01-195-550-5035	Major Capital Fund	73,000	73,000	73,000
495,269	493,348	477,000		Total Transfers Out	665,400	665,400	665,400
				SPECIAL PAYMENTS			
0	0	0	01-195-555-1001	Jurisdictional Exchange Special Payments	0	0	0
0		0	01 100 000 1001	Total Special Payments			0
O .	· ·	· ·		rotal opoolal raymonto	Ü	Ŭ	O
				DEBT SERVICE			
311,362	719,433	784,000	01-195-560-6003	URA Du Jour Financing (Loan-Empire)	588,000	588,000	588,000
136,392	739,876	1,079,404	01-195-560-6003	URA Du Jour Financing (Loan-Downtown)	808,500	808,500	808,500
447,754	1,459,309	1,863,404		Total Debt Service	1,396,500	1,396,500	1,396,500
0	0	600,000	01-195-560-6001	CONTINGENCY	600,000	600,000	600,000
		555,555					
3,089,494	3,054,813	1,236,499	01-195-560-6002	UNAPPROPRIATED ENDING FUND BALANCE	1,173,385	1,173,385	1,170,385
4,032,516	5,007,470	4,176,903		TOTAL OTHER FINANCING USES	3,835,285	3,835,285	3,832,285
1,002,010	2,237,110	.,			=,000,=00	2,223,230	2,222,200
5,334,525	6,299,482	5,616,013		TOTAL GENERAL GOVERNMENT	5,321,956	5,321,956	5,321,956
· · · · ·		, ,			, , , , ,		

## POLICE DEPARTMENT

#### **Department Mission Statement**

The Mission of the Coos Bay Police Department is to efficiently provide quality law enforcement services to our community by promoting a safe environment through a police-citizen partnership with an emphasis on mutual trust, integrity, fairness and professionalism.

#### **Police Public Safety Program Description**

The Department is comprised of the Administrative, Operations, Communications and Support Services. Within the budget, expenses relating to the Administrative, Operations, and Support Services are combined under "Police Division 240." Public Safety Communications related expenses can be found in the "Police Communications Division 242" and "9-1-1 Tax Fund 10, Department 380" budget pages.

Police Administration provides leadership to Police Department personnel as it relates to the enforcement of Federal and State laws as well as City Municipal Codes.

Police Operations delivers direct law enforcement and investigative services to the community. Police officers handle over thirty thousand calls for law enforcement services each year. Nearly five thousand of those calls for service require investigation, documentation, (written reports), referral and/or follow up action each year. In addition to their patrol and investigations, officers serve as active members on a number of interagency teams: South Coast Interagency Narcotics Team; Traffic Crash Investigation Team; Major Crime and Incident Team; Sexual Assault Response Team; Emergency Response Team (SWAT);

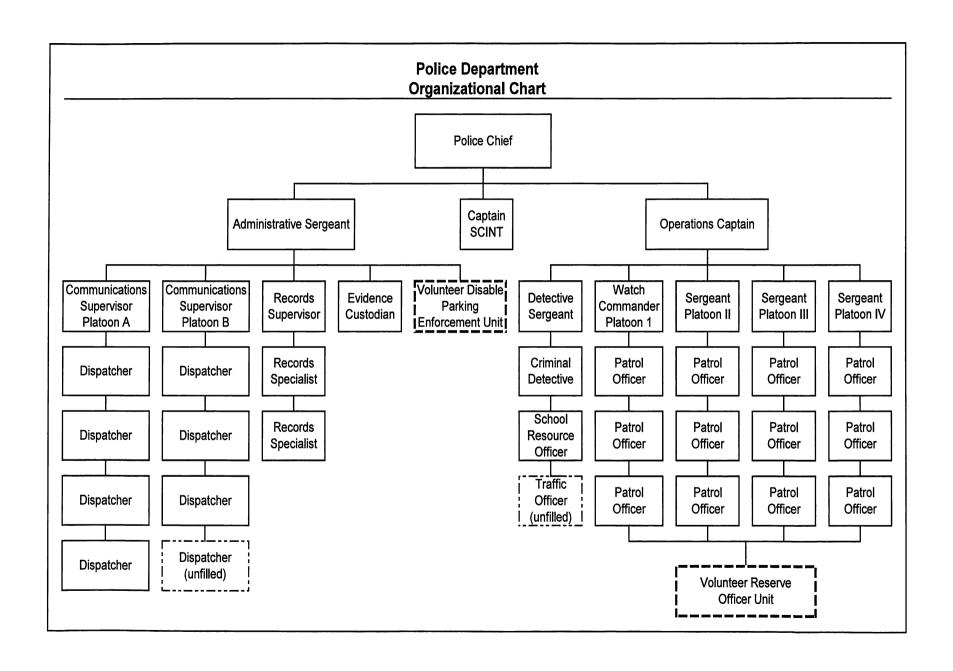
Adult Multi-Disciplinary Team; Child Advocacy Multi-Disciplinary Team; and Southern Oregon Financial Fraud and Security Team (SOFFAST).

The Department's Emergency Communications Center receive, dispatch and/or route all incoming calls for medical, fire, and police service within the cities of Coos Bay and Coquille, Confederated Tribal Police and at the Coquille Tribal Housing service areas. Annually they process more than 50,000 calls for public safety services as well as over 13,000 911 calls are received at the Emergency Communications Center.

Support Services is responsible for most non-operational, record related activities that allow the Coos Bay Police Department to provide law enforcement services to the community.

## **Budgeted Departmental Personnel Expenses**

Personnel related expenses for the City's Police Officers (all ranks), Records Specialists, and part-time Evidence Custodian are combined in the "Police Division 240" budget which reflect 100% of the salary and associated benefit / employment costs for those positions. The "Police Communications Division 242" budget reflects the salary and associated benefit / employment costs for 7 of the 9 dispatch positions. The employment costs for the remaining 2 dispatch positions can be found in the "9-1-1 Tax Fund 10, Department 380" budget. Approximate FTE by allocation: 34.25 employees; 3 Administration positions; 16 Patrol positions; 2 Investigation positions; 1 School Resource Officer position; 9 Dispatch positions; 3 Records positions; and .25-time Evidence Tech position.



# City of Coos Bay 2018-2019 Budget Expenditures General Fund 01 Police Administration Department 240

		Council				Committee	Council
Actual	Actual	Adopted	Acct.		Proposed	Approved	Adopted
2015-16	2016-17	2017-18	No.		2018-19	2018-19	2018-19
				PERSONNEL SERVICES			
2,041,469	2,012,696	2,095,030	01-240-510-1001	Salaries	2,286,147	2,286,147	2,286,147
276,238	263,176	236,653	01-240-510-1002	Overtime	262,315	262,315	262,315
496,400	474,501	571,818	01-240-510-1003	P.E.R.S.	624,332	624,332	624,332
171,675	167,670	178,672	01-240-510-1004	Social Security	194,227	194,227	194,227
456,410	491,729	551,463	01-240-510-1005	Employee Insurance	586,257	586,257	586,257
0	0	32,100	01-240-510-1006	Unemployment	8,750	8,750	8,750
57,904	56,720	94,828	01-240-510-1007	Worker's Compensation	101,628	101,628	101,628
1,288	710	2,524	01-240-510-1008	Volunteer Worker's Compensation	2,484	2,484	2,484
3,501,383	3,467,201	3,763,088		Total Personnel Services	4,066,140	4,066,140	4,066,140
				MATERIALS AND SERVICES			
3,281	3,091	3,500	01-240-520-2001	Meetings, Travel & Memberships	3,500	3,500	3,500
17,427	18,425	30,000	01-240-520-2005	Training	30,000	30,000	30,000
14,315	14,142	17,000	01-240-520-2102	Telephone	17,000	17,000	17,000
1,550	2,730	2,000	01-240-520-2106	Recruitment Expense	5,000	5,000	5,000
3,735	1,941	7,000	01-240-520-2107	Police Reserves - Assigned	7,000	7,000	7,000
9,560	23,777	28,000	01-240-520-2108	Contractual	28,000	28,000	28,000
955	670	1,500	01-240-520-2109	Health Screenings	1,500	1,500	1,500
2,977	4,640	3,750	01-240-520-2122	Duplicating	3,750	3,750	3,750
2,624	2,457	5,000	01-240-520-2123	Printing	5,000	5,000	5,000
1,664	1,814	2,100	01-240-520-2201	Uniform Allowance	2,100	2,100	2,100
15,238	10,960	13,000	01-240-520-2202	New Uniforms	16,000	16,000	16,000
5,474	5,857	6,000	01-240-520-2205	Office Supplies	6,000	6,000	6,000
4,432	4,765	5,000	01-240-520-2206	Postage	5,000	5,000	5,000
16,261	18,340	18,000	01-240-520-2209	Ammunition and Supplies	18,000	18,000	18,000
4,468	3,260	7,000	01-240-520-2212	Dog Care	7,000	7,000	7,000
7,558	10,005	10,000	01-240-520-2213	Safety Supplies	10,000	10,000	10,000
6,254	2,260	4,000	01-240-520-2217	Evidence Materials	4,000	4,000	4,000
0	0	100,000	01-240-520-2221	SCINT	35,000	35,000	35,000
42,566	44,132	51,000	01-240-520-2228	Petroleum Products	65,000	65,000	65,000
6,991	7,416	7,500	01-240-520-2303	Equipment Repairs	7,500	7,500	7,500
5,096	18,578	24,000	01-240-520-2304	Equipment Maintenances Contracts	24,000	24,000	24,000
26,711	28,090	36,000	01-240-520-2308	Automotive Parts	36,000	36,000	36,000
0	0	0	01-240-520-2311	Police Grants	7,500	7,500	7,500
835	414	1,000	01-240-520-2406	Special Investigations	1,000	1,000	1,000
0	0	1,500	01-240-520-2407	Reimbursables	1,500	1,500	1,500
1,961	3,897	5,000	01-240-520-2409	Crime Prevention Materials	5,000	5,000	5,000
5,974	360	2,900	01-240-520-2440	DUII Impact Activities - Assigned	3,000	3,000	3,000
3,045	394	2,000	01-240-520-2441	Bulletproof Grant	2,000	2,000	2,000
1,312	2,310	15,000	01-240-520-2442	Canine - Assigned	15,000	15,000	15,000
0	0	10,000	01-240-520-2443	Range - Assigned	10,000	10,000	10,000
212,265	234,726	418,750		Total Materials and Services	381,350	381,350	381,350
3,713,648	3,701,927	4,181,838		TOTAL POLICE OPERATIONS	4,447,490	4,447,490	4,447,490

# City of Coos Bay 2018-2019 Budget Expenditures General Fund 01 Police Communications Department 242

Actual 2015-16	Actual 2016-17	Council Adopted 2017-18	Acct. No.		Proposed 2018-19	Committee Approved 2018-19	Council Adopted 2018-19
				PERSONNEL SERVICES			
481,828	442,376	459,781	01-242-510-1001	Salaries	426,387	426,387	426,387
24,442	52,873	36,783	01-242-510-1002	Overtime	34,111	34,111	34,111
99,551	94,814	109,063	01-242-510-1003	P.E.R.S.	99,980	99,980	99,980
37,599	36,540	37,992	01-242-510-1004	Social Security	35,232	35,232	35,232
135,857	132,502	160,827	01-242-510-1005	Employee Insurance	152,283	152,283	152,283
0	0	6,750	01-242-510-1006	Unemployment	3,500	3,500	3,500
1,246	1,154	1,861	01-242-510-1007	Worker's Compensation	1,722	1,722	1,722
780,522	760,259	813,057		Total Personnel Services	753,215	753,215	753,215
				MATERIALS AND SERVICES			
360	620	500	01-242-520-2001	Meetings, Travel & Memberships	750	750	750
2,273	2,173	4,500	01-242-520-2005	Training	5,500	5,500	5,500
6,290	6,090	6,500	01-242-520-2104	CADS/RMS	16,000	16,000	16,000
0	2,993	0	01-242-520-2108	Contractual	0	0	0
702	183	2,500	01-242-520-2303	Equipment Repairs	2,500	2,500	2,500
160	309	1,000	01-242-520-2410	Chaplain/Volunteer Program	1,000	1,000	1,000
9,785	12,368	15,000		Total Materials and Services	25,750	25,750	25,750
790,307	772,628	828,057		TOTAL POLICE COMMUNICATIONS	778,965	778,965	778,965

# City of Coos Bay 2018-2019 Budget Expenditures General Fund 01 Codes Enforcement Department 243

		Council		Couco Emercomon Doparanon E 10		Committee	Council
Actual	Actual	Adopted	Acct.		Proposed	Approved	Adopted
2015-16	2016-17	2017-18	No.		2018-19	2018-19	2018-19
			•••••••••••	••		•••••	
				PERSONNEL SERVICES			
25,307	19,622	19,712	01-243-510-1001	Salaries	47,257	47,257	47,257
5,203	2,906	5,406	01-243-510-1003	P.E.R.S.	9,917	9,917	9,917
1,918	1,501	1,536	01-243-510-1004	Social Security	3,671	3,671	3,671
2,182	68	7,036	01-243-510-1005	Employee Insurance	16,609	16,609	16,609
0	0	100	01-243-510-1006	Unemployment	460	460	460
273	240	411	01-243-510-1007	Worker's Compensation	965	965	965
34,883	24,338	34,201		Total Personnel Services	78,879	78,879	78,879
				MATERIALS AND SERVICES			
80	0	500	01-243-520-2001	Meetings, Travel & Memberships	500	500	500
437	443	1,500	01-243-520-2005	Training	1,500	1,500	1,500
6,190	12,182	12,000	01-243-520-2108	Nuisance Abatement	12,000	12,000	12,000
2,085	947	4,000	01-243-520-2109	Hearings Officer	4,000	4,000	4,000
193	195	250	01-243-520-2201	Uniforms	500	500	500
0	0	0	01-243-520-2228	Petroleum Products	500	500	500
0	0	0	01-243-520-2308	Automotive Parts	250	250	250
8,985	13,768	18,250		Total Materials and Services	19,250	19,250	19,250
43,868	38,105	52,451		TOTAL CODES ENFORCEMENT	98,129	98,129	98,129
4,547,823	4,512,660	5,062,346		TOTAL POLICE DEPARTMENT	5,324,584	5,324,584	5,324,584

## FIRE DEPARTMENT

## **Department Mission Statement**

The mission of the Coos Bay Fire Department is to actively promote, deliver, and preserve a feeling of security, safety, and a quality level of service to the citizens of our community.

## **Program Description**

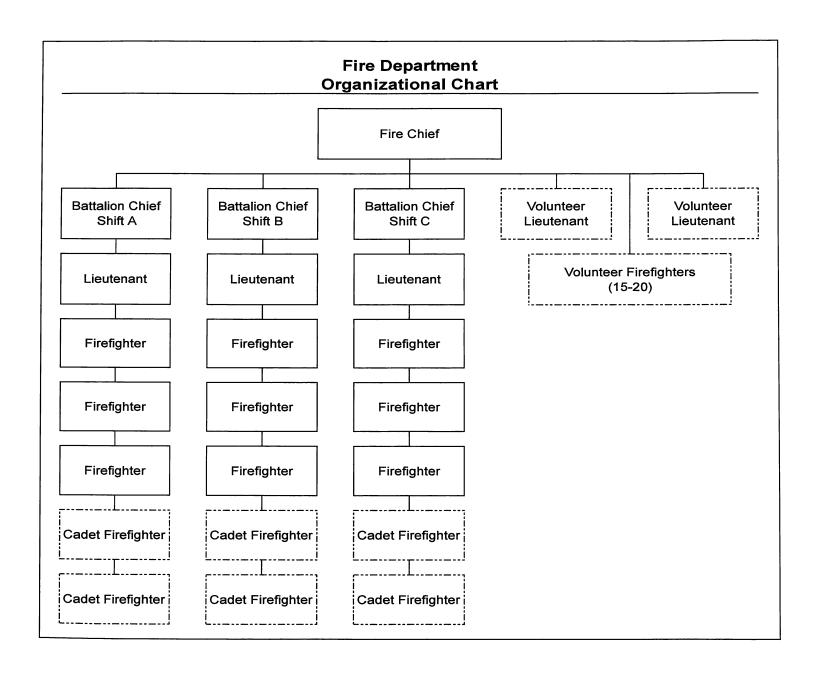
Services provided by the Fire Department include fire/rescue, emergency medical, fire/safety prevention, and public fire education, training, and emergency readiness. The staffing of the Department consists of the Fire Chief, three shift Battalion Chiefs, three Lieutenants, and nine Firefighter/Engineers all assisted by Volunteer and Cadet Firefighters.

The Chief and Battalion Chiefs provide support, direction, control, coordination, and evaluation of the Department and personnel. Department staff provide emergency services in the areas of hazardous materials, fire, emergency medical, and various rescue practices. All firefighters are trained to have both Oregon OSHA and Department of Public Safety Standards & Training certification levels. Cadet Firefighters are students enrolled in the fire science or paramedic program at Southwestern Oregon Community College preparing for a fire service career. Cadets live in the fire station, work with and respond to emergencies with their career staff mentors.

The Department performs a number of routine functions including testing and/or maintenance of apparatus, tools, and equipment; fire and life safety inspections of community

businesses; training in routine and emergency operations; and provision of community education aimed at improving emergency preparedness, fire and life safety to all ages, and demographics in the community. Other programs that benefit the community include a juvenile fire setter program, a disaster preparedness program, school based fire/safety programs, and citywide safety program administration.

FTE by allocation: 16.00 employees



# City of Coos Bay 2018-2019 Budget Expenditures General Fund 01 Fire Department 261

		Council		ти – ор шином – о		Committee	Council
Actual	Actual	Adopted	Acct.		Proposed	Approved	Adopted
2015-16	2016-17	2017-18	No.		2018-19	2018-19	2018-19
***************************************			***************************************	••			***************************************
				PERSONNEL SERVICES			
1,347,154	1,321,035	1,351,308	01-261-510-1001	Salaries	1,383,944	1,383,944	1,383,944
100,054	99,907	100,000	01-261-510-1002	Overtime	100,000	100,000	100,000
316,949	293,940	356,697	01-261-510-1003	P.E.R.S.	357,766	357,766	357,766
106,642	104,576	111,034	01-261-510-1004	Social Security	113,531	113,531	113,531
316,541	328,946	367,585	01-261-510-1005	Employee Insurance	375,048	375,048	375,048
0	0	12,400	01-261-510-1006	Unemployment	5,750	5,750	5,750
32,406	32,683	58,446	01-261-510-1007	Workers' Compensation	58,847	58,847	58,847
12,248	11,131	33,858	01-261-510-1008	Volunteer Workers' Compensation	33,344	33,344	33,344
204	183	600	01-261-510-1010	ORS 243 Vol FF Life Insurance	600	600	600
2,232,198	2,192,401	2,391,928		Total Personnel Services	2,428,830	2,428,830	2,428,830
				MATERIALS AND SERVICES			
1,284	4,362	2,800	01-261-520-2001	Meetings, Travel & Memberships	4,000	4,000	4,000
10,893	14,178	16,000	01-261-520-2005	Training	16,500	16,500	16,500
23,671	26,241	23,000	01-261-520-2101	Utilities	24,000	24,000	24,000
5,407	2,442	5,500	01-261-520-2102	Telephone	5,500	5,500	5,500
802	2,551	1,500	01-261-520-2106	Recruitment Expense	1,500	1,500	1,500
2,629	2,310	2,000	01-261-520-2108	Contractual	2,500	2,500	2,500
41,000	41,000	41,000	01-261-520-2109	Contractual-Volunteers	41,000	41,000	41,000
1,370	1,271	1,500	01-261-520-2122	Duplicating	1,500	1,500	1,500
567	280	500	01-261-520-2123	Printing	500	500	500
8,803	9,190	10,000	01-261-520-2202	New Uniforms	10,500	10,500	10,500
8,043	9,520	9,000	01-261-520-2203	Fuel Oil	9,000	9,000	9,000
2,561	3,003	3,000	01-261-520-2205	Office Supplies	3,000	3,000	3,000
182	737	500	01-261-520-2206	Postage	500	500	500
4,148	19,216	19,000	01-261-520-2207	Special Dept Supplies/Emerg Mgmt	19,000	19,000	19,000
18,681	22,745	23,000	01-261-520-2213	Personal Safety Equipment	23,000	23,000	23,000
6,306	5,978	6,600	01-261-520-2218	Emergency Medical Supplies	7,000	7,000	7,000
3,768	3,045	4,500	01-261-520-2221	Fire Prevention Materials	4,500	4,500	4,500
961	2,063	2,000	01-261-520-2223	Health Screenings	7,800	7,800	7,800
4,605	4,167	4,500	01-261-520-2225	Janitorial Supplies	4,500	4,500	4,500
3,843	4,527	4,500	01-261-520-2228	Petroleum Products	4,500	4,500	4,500
8,575	11,245	15,000	01-261-520-2230	Diesel Motor Fuel	15,000	15,000	15,000
17,276	23,974	22,000	01-261-520-2303	Equipment Repair/Replacement	24,500	24,500	24,500
1,476	1,499	1,800	01-261-520-2306	Ladder Testing	1,800	1,800	1,800
31,191	29,171	25,000	01-261-520-2308	Automotive Parts	25,000	25,000	25,000

# City of Coos Bay 2018-2019 Budget Expenditures General Fund 01 Fire Department 261

# Fire Department 261 (Continued)

		Council				Committee	Council
Actual	Actual	Adopted	Acct.		Proposed	Approved	Adopted
2015-16	2016-17	2017-18	No.		2018-19	2018-19	2018-19
21,201	19,895	22,000	01-261-520-2309	Building & Plant Maintenance	24,500	24,500	24,500
0	0	1,000	01-261-520-2310	Memorial Bricks	1,000	1,000	1,000
13,125	11,277	10,000	01-261-520-2311	Fire Grant	10,000	10,000	10,000
15,932	9,609	6,500	01-261-520-2315	Fire Hydrant Maintenance	6,500	6,500	6,500
258,300	285,495	283,700		Total Materials and Services	298,600	298,600	298,600
2,490,498	2,477,896	2,675,628		TOTAL FIRE DEPARTMENT	2,727,430	2,727,430	2,727,430
7,038,321	6,990,556	7,737,974		TOTAL PUBLIC SAFETY	8,052,014	8,052,014	8,052,014

## PUBLIC WORKS AND COMMUNITY DEVELOPMENT DEPARTMENT - PLANNING

## **Program Description**

Planning is a subdivision of Public Works and Community Development Department. The budget for Planning includes funding for planning and zoning related activities provided by the Department including personnel costs. Planning staff provides professional planning assistance to the public, City Council, and the Planning Commission. Planning staff strives to provide prompt and consistent responses to inquiries from citizens, elected officials, commission members, and developers.

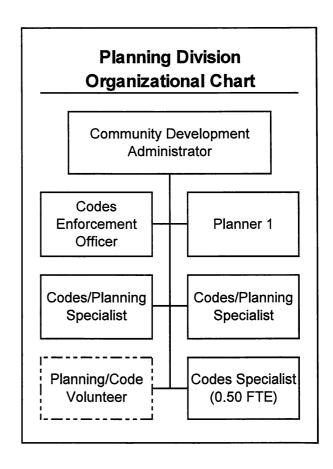
Planning staff reviews submitted plans and applications for compliance with the requirements of the Municipal Code and state law. Staff reviews the Comprehensive Plan and implementing ordinances to insure they are prepared to meet growth, management issues, and reflect the City Council's policy direction. Planning staff also recommends changes to streamline and simplify City review processes and provide services that are increasingly responsive to citizens.

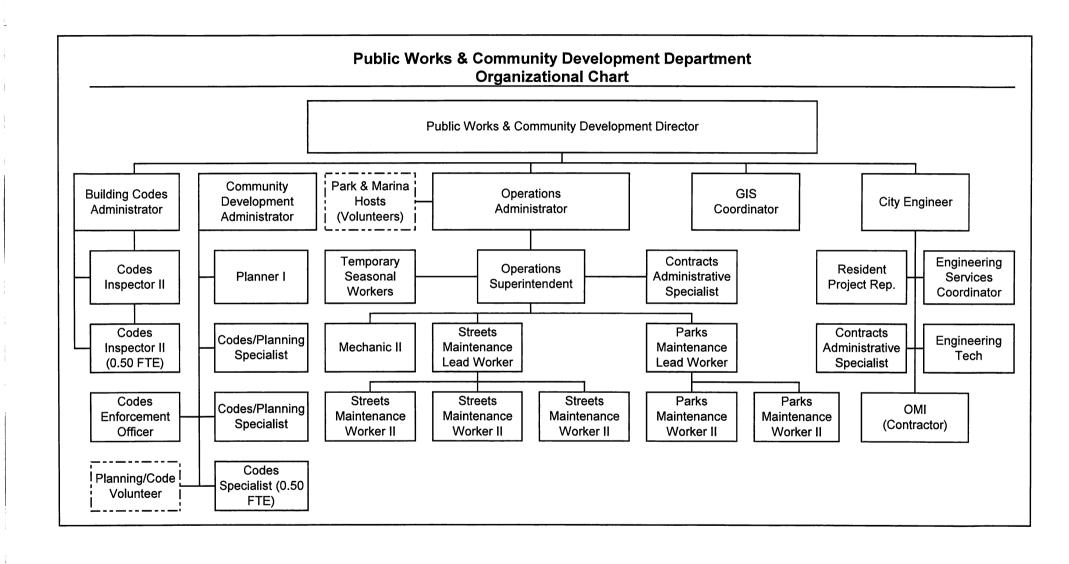
# **Budgeted Departmental Personnel Expenses**

Planning staff provides additional services to both general funded and non-general funded City programs and departments. Personnel related expenses listed within this departmental budget reflects: 40% Community Development Administrator, 95% Codes Specialist, 65% Planner 1, 10% Code Enforcement Officer, 26.5% of (2) Codes/Planning Specialists, and 5% Building Codes Administrator's salary and associated benefit / employment costs. The allocation of personnel salaries charged to more than one department or

fund can be found in the Appendix A & B at the end of this budget.

Approximate FTE by allocation: 2.68 Employees





# City of Coos Bay 2018-2019 Budget Expenditures General Fund 01 Public Works & Community Development Planning Division 301

			Table Works a Community Developmen	Cr laming Division out		
	Council				Committee	Council
				•		Adopted
2016-17	2017-18	No.		2018-19	2018-19	2018-19
			PERSONNEL SERVICES			
191,754	128,904	01-301-510-1001	Salaries	134,700	•	134,700
0	1,015	01-301-510-1002	Overtime	1,041	1,041	1,041
34,315	27,347	01-301-510-1003	P.E.R.S.	28,454	28,454	28,454
14,357	9,948	01-301-510-1004	Social Security	10,392	10,392	10,392
44,587	40,201	01-301-510-1005	Employee Insurance	40,958	40,958	40,958
2,832	18,176	01-301-510-1006	Unemployment	10,506	10,506	10,506
878	1,060	01-301-510-1007	Workers' Compensation	1,073	1,073	1,073
288,723	226,651	•	Total Personnel Services	227,124	227,124	227,124
			MATERIALS AND SERVICES			
861	1,200	01-301-520-2001	Meetings, Travel & Memberships	2,000	2,000	2,000
170	2,000	01-301-520-2005	Training	1,000	1,000	1,000
2,177	3,500	01-301-520-2105	Advertising	3,000	3,000	3,000
16,138	45,000	01-301-520-2108	Contractual	20,000	20,000	20,000
698	1,500	01-301-520-2122	Duplicating	1,500	1,500	1,500
313	500	01-301-520-2123	Printing	500	500	500
1,443	1,500	01-301-520-2205	Office Supplies	1,500	1,500	1,500
2,534	3,000	01-301-520-2206	Postage	3,000	3,000	3,000
218	800	01-301-520-2216	Small Equipment	500	500	500
796	500	01-301-520-2224	Data Processing Supplies	1,000	1,000	1,000
33	50	01-301-520-2228	Petroleum Products	50	50	50
0	100	01-301-520-2303	Equipment Repairs	100	100	100
42	100	01-301-520-2308	Automotive Parts	100	100	100
302	1,000	01-301-520-2417	Planning Commission	500	500	500
25,726	60,750	•	Total Materials and Services	34,750	34,750	34,750
314,449	287,401		TOTAL PW & CD	261,874	261,874	261,874
	34,315 14,357 44,587 2,832 878 288,723 861 170 2,177 16,138 698 313 1,443 2,534 218 796 33 0 42 302 25,726	Actual 2016-17         Adopted 2017-18           191,754         128,904 0 1,015 34,315 27,347 14,357 9,948 44,587 40,201 2,832 18,176 878 1,060 288,723 226,651           861         1,200 1,000 2,000 2,177 3,500 16,138 45,000 698 1,500 313 500 1,443 1,500 2,534 3,000 2,534 3,000 218 800 796 500 33 50 0 100 42 100 302 1,000 25,726 60,750	Actual 2016-17         Adopted 2017-18         Acct. No.           191,754         128,904         01-301-510-1001           0         1,015         01-301-510-1002           34,315         27,347         01-301-510-1003           14,357         9,948         01-301-510-1004           44,587         40,201         01-301-510-1005           2,832         18,176         01-301-510-1007           288,723         226,651           861         1,200         01-301-520-2001           170         2,000         01-301-520-2005           2,177         3,500         01-301-520-2105           16,138         45,000         01-301-520-2108           698         1,500         01-301-520-2122           313         500         01-301-520-2225           2,534         3,000         01-301-520-2226           218         800         01-301-520-2226           218         800         01-301-520-2224           33         50         01-301-520-2228           0         100         01-301-520-22303           42         100         01-301-520-2308           302         1,000         01-301-520-2417           25,726 <td>  Actual   Adopted   Acct.   2016-17   2017-18   No.   PERSONNEL SERVICES    </td> <td>Actual 2016-17         Adopted 2017-18         Acct. No.         PERSONNEL SERVICES           191,754         128,904         01-301-510-1001         Salaries         134,700           0         1,015         01-301-510-1002         Overtime         1,041           34,315         27,347         01-301-510-1003         P.E.R.S.         28,454           14,357         9,948         01-301-510-1005         Employee Insurance         40,958           2,832         18,176         01-301-510-1007         Unemployment         10,506           878         1,060         01-301-510-1007         Workers' Compensation         1,073           288,723         226,651         MATERIALS AND SERVICES           MATERIALS AND SERVICES         Meetings, Travel &amp; Memberships         2,000           170         2,000         01-301-520-2005         Meetings, Travel &amp; Memberships         2,000           16,138         45,000         01-301-520-2105         Advertising         3,000           16,433         1,500         01-301-520-2122         Duplicating         1,500           313         500         01-301-520-2212         Printing         500           1,443         1,500         01-301-520-2205         Office Supplies         <t< td=""><td>Actual 2016-17         Council Adopted Adopted Adopted 2017-18         Acct. No.         Proposed 2018-19         Committee Approved 2018-19           191,754         128,904         01-301-510-1001         Salaries         134,700         134,700           0         1,015         01-301-510-1002         Overtime         1,041         1,041           34,315         27,347         01-301-510-1003         P.E.R.S.         28,454         28,454           14,357         9,948         01-301-510-1005         Benjoyee Insurance         40,958         40,958           44,587         40,201         01-301-510-1005         Employee Insurance         40,958         40,958           2,832         18,176         01-301-510-1006         Unemployment         10,506         10,506           878         1,060         01-301-510-1007         Workers' Compensation         1,073         1,073           288,723         226,651         MATERIALS AND SERVICES         ***         ***         227,124         227,124           861         1,200         01-301-520-2001         Meetings, Travel &amp; Memberships         2,000         2,000           16,138         45,000         01-301-520-2105         Advertising         3,000         3,000           1</td></t<></td>	Actual   Adopted   Acct.   2016-17   2017-18   No.   PERSONNEL SERVICES	Actual 2016-17         Adopted 2017-18         Acct. No.         PERSONNEL SERVICES           191,754         128,904         01-301-510-1001         Salaries         134,700           0         1,015         01-301-510-1002         Overtime         1,041           34,315         27,347         01-301-510-1003         P.E.R.S.         28,454           14,357         9,948         01-301-510-1005         Employee Insurance         40,958           2,832         18,176         01-301-510-1007         Unemployment         10,506           878         1,060         01-301-510-1007         Workers' Compensation         1,073           288,723         226,651         MATERIALS AND SERVICES           MATERIALS AND SERVICES         Meetings, Travel & Memberships         2,000           170         2,000         01-301-520-2005         Meetings, Travel & Memberships         2,000           16,138         45,000         01-301-520-2105         Advertising         3,000           16,433         1,500         01-301-520-2122         Duplicating         1,500           313         500         01-301-520-2212         Printing         500           1,443         1,500         01-301-520-2205         Office Supplies <t< td=""><td>Actual 2016-17         Council Adopted Adopted Adopted 2017-18         Acct. No.         Proposed 2018-19         Committee Approved 2018-19           191,754         128,904         01-301-510-1001         Salaries         134,700         134,700           0         1,015         01-301-510-1002         Overtime         1,041         1,041           34,315         27,347         01-301-510-1003         P.E.R.S.         28,454         28,454           14,357         9,948         01-301-510-1005         Benjoyee Insurance         40,958         40,958           44,587         40,201         01-301-510-1005         Employee Insurance         40,958         40,958           2,832         18,176         01-301-510-1006         Unemployment         10,506         10,506           878         1,060         01-301-510-1007         Workers' Compensation         1,073         1,073           288,723         226,651         MATERIALS AND SERVICES         ***         ***         227,124         227,124           861         1,200         01-301-520-2001         Meetings, Travel &amp; Memberships         2,000         2,000           16,138         45,000         01-301-520-2105         Advertising         3,000         3,000           1</td></t<>	Actual 2016-17         Council Adopted Adopted Adopted 2017-18         Acct. No.         Proposed 2018-19         Committee Approved 2018-19           191,754         128,904         01-301-510-1001         Salaries         134,700         134,700           0         1,015         01-301-510-1002         Overtime         1,041         1,041           34,315         27,347         01-301-510-1003         P.E.R.S.         28,454         28,454           14,357         9,948         01-301-510-1005         Benjoyee Insurance         40,958         40,958           44,587         40,201         01-301-510-1005         Employee Insurance         40,958         40,958           2,832         18,176         01-301-510-1006         Unemployment         10,506         10,506           878         1,060         01-301-510-1007         Workers' Compensation         1,073         1,073           288,723         226,651         MATERIALS AND SERVICES         ***         ***         227,124         227,124           861         1,200         01-301-520-2001         Meetings, Travel & Memberships         2,000         2,000           16,138         45,000         01-301-520-2105         Advertising         3,000         3,000           1

# PUBLIC WORKS AND COMMUNITY DEVELOPMENT DEPARTMENT - ENGINEERING

## **Program Description**

The Engineering Division budget includes a portion of personnel expenses for the Engineering staff. Engineering staff manage surveying and design of City-owned infrastructure improvement projects; estimating project improvement costs; infrastructure improvement; contract administration; maintaining records concerning improvement projects, underground utilities, right-of-way use, survey information, City statistics, all City maps, etc.; performing sewer lateral locations for City projects or to respond to the locate system prior to construction projects; research and write legal descriptions for City easements and property actions; and review building plans for drainage, access, availability of utilities, assessments and easements; inspection of construction on public right-of-way.

This division assists all City departments in the areas of engineering, drafting, and map creation. Also provides engineering review of land use projects. Significant assistance is given to the general public in understanding the relationship between City services, right-of-way, and private property interactions.

Maintain and improve the City's physical infrastructure and provide quality services for current and future citizens.

# **Budgeted Departmental Personnel Expenses**

Public Works Engineering Department staff provides additional services to both general funded and non-general funded City programs and departments. Personnel related expenses listed within this departmental budget reflects: 5% Public Works & Community Development Director, 10% (2) Contracts Admin. Specialist, 10% GIS Technician, 5% Civil Engineering Tech, 5% of (2) Codes/Planning Specialists, and 5% Engineering Services Coordinator's salary and associated benefit / employment costs. The allocation of personnel salaries charged to more than one department or fund can be found in the Appendix B & C at the end of this budget.

Approximate FTE by allocation: .55 employee

## City of Coos Bay 2018-2019 Budget Expenditures General Fund 01 Public Works & Community Development Engineering Division 305

				r abile tronks a community bevelopment	Engineering Division des		
		Council				Committee	Council
Actual	Actual	Adopted	Acct.		Proposed	Approved	Adopted
2015-16	2016-17	2017-18	No.		2018-19	2018-19	2018-19
				PERSONNEL SERVICES			
52,832	54,154	32,869	01-305-510-1001	Salaries	34,118	34,118	34,118
0	0	497	01-305-510-1002	Overtime	516	516	516
7,913	7,901	6,022	01-305-510-1003	P.E.R.S.	6,260	6,260	6,260
3,913	4,015	2,554	01-305-510-1004	Social Security	2,649	2,649	2,649
13,047	15,109	11,783	01-305-510-1005	Employee Insurance	12,020	12,020	12,020
0	0	1,533	01-305-510-1006	Unemployment	425	425	425
419	410	320	01-305-510-1007	Workers' Compensation	325	325	325
3	6	7	01-305-510-1008	Volunteer Worker's Compensation	6	6	6
78,128	81,594	55,585		Total Personnel Services	56,319	56,319	56,319
				MATERIALS AND SERVICES			
0	1,383	2,000	01-305-520-2001	Meetings, Travel & Memberships	2,000	2,000	2,000
106	0	200	01-305-520-2003	Publications	200	200	200
0	89	500	01-305-520-2004	Permits, Licenses & Fees	600	600	600
240	0	2,000	01-305-520-2005	Training	2,000	2,000	2,000
543	543	700	01-305-520-2102	Telephone	700	700	700
93	302	200	01-305-520-2105	Advertising	500	500	500
3,318	2,119	4,000	01-305-520-2108	Contractual	4,000	4,000	4,000
1,712	1,233	2,000	01-305-520-2122	Duplicating	2,000	2,000	2,000
0	146	250	01-305-520-2123	Printing	250	250	250
156	717	1,500	01-305-520-2201	Uniform Allowance	1,500	1,500	1,500
1,713	2,425	3,000	01-305-520-2205	Office Supplies	2,500	2,500	2,500
631	596	600	01-305-520-2206	Postage	1,000	1,000	1,000
380	399	400	01-305-520-2216	Small Equipment	400	400	400
204	735	500	01-305-520-2224	Data Processing Supplies	800	800	800
189	458	500	01-305-520-2228	Petroleum Products	500	500	500
35	270	300	01-305-520-2231	Small Equipment	300	300	300
357	0	500	01-305-520-2303	Equipment Repairs	500	500	500
710	293	2,000	01-305-520-2308	Automotive Parts	1,500	1,500	1,500
10,386	11,709	21,150		Total Materials and Services	21,250	21,250	21,250
88,514	93,303	76,735		TOTAL PW & CD ENGINEERING	77,569	77,569	77,569
		· · · · · · · · · · · · · · · · · · ·					

# PUBLIC WORKS AND COMMUNITY DEVELOPMENT DEPARTMENT - PARKS

## **Program Description**

The budget for the Parks Division includes funding for division personnel, park operations, park maintenance and utilities as well as maintenance for operations of the Mingus Pool. Division personnel maintain the park system, including all park grounds, buildings, structures, equipment, adjacent parking areas, pedestrian and bicycle walks/paths, landscaped and native areas. Staff coordinates with the park hosts and harbor master. Staff maintains structures including street furniture, planters, lighting, electrical systems, and irrigation in the parks.

City parks include Mingus Park, John Topits Park, Ed Lund Park, Eastside Park, Windy Hill Park, Taylor & Wasson Street Park, 10<sup>th</sup> Street Park, Empire and Eastside Boat Ramps, Coos Bay Boardwalk, HWY 101 merge (North) island, and Newmark, Broadway, and Bayshore Streetscapes. The Parks Division also responds to maintenance and landscaping needs at City Hall, Ed Lund Building, Scout Cabin, Mingus Park Pool and pool house, tennis courts, Skateboard Park, and Mingus Park ball field.

The Parks Division maintains the mechanical systems of the Mingus Park pool including daily maintenance on the boiler, filtration system, and chemical disbursement for maintaining safe water quality for swimming. Staff supervises volunteers, and temporary work crews that are utilized to perform labor-intensive tasks in the park system.

The Parks Division also provides support to various festival activities including the Memorial Day parade, 4th of July celebration, Blackberry Arts Festival, Bay Area Fun Festival,

and Clamboree. This includes litter patrol, setting up and taking down barricades, and responding to any other special requests.

The Litter Patrol and Beautification line item includes funding for summer temporary workers. The Pool Operations – Mingus Pool line item includes funds for heating the pool and for mechanical maintenance.

## **Budgeted Departmental Personnel Expenses**

Public Works Parks Department staff provides additional services to both general funded and non-general funded City programs and departments. Personnel related expenses listed within this departmental budget reflects: 10% Contracts Admin Specialist; 39.4% Operations Supt; 3% Operations Administrator; 5% Lead Mntc Worker II; 60% Lead Mntc Worker II; 2% (3) Mntc Worker II; and 67% (2) Mntc Worker II salary and associated benefit / employment costs. The allocation of personnel salaries charged to more than one department or fund can be found in the Appendix B & C at the end of this budget.

Approximate FTE by allocation: 2.57 employees

# City of Coos Bay 2018-2019 Budget Expenditures General Fund 01 Public Works & Community Development Parks Division 306

					,,			
			Council				Committee	Council
	Actual	Actual	Adopted	Acct.		Proposed	Approved	Adopted
	2015-16	2016-17	2017-18	No.	PERSONNEL SERVICES	2018-19	2018-19	2018-19
	126,432	128,641	137,972	01-306-510-1001	Salaries	138,043	138,043	138,043
	2,728	2,475	6,887	01-306-510-1002	Overtime	6,833	6,833	6,833
	20,280	22,375	27,087	01-306-510-1003	P.E.R.S.	23,023	23,023	23,023
	9,771	9,916	11,080	01-306-510-1004	Social Security	11,082	11,082	11,082
	36,935	38,148	52,495	01-306-510-1005	Employee Insurance	53,921	53,921	53,921
	0	0	644	01-306-510-1006	Unemployment	1,956	1,956	1,956
	7,602	7,591	13,234	01-306-510-1007	Workers' Compensation	13,012	13,012	13,012
	801	711	2,353	01-306-510-1008	Volunteer Worker's Compensation	2,314	2,314	2,314
	204,548	209,857	251,752		Total Personnel Services	250,184	250,184	250,184
					MATERIALS AND SERVICES			
	0	113	1,100	01-306-520-2001	Meetings, Travel & Memberships	1,100	1,100	1,100
	3,384	2,699	1,500	01-306-520-2004	Permits, Licenses & Fees	1,500	1,500	1,500
	678	0	1,350	01-306-520-2005	Training	1,350	1,350	1,350
	15,580	16,818	16,000	01-306-520-2101	Utilities	16,000	16,000	16,000
	946	728	500	01-306-520-2102	Telephone	500	500	500
	13,389	7,440	7,500	01-306-520-2108	Contractual	7,000	7,000	7,000
	46,968	50,587	50,000	01-306-520-2112	Litter Patrol and Beautification	60,000	60,000	60,000
	280	1,266	1,900	01-306-520-2201	Uniform Allowance	1,900	1,900	1,900
	2,135	2,318	2,000	01-306-520-2213	Safety Supplies	2,000	2,000	2,000
	9,379	8,055	10,000	01-306-520-2225	Janitorial Supplies	10,000	10,000	10,000
	6,595	6,341	13,000	01-306-520-2228	Petroleum Products	10,000	10,000	10,000
	6,510	3,675	3,000	01-306-520-2231	Small Equipment	4,000	4,000	4,000
	1,578	2,665	4,000	01-306-520-2303	Equipment Repair	4,000	4,000	4,000
	14,262	0	20,000	01-306-520-2307	Concrete, Asphalt & Gravel	30,000	30,000	30,000
	2,064	4,052	3,000	01-306-520-2308	Automotive Parts	3,000	3,000	3,000
	43,521	53,641	92,385	01-306-520-2309	Building & Grounds Maintenance	96,000	96,000	96,000
	28,922	11,299	20,000	01-306-520-2313	Boat Ramps Maintenance	20,000	20,000	20,000
	66,120	72,413	91,000	01-306-520-2414	Pool Operation - Mingus Pool	70,000	70,000	70,000
	262,311	244,111	338,235		Total Materials and Services	338,350	338,350	338,350
_	466,860	453,967	589,987		TOTAL PW & CD PARKS	588,534	588,534	588,534

# City of Coos Bay 2018-2019 Budget Expenditures General Fund 01 Coos Bay North Bend Water Board Department 313

		Council				Committee	Council
Actual	Actual	Adopted	Acct.		Proposed	Approved	Adopted
2015-16	2016-17	2017-18	No.		2018-19	2018-19	2018-19
				MATERIALS AND SERVICES			
404,000	3,197,153	0	01-313-520-2999	CBNBWB Loan for Water Line Upgrade	0	0	0
404,000	3,197,153	0		Total Materials and Services	0	0	0
1,276,853	4,058,872	954,123		TOTAL PUBLIC WORKS AND	927,977	927,977	927,977
				COMMUNITY DEVELOPMENT			
13,649,698	17,348,910	14,308,110		TOTAL GENERAL FUND EXPENDITURES	14,301,947	14,301,947	14,301,947

# PUBLIC WORKS AND COMMUNITY DEVELOPMENT DEPARTMENT - STREETS & MAINTENANCE

#### **Program Description**

The Streets Division primarily maintains the street and right-of-way system. Asphalt street surfaces are patched and gravel streets are graded with additional gravel as funding allows. Drainage ditches are maintained through a combination of dig outs, brush cutting, and weed killing. Street sweeping is done on asphalt streets and public parking lots.

Staff maintains the street signs working with engineering staff to insure City maps reflect current signage. Staff also lay all thermoplastic crosswalks and parking lines, paint some street legends, and coordinate services for major street painting. Brush cutting along City streets to maintain visibility is a major task in the spring growing season, and a lesser task during the summer and fall months. Temporary workers are employed to assist with maintenance related to City streets.

Staff has participated in construction projects in other departments including assisting the private wastewater maintenance service provider staff by blocking and flagging streets for sewer repairs. As a public service and as staffing has allowed, City equipment is used to dig out adjacent sidewalks prior to being replaced by property owners.

The Division maintains 130 lane miles of asphalt road, 14 lane miles of concrete road, 23 lane miles of gravel road (including alleys), and 11 public parking lots. The Division is also responsible for maintaining vehicles and heavy equipment for all departments of which there are approximately 80 vehicles and pieces of heavy equipment. Staff also assists maintaining and repairing tools for all departments and fabricating fixtures as time and skills allow.

Personnel provide support for special events (Memorial Day parade, Blackberry Arts Festival, Bay Area Fun Festival, and Clamboree) of which the overtime is in the Hotel/Motel Fund.

The transportation package recently enacted by the State Legislature will add an estimated \$125,000 in revenue this year. This addition will go into the "Concrete, Asphalt, and Gravel" line of Fund 2. Most of the funds in this line, totaling \$217,000, will be dedicated primarily for use on residential and local streets, however use of these funds for maintenance of other portions of the street network will be necessary.

#### **Budgeted Departmental Personnel Expenses**

Personnel related expenses within this budget reflect 2% City Manager; 7% Finance Director; 8% Deputy Finance Director; 7% Finance Assistant; 7% Accounting Tech; 7% Intermediate Accountant; 1% City Attorney; 13% Public Works and CD Director; 10% Contract Admin Spec; 5% (2) Codes Planning Spec; 10% Engineering Serv. Coordinator; 39.4% Ops Super; 10% GIS Coordinator; 10% Engineering Tech; 14% Ops Admin; 60% Lead Mntc Worker II; 10% Lead Mntc Worker II; 60% (3) Maintenance Worker II; 5% (2) Mntc Worker II; and 10% Mechanic II salary and associated benefit / employment costs. The allocation of personnel salaries charged to more than one department or fund can be found in the Appendix B & C at the end of this budget.

Approximate FTE by allocation: 4.32 employees

#### Streets Gas Tax Fund 2 Resources

The City of Coos Bay utilizes several resources to maintain city streets. For the last several decades the resources has not met the demand to sufficiently eliminate the backlog of street maintenance and repair. The following use of resources was presented to Council for consideration on March 13, 2018 as guidance on allocating revenue resources. The June 2015 Pavement Management Program selection guide was used as a basis for estimates and as a priority guide of which streets require which type of work.

#### Gasoline Tax

The gasoline tax is the largest resource for road maintenance. These funds are used by the City for right-of-way (ROW) related operations and maintenance. This includes equipment, materials, and personnel. Revenue is expected at just over one million dollars in FYE 2019, which includes a conservative estimate of \$125,000 in revenue from the recent State Legislature transportation package.

Staff recommends the additional revenue be allocated to "Concrete, Asphalt, and Gravel" line of Fund 2 (State Gas Tax) to increase the line item to \$217,000 for FYE 2019. The recent transportation package revenue is expected to increase over time to \$500,000 by FYE 2026. Due to anticipated increased ROW related costs, future budgets should consider indexing the other Fund 2 line items.

Staff recommends the funds in the "Concrete, Asphalt, and Gravel" line of Fund 2 be devoted to gravel road maintenance, city wide pothole repair, paint striping, crack sealing, minor intersection improvements, sidewalk repairs and ADA ramps. Most of the funds in the "Concrete, Asphalt, and Gravel" line should be dedicated to residential and local streets, however use of these funds for maintenance of other portions of the street network would be necessary.

## **Surface Transportation Program Funds**

Surface Transportation Program (STP) funds are from the Federal Government through the State of Oregon and were limited to street reconstruction, the purchase of equipment for reconstruction, and not pothole maintenance. The expected revenue for FYE 2019 is \$199,345 with annual revenue anticipated to be \$175,000 to \$200,000. Staff recommends this resource be utilized for resurface and reconstruction of collector and arterial streets not within Urban Renewal districts or part of the jurisdictional exchange streets. These projects require two or more years of accumulation to fund reconstruction project.

#### Franchise Fees

The electric utility, PacifiCorp, 2% franchise fee fund the streetlight power cost and results in a transfer to the Street Improvement Fund (Fund 16). Resources accumulated will be approximately \$620,000 at the end of FYE 2018 with an additional \$400,000 by the end of FYE 2019. These resources will be needed for street repair as a result of the detour for the 6th Ave wastewater project. Staff recommends the resource be used to for repairs to neighborhood and local streets and to provide a grant match for street projects outside of the Urban Renewal districts. A percentage of annual revenue should be reserved to accumulate for a grant match.

#### Downtown Urban Renewal District Special Levy

The Special Levy option was exercised in FYE 2018 for street improvements in the Downtown Urban Renewal district and should generate \$265,000 in FYE 2019. This resource must be used for capital projects such as reconstruction of streets, curbs, and sidewalks and cannot be used for pothole maintenance. Staff suggests funds be used for parking/safety improvements and street rehabilitation of Central Avenue between Broadway and 4th Street and 4th Street from Market to Golden Avenue, dependent upon cost estimates.

#### **Urban Renewal Funds**

Funds from this resource must be used for major capital projects only, such as reconstruction of streets, curbs, and sidewalk within the Urban Renewal districts. The Agency considered expenditure of these funds to make improvements to streets in the Empire district.

## Jurisdictional Exchange Fund

The \$4.8 million in the Jurisdictional Exchange Fund (JE) can only be used to maintain the 23 lane miles of streets transferred to the City from ODOT in 2000. The streets are South Empire Blvd, Newmark Avenue, Ocean Blvd, Central Avenue, Anderson, Commercial, 6th Avenue and Coos River Highway. The City Charter further restricted the use of this resource whereby only the interest generated by the \$4.8 million (held in trust in its own interest bearing account) could be used for the repair and maintenance of the aforementioned streets. The interest has been used for maintenance and repayment of debt to Umpqua bank for the Newmark and Ocean Blvd project several years ago. During the recession the interest was insufficient to make the debt service payments and the City's General Fund made the debt service payments with the JE fund to repay the General Fund over time. With the increase in interest rates this last year there are sufficient funds to repay the City's General Fund the remaining debt in FYE 2019 and leave approximately \$155,000 by the end of FYE 2019 for maintenance. Staff recommends crack and slurry sealing be completed over the next several years on the JE streets.

### City of Coos Bay 2018-2019 Budget State Gas Tax Resources Fund 2

Actual 2015-16 254,853	Actual 2016-17 290,986	Council Adopted 2017-18 180,754	Acct. No. 02-000-300-0100	CARRYOVER BALANCE	Proposed 2018-19 185,000	Committee Approved 2018-19 185,000	Council Adopted 2018-19 185,000
28,386 960,772 989,158	(4,694) 980,309 975,615	975,000 975,000	02-000-340-0300 02-000-340-0800	REVENUE FROM OTHER AGENCIES Federal Grant State Gas Tax Total Revenue from Other Agencies	1,135,000 1,135,000	1,135,000 1,135,000	0 1,135,000 1,135,000
1,182 1,182	2,616 2,616	1,000 1,000	02-000-350-0100	USE OF MONEY AND PROPERTY Interest Total Use of Money & Property	3,000 3,000	3,000	3,000
36,553 215 36,768	47,634 0 47,634	10,000 0 10,000	02-000-380-0100 02-000-380-0600	OTHER INCOME Miscellaneous Revenue Equipment & Scrap Sales Total Other Income	10,000 0 10,000	10,000	10,000 0 10,000
292,517 0 292,517	349,664 52,243 401,907	300,000 0 300,000	02-000-390-0800 02-000-390-1500	TRANSFERS IN General Fund Insurance Proceeds Total Transfers	400,000 0 400,000	400,000 0 400,000	400,000 0 400,000
1,574,478	1,718,758	1,466,754		TOTAL GAS TAX FUND REVENUE	1,733,000	1,733,000	1,733,000

City of Coos Bay 2018-2019 Budget State Gas Tax Fund 2 Expenditures

		0 "		State Gas Tax Fund 2 Expenditures		2	0 "
		Council		Maintenance Department 320		Committee	Council
Actual	Actual	Adopted	Acct.		Proposed	Approved	Adopted
2015-16	2016-17	2017-18	No.	PERSONNEL SERVICES	2018-19	2018-19	2018-19
228,966	234,636	255,023	02-320-510-1001	Salaries	254,615	254,615	254,615
1,283	241	7,900	02-320-510-1002	Overtime	7,701	7,701	7,701
37,748	37,378	48,700	02-320-510-1003	P.E.R.S.	52,882	52,882	52,882
17,264	17,116	20,113	02-320-510-1004	Social Security	20,368	20,368	20,368
66,962	72,926	81,276	02-320-510-1005	Employee Insurance	94,799	94,799	94,799
0	0	5,851	02-320-510-1006	Unemployment	8,043	8,043	8,043
9,531	9,416	17,791	02-320-510-1007	Workers' Compensation	17,206	17,206	17,206
361,754	371,712	436,654		Total Personnel Services	455,614	455,614	455,614
				MATERIALS AND SERVICES			
584	823	1,500	02-320-520-2001	Meetings, Travel & Memberships	1,500	1,500	1,500
865	869	1,000	02-320-520-2004	Permits, Licenses, Fees	1,000	1,000	1,000
602	20	2,000	02-320-520-2005	Training	2,000	2,000	2,000
13,182	16,983	10,000	02-320-520-2101	Utilities	10,000	10,000	10,000
2,504	2,477	3,000	02-320-520-2102	Telephone	3,000	3,000	3,000
37,695	67,386	31,100	02-320-520-2108	Contractual	45,000	45,000	45,000
37,095 0	07,300	2,300	02-320-520-2108	Audit Fees	3,000	3,000	3,000
-							
18,362	20,592	22,000	02-320-520-2120	Insurance	22,000	22,000	22,000
56,634	42,453	50,000	02-320-520-2124	Traffic Signals	50,000	50,000	50,000
232,467	237,850	220,000	02-320-520-2125	Street Lights	230,000	230,000	230,000
14,709	14,888	18,000	02-320-520-2126	Street Lights-State Shared	18,000	18,000	18,000
1,521	2,825	4,100	02-320-520-2201	Uniform Allowance	4,100	4,100	4,100
1,161	2,791	1,200	02-320-520-2205	Office Supplies	1,500	1,500	1,500
0	0	2,000	02-320-520-2206	Postage	2,000	2,000	2,000
4,001	2,081	5,000	02-320-520-2213	Safety Supplies	5,000	5,000	5,000
36,124	35,572	80,000	02-320-520-2222	Traffic Safety Supplies	60,000	60,000	60,000
550	445	1,200	02-320-520-2225	Janitorial Supplies	1,500	1,500	1,500
10,135	9,896	20,000	02-320-520-2228	Petroleum Products	20,000	20,000	20,000
17,857	20,431	20,000	02-320-520-2231	Small Equipment	20,000	20,000	20,000
7,759	4,519	5,000	02-320-520-2231	Equipment Repairs	10,000	10,000	10,000
99,357	63,439	92,000	02-320-520-2307	Concrete, Asphalt & Gravel	217,500	217,500	217,500
9,256	12,701	15,000	02-320-520-2308	Automotive Parts	15,000	15,000	15,000
13,712	10,730	10,000	02-320-520-2309	Building & Plant Maintenance	10,000	10,000	10,000
25,235	10,344	20,000	02-320-520-2310	Streetscape Maintenance	20,000	20,000	20,000
21,693	22,443	30,000	02-320-520-2316	Heavy Equipment Parts	30,000	30,000	30,000
2,257	0	5,000	02-320-520-2500	Bad Debt Expense	5,000	5,000	5,000
628,221	602,558	671,400		Total Materials and Services	807,100	807,100	807,100
				CAPITAL OUTLAY			
0	53,243	10,000	02-320-530-3008	Vehicles	25,000	25,000	25,000
0	9,700	10,000	02-320-530-3023	Equipment	25,000	25,000	25,000
0	62,943	20,000		Total Capital Outlay	50,000	50,000	50,000
				TRANSFERS OUT			
292,517	349,664	300,000	02-320-550-5005	Transfer to Street Improvement Fund	400,000	400,000	400,000
1,000	5,000	5,000	02-320-550-5020	Transfer to Technology Reserve Fund	10,000	10,000	10,000
293,517	354,664	305,000		Total Transfers Out	410,000	410,000	410,000
0	0	33,700	02-320-560-6001	CONTINGENCY	10,286	10,286	10,286
290,986	326,880	0	02-320-560-6002	UNAPPROPRIATED ENDING FUND BALANCE	0	0	0
1,574,478	1,718,758	1,466,754		TOTAL GAS TAX EXPENDITURES	1,733,000	1,733,000	1,733,000
,- ,	, , , , , ,	,,			,,-	,,	,,-

## PUBLIC WORKS AND COMMUNITY DEVELOPMENT DEPARTMENT – WASTEWATER

### **Program Description**

Wastewater funds are used for the operation and maintenance of the City's sewer and storm water system. Operation of the City's sewer and storm water system is a public-private partnership between the City of Coos Bay and a contracted private operation and maintenance service provider. The contractor provides services to collect, treat, and discharge the City's wastewater as permitted through DEQ and EPA. The contractor cleans and repairs lines, catch basins (minor repairs within their contractual limit), inspects lines manually and using video equipment, performs limited dike maintenance, and flood control emergency work.

The City has responsibility for major repairs and replacement of the system due to age, condition, changing technology, DEQ mandates, and EPA mandates. Infrastructure includes 26 pump stations, approximately 90 miles of pipe, 2 wastewater treatment plants, and sludge disposal system. City staff maintains the Capital Improvements Plan and funding when determining priorities for maintenance and rehabilitation projects each year.

This budget includes a transfer to the Wastewater Improvement Fund to serve as a working capital fund. Industry standards and good fiscal management recommend 45 days of O&M expenses to be held in reserve. The funds transferred to the Revenue Fund will be used as debt service for loans used in the design and construction of the DEQ mandated projects. These include the construction of pump stations, new Plant No. 2, and sewer line projects. Funds are also set aside to purchase rolling stock.

This budget also includes a 6.4% rate increase for debt service of wastewater treatment and collections upgrades.

#### **Budgeted Departmental Personnel Expenses**

Personnel related expenses for administration of the system within this budget are funded with wastewater revenues and reflect allocations for each wastewater division (admin, Plant 1, Plant 2, collections, and storm water). These include time allocated for: City Manager, Executive Assistant, Deputy Finance Director, Finance Director, Finance Asst., Intermediate Accountant, Accountant Tech, City Attorney, Public Works & Community Development Director; Wastewater Project Engineer, Resident Project Engineer, (2) Contracts Admin. Specialists, (2) Codes/Planning Specialists, Engineering Services Coordinator, Operations Supt., GIS Technician, Civil Engineering Tech., Operations Administrator, Lead Maint. Worker II, (3) Maint. Worker II's, and (2) Mechanic II's salary and associated benefit / employment costs. The allocation of personnel salaries charged to more than one department or fund can be found in the Appendix A & B at the end of this budget. Approximate FTE by allocation: 12.39 employees.

### City of Coos Bay 2018-2019 Budget Wastewater Resources Fund 3

				Wastewater Nesources Fund 5			
		Council				Committee	Council
Actua		Adopted	Acct.		Proposed	Approved	Adopted
2015-1	······································	2017-18	No.	····	2018-19	2018-19	2018-19
3,20	2,348 3,609,887	1,735,378	03-000-300-0100	CARRYOVER BALANCE	2,350,000	2,350,000	2,350,000
				REVENUE FROM OTHER AGENCIES (000)			
	0 31,936	0	03-000-340-0302	State Grant IFA 2 Y14002	0	0	0
65	1,445 346,800		03-000-340-2000	Charleston Sanitary District	336,000	336,000	336,000
	1,511 65,901	48,000	03-000-340-2100	Bunker Hill Sanitary District	48,000	48,000	48,000
	5,956 444,637			Total Revenue from other Agencies	384,000	384,000	384,000
				USE OF MONEY AND PROPERTY			
1.	1,114 20,715	9,000	03-000-350-0100	Interest	9,000	9,000	9,000
	4,114 20,715 20,715		00 000 000 0100	Total Use of Money & Property	9,000	9,000	9,000
·		3,000		rotal coo of money ar reporty	5,555	0,000	0,000
				CHARGES FOR CURRENT SERVICES			
	5,680 6,770	4,000	03-000-360-1200	Sewer Permits/Connection Fees	6,000	6,000	6,000
5,49	9,351 5,382,883	5,639,200	03-000-360-1400	Sewer Use Fees	6,000,108	6,000,108	6,000,108
	5,373 5,877	2,200	03-000-360-1600	R.V. Dump Fees	4,000	4,000	4,000
3	9,671 53,490	45,000	03-000-360-1700	Alum Sludge Disposal Payments	45,000	45,000	45,000
5,55	1,075 5,449,019	5,690,400		Total Charges for Current Services	6,055,108	6,055,108	6,055,108
				OTHER INCOME			
7	6,441 43,044	0	03-000-380-0100	Miscellaneous Revenue	0	0	0
	3,967 74,950		03-000-380-0401	Loan Proceeds IFA 2	75,000	75,000	75,000
	1,852 0		03-000-380-0600	Equipment & Scrap Sales	0	0	0
10	7,260 117,994	127,908		Total Other Income	75,000	75,000	75,000
				TRANSFERS IN			
	0 0	725,000	03-000-390-0900	Transfer from Revenue Bond Fund	725,000	725,000	725,000
-	0 0		22 000 000 0000	Total Transfers In	725,000	725,000	725,000
				TOTAL WASTEWATER REVENUE	0.500.400	0.500.400	0.500.400
9,63	0,753 9,642,252	8,671,686		TOTAL WASTEWATER REVENUE	9,598,108	9,598,108	9,598,108

## City of Coos Bay 2018-2019 Budget Wastewater Expenditures Fund 3 Administration Department 350

		Council		•		Committee	Council
Actual	Actual	Adopted	Acct.		Proposed	Approved	Adopted
2015-16	2016-17	2017-18	No.		2018-19	2018-19	2018-19
***************************************		***************************************		PERSONNEL SERVICES			
81,11	5 92,019	105,304	03-350-510-1001	Salaries	111,682	111,682	111,682
	0	1,113	03-350-510-1002	Overtime	1,204	1,204	1,204
16,03	7 16,971	26,599	03-350-510-1003	P.E.R.S.	29,790	29,790	29,790
5,79	3 6,495	8,198	03-350-510-1004	Social Security	9,120	9,120	9,120
18,74	3 23,026	35,665	03-350-510-1005	Employee Insurance	37,590	37,590	37,590
	0	1,953	03-350-510-1006	Unemployment	1,965	1,965	1,965
16,26	2,133	0	03-350-510-1009	Comp. Absences/Vacation Accrual	0	0	0
20	212	422	03-350-510-1007	Workers' Compensation	452	452	452
138,15	2 140,856	179,254		Total Personnel Services	191,803	191,803	191,803
				MATERIALS AND SERVICES			
28	5 0	1,000	03-350-520-2105	Advertising	1,000	1,000	1,000
93	5 1,106	4,000	03-350-520-2108	Contractual	4,000	4,000	4,000
68,75	68,758	75,000	03-350-520-2127	Collection, Merchant, Bad Debt Expense	75,000	75,000	75,000
1,49	9 0	0	03-350-520-2500	Bad Debt Expense	500	500	500
	0	418,808	03-350-520-2600	W/W Environmental Insurance Reserve	438,808	438,808	438,808
71,47	69,864	498,808		Total Materials and Services	519,308	519,308	519,308
				TRANSFERS OUT			
1,650,43	3 1,553,823	1,450,769	03-350-550-5005	Transfer to WW Improvement Fund	1,559,817	1,559,817	1,559,817
931,26	7 900,000	851,389	03-350-550-5009	Transfer to Revenue Bond Fund	1,484,817	1,484,817	1,484,817
6,50	25,000	25,000	03-350-550-5020	Transfer to Technology Reserve Fund	25,000	25,000	25,000
2,588,20	2,478,823	2,327,158		Total Transfers Out	3,069,634	3,069,634	3,069,634
				CONTINGENCY			
	0	1,454,634	03-350-560-6001	Contingency (DEQ debt coverage reg \$1,267,014)	1,406,033	1,406,033	1,406,033
	0	1,454,634		Total Contingency	1,406,033	1,406,033	1,406,033
2,797,82	3 2,689,543	4,459,854		TOTAL WW ADMINISTRATION	5,186,778	5,186,778	5,186,778

## City of Coos Bay 2018-2019 Budget Wastewater Expenditures Fund 3 Plant 1 Department 351

			Council				Committee	Council
	Actual	Actual	Adopted	Acct.		Proposed	Approved	Adopted
2	015-16	2016-17	2017-18	No.		2018-19	2018-19	2018-19
					PERSONNEL SERVICES			
	130,164	138,383	153,468	03-351-510-1001	Salaries	158,539	158,539	158,539
	0	0	1,283	03-351-510-1002	Overtime	1,289	1,289	1,289
	22,335	23,887	32,741	03-351-510-1003	P.E.R.S.	35,496	35,496	35,496
	9,545	10,093	11,869	03-351-510-1004	Social Security	12,776	12,776	12,776
	27,715	31,149	43,790	03-351-510-1005	Employee Insurance	44,009	44,009	44,009
	0	0	8,608	03-351-510-1006	Unemployment	4,406	4,406	4,406
	995	1,021	1,805	03-351-510-1007	Workers' Compensation	1,870	1,870	1,870
	190,755	204,533	253,564		Total Personnel Services	258,385	258,385	258,385
					MATERIALS AND SERVICES			
	786	509	1,000	03-351-520-2001	Meetings, Travel & Memberships	1,000	1,000	1,000
	19,513	12,724	30,000	03-351-520-2004	Permits, Licenses & Fees	30,000	30,000	30,000
	0	1,341	231,187	03-351-520-2101	Utilities	85,000	85,000	85,000
	10,967	11,962	51,400	03-351-520-2108	Contractual	51,400	51,400	51,400
	0	0	7,900	03-351-520-2113	Audit Fees	7,900	7,900	7,900
	23,881	23,741	26,000	03-351-520-2120	Insurance	26,000	26,000	26,000
	784,221	784,221	594,521	03-351-520-2131	OMI Contract	675,000	675,000	675,000
	0	70	0	03-351-520-2205	Office Supplies	0	0	0
	0	0	2,600	03-351-520-2206	Postage	2,600	2,600	2,600
	0	16,285	0	03-351-520-2303	Equipment Repairs	0	0	0
	4,411	6,278	4,700	03-351-520-2308	Automotive Parts	4,700	4,700	4,700
	10,082	14,752	12,000	03-351-520-2316	Heavy Equipment	14,000	14,000	14,000
	0	0	30,000	03-351-520-2317	Equipment Parts & Maintenance	80,000	80,000	80,000
	853,860	871,883	991,308		Total Materials and Services	977,600	977,600	977,600
	1,044,616	1,076,415	1,244,872		TOTAL PLANT 1 EXPENDITURES	1,235,985	1,235,985	1,235,985

## City of Coos Bay 2018-2019 Budget Wastewater Expenditures Fund 3 Plant 2 Department 352

		Council				Committee	Council
Actual	Actual	Adopted	Acct.		Proposed	Approved	Adopted
2015-16	2016-17	2017-18	No.		2018-19	2018-19	2018-19
				PERSONNEL SERVICES			
173,925	245,504	283,511	03-352-510-1001	Salaries	299,320	299,320	299,320
0	0	1,521	03-352-510-1002	Overtime	1,565	1,565	1,565
25,766	37,504	65,533	03-352-510-1003	P.E.R.S.	71,540	71,540	71,540
12,804	18,090	21,843	03-352-510-1004	Social Security	23,701	23,701	23,701
36,656	54,275	71,138	03-352-510-1005	Employee Insurance	72,641	72,641	72,641
0	0	16,386	03-352-510-1006	Unemployment	11,180	11,180	11,180
1,653	2,319	4,522	03-352-510-1007	Workers' Compensation	3,713	3,713	3,713
250,803	357,692	464,454		Total Personnel Services	483,660	483,660	483,660
				MATERIALS AND SERVICES			
787	569	2,000	03-352-520-2001	Meetings, Travel & Memberships	2,000	2,000	2,000
11,712	12,193	25,000	03-352-520-2004	Permits, Licenses & Fees	25,000	25,000	25,000
0	1,331	176,786	03-352-520-2101	Utilities	100,000	100,000	100,000
8,441	26,305	41,400	03-352-520-2108	Contractual	41,400	41,400	41,400
0	0	7,900	03-352-520-2113	Audit Fees	7,900	7,900	7,900
15,103	17,431	17,000	03-352-520-2120	Insurance	20,000	20,000	20,000
598,485	598,485	453,713	03-352-520-2131	OMI Contract	490,000	490,000	490,000
0	0	2,600	03-352-520-2206	Postage	2,600	2,600	2,600
0	7,000	0	03-352-520-2303	Equipment Repairs	0	0	0
4,786	6,682	4,700	03-352-520-2308	Automotive Parts	4,700	4,700	4,700
2,891	4,266	5,000	03-352-520-2316	Heavy Equipment	5,000	5,000	5,000
0	0	30,000	03-352-520-2317	Equipment Parts & Maintenance	30,000	30,000	30,000
642,204	674,262	766,099		Total Materials and Services	728,600	728,600	728,600
893,007	1,031,954	1,230,553		TOTAL PLANT 2 EXPENDITURES	1,212,260	1,212,260	1,212,260

### City of Coos Bay 2018-2019 Budget Wastewater Expenditures Fund 3 Collection Systems/Sanitary Department 353

		Council				Committee	Council
Actual	Actual	Adopted	Acct.		Proposed	Approved	Adopted
2015-16	2016-17	2017-18	No.		2018-19	2018-19	2018-19
				PERSONNEL SERVICES			
177,601	186,387	198,728	03-353-510-1001	Salaries	205,766	205,766	205,766
0	0	2,200	03-353-510-1002	Overtime	2,242	2,242	2,242
29,412	30,945	40,200	03-353-510-1003	P.E.R.S.	43,285	43,285	43,285
13,053	13,640	15,401	03-353-510-1004	Social Security	16,459	16,459	16,459
40,302	44,636	58,182	03-353-510-1005	Employee Insurance	58,692	58,692	58,692
0	0	8,782	03-353-510-1006	Unemployment	4,580	4,580	4,580
1,764	1,797	2,970	03-353-510-1007	Workers' Compensation	3,061	3,061	3,061
262,132	277,406	326,463		Total Personnel Services	334,085	334,085	334,085
				MATERIALS AND SERVICES			
588	602	1,000	03-353-520-2001	Meetings, Travel & Memberships	1,000	1,000	1,000
374	5,617	2,000	03-353-520-2004	Permits, Licenses & Fees	2,000	2,000	2,000
0	919	146,426	03-353-520-2101	Utilities	135,000	135,000	135,000
6,792	24,484	76,400	03-353-520-2108	Contractual	76,400	76,400	76,400
0	0	7,900	03-353-520-2113	Audit Fees	7,900	7,900	7,900
2,075	86,312	50,000	03-353-520-2110	Emergency Repairs	50,000	50,000	50,000
17,221	23,176	20,000	03-353-520-2120	Insurance	20,000	20,000	20,000
495,298	495,297	375,487	03-353-520-2131	OMI Contract	430,000	430,000	430,000
0	0	2,600	03-353-520-2206	Postage	2,600	2,600	2,600
988	990	3,000	03-353-520-2228	Petroleum Products	3,000	3,000	3,000
36,538	34,355	25,000	03-353-520-2308	Automotive Parts	25,000	25,000	25,000
15,833	23,640	25,000	03-353-520-2316	Heavy Equipment parts	25,000	25,000	25,000
2,066	13,222	50,000	03-353-520-2317	Equipment Parts & Maintenance	200,000	200,000	200,000
577,774	708,615	784,813		Total Materials and Services	977,900	977,900	977,900
839,906	986,021	1,111,276		TOTAL COLLECTIONS EXPENDITURES	1,311,985	1,311,985	1,311,985

### City of Coos Bay 2018-2019 Budget Wastewater Expenditures Fund 3 Collection/Stormwater Department 355

Actual 2015-16	Actual 2016-17	Council Adopted 2017-18	Acct. No.	·	Proposed 2018-19	Committee Approved 2018-19	Council Adopted 2018-19
				PERSONNEL SERVICES	***************************************		
158,097	166,931	182,406	03-355-510-1001	Salaries	184,639	184,639	184,639
277	0	2,878	03-355-510-1002	Overtime	2,775	2,775	2,775
27,094	28,309	37,954	03-355-510-1003	P.E.R.S.	40,938	40,938	40,938
11,725	12,141	14,205	03-355-510-1004	Social Security	14,798	14,798	14,798
37,203	41,158	52,654	03-355-510-1005	Employee Insurance	56,534	56,534	56,534
0	0	8,201	03-355-510-1006	Unemployment	5,442	5,442	5,442
3,030	3,010	5,734	03-355-510-1007	Workers' Compensation	5,577	5,577	5,577
237,427	251,549	304,032		Total Personnel Services	310,703	310,703	310,703
				MATERIALS AND SERVICES			
180	579	2,000	03-355-520-2001	Meetings, Travel & Memberships	2,000	2,000	2,000
374	369	3,000	03-355-520-2004	Permits, Licenses & Fees	3,000	3,000	3,000
0	1,189	54,891	03-355-520-2101	Utilities	10,000	10,000	10,000
1,833	2,792	26,400	03-355-520-2108	Contractual	26,400	26,400	26,400
0	0	7,900	03-355-520-2113	Audit Fees	7,900	7,900	7,900
290	32,965	50,000	03-355-520-2110	Emergency Repairs	50,000	50,000	50,000
9,095	14,170	12,000	03-355-520-2120	Insurance	12,000	12,000	12,000
185,737	185,737	140,808	03-355-520-2131	OMI Contract	155,000	155,000	155,000
0	0	2,600	03-355-520-2206	Postage	2,600	2,600	2,600
5,452	6,247	5,500	03-355-520-2228	Petroleum Products	5,500	5,500	5,500
675	304	2,000	03-355-520-2308	Automotive Parts	2,000	2,000	2,000
4,380	9,190	4,000	03-355-520-2316	Heavy Equipment parts	4,000	4,000	4,000
66	0	10,000	03-355-520-2317	Equipment Parts & Maintenance	60,000	60,000	60,000
208,082	253,542	321,099		Total Materials & Services	340,400	340,400	340,400
445,509	505,091	625,131		TOTAL COLL./STORMWATER EXPEND.	651,103	651,103	651,103
3,609,887	3,353,228	0	03-355-560-6002	UNAPPROPRIATED ENDING FUND BALANCE	0	0	0
9,630,753	9,642,252	8,671,686		TOTAL WASTEWATER EXPENSE	9,598,108	9,598,108	9,598,108

# HOTEL/MOTEL TAX FUND

### **Background**

The City of Coos Bay established the transient room tax with the enactment of Ordinance No. 2663 in 1976 (Chapter 3.55 in our municipal code). The tax is imposed on lodging businesses intended for occupancy of 30 days or less such as hotels/motels, bed and breakfast, RV parks, and vacation rentals. The current tax imposed is 7%, and it is paid to the City in quarterly payments. There is 2/7 of the gross receipts used to help fund the Visitor and Convention Bureau.

### **Program Description**

The Hotel/Motel Tax Fund is used to fund a variety of elements for the following tourist and cultural organizations:

- Marshfield Sun Printing Museum
- Visitor Information Center
- Community Events and Promotion
- Coos Art Museum
- Visitor and Convention Bureau
- Historic Rail Museum
- Egyptian Theatre

These organizations are funded in part or wholly for maintenance of the facilities, operational expenses (utilities and capital improvements), and/or management agreements.

The Hotel/Motel Tax Fund is used for promotion of community events such as the 4<sup>th</sup> of July in Mingus Park, fireworks display, and purchase and replacement of Christmas decorations. Watering of flowers for the Downtown hanging baskets and Empire streetscape are also a part of this fund. The Coos Bay North Bend Visitor and Convention Bureau receives funding through this fund from the City of Coos Bay, City of North Bend, and the Coquille Indian Tribe.

To provide additional funding to promote the area's tourist industry, this budget includes a greater portion than previous years (50% of the receipts) to be forwarded to the Coos Bay North Bend Visitor Convention Bureau. To create this capacity, some expenses have been moved to other funds such as the General Fund Public Works & Community Development Parks.

### **Budgeted Departmental Personnel Expenses**

Related personnel expenses listed within this department budget reflects: 2% City Manager, 2% Finance and Deputy Finance Directors, 3% Finance Assistant, 4% Accounting Tech 1, 5% Intermediate Accountant, 5% Contracts Admin Specialist, 10% Operations Supt., 30% of (2) Lead Maintenance Worker II's, 18% of (3) Maint. Worker II's, 28% of (2) Maint. Worker II's, and 1% Mechanic salary and associated benefit / employment costs. The allocation of personnel salaries charged to more than one department or fund can be found in the Appendix A & B at the end of this budget.

Approximate FTE Allocation: 2.09 employees

### City of Coos Bay 2018-2019 Budget Hotel/Motel Tax Fund 5

					TIOLOGINIOCO TEXT UTO O			
			Council				Committee	Council
	Actual	Actual	Adopted	Acct.		Proposed	Approved	Adopted
	2015-16	2016-17	2017-18	No.	•••	2018-19	2018-19	2018-19
	127,648	253,422	138,464	05-000-300-0100	CARRYOVER BALANCE	90,000	90,000	90,000
					TAXES			
	466,332	450,419	421,429	05-000-311-0100	Hotel/Motel Tax - General	464,286	464,286	464,286
	185,582	180,063	168,571	05-000-311-0200	Hotel/Motel Tax - Visitor's & Convention Bureau	185,714	185,714	185,714
	651,914	630,482	590,000		Total Taxes	650,000	650,000	650,000
					USE OF MONEY AND PROPERTY			
	823	2,361	200	05-000-350-0100	Interest	2,500	2,500	2,500
	823	2,361	200		Total Use of Money and Property	2,500	2,500	2,500
					CURRENT SERVICES			
	9,445	8,330	8,000	05-000-360-0100	Visitors Center Revenue	8,500	8,500	8,500
	9,445	8,330	8,000		Total Current Services	8,500	8,500	8,500
					OTHER INCOME			
	4,565	12,359	3,000	05-000-380-0100	Miscellaneous Revenue	3,000	3,000	3,000
	0	0	0	05-000-380-0900	Refunds, Donations, Gifts	0	0	0
	4,565	12,359	3,000		Total Other Income	3,000	3,000	3,000
					TRANSFERS IN			
	50,000	0	0	05-000-390-0800	Transfer in from General Fund	0	0	0
	50,000	0	0		Total Transfers in	0	0	0
_	844,395	906,955	739,664		TOTAL HOTEL/MOTEL TAX REVENUE	754,000	754,000	754,000

### City of Coos Bay 2018-2019 Budget Hotel/Motel Tax Fund 5 Department 410

		Council				Committee	Council
Actual	Actual	Adopted	Acct.		Proposed	Approved	Adopted
2015-16	2016-17	2017-18	No.	PERSONNEL SERVICES	2018-19	2018-19	2018-19
98,846	101,410	113,176	05-410-510-1001	Salaries	116,083	116,083	116,083
1,547	1,084	5,304	05-410-510-1002	Overtime	5,236	5,236	5,236
16,503	17,332	23,069	05-410-510-1003	P.E.R.S.	23,984	23,984	23,984
7,517	7,520	9,075	05-410-510-1004	Social Security	9,505	9,505	9,505
31,802	33,515	42,295	05-410-510-1005	Employee Insurance	47,440	47,440	47,440
0	0	1,436	05-410-510-1006	Unemployment	3,078	3,078	3,078
5,143	5,106	9,457	05-410-510-1007	Workers' Compensation	9,206	9,206	9,206
161,358	165,968	203,812		Total Personnel Services	214,532	214,532	214,532
				MATERIALS AND SERVICES			
20,880	24,457	25,000	05-410-520-2101	Tourism related - dock utilities	25,000	25,000	25,000
7,968	6,486	17,600	05-410-520-2108	Contractual	10,000	10,000	10,000
0	0	1,200	05-410-520-2113	Audit Fees	1,200	1,200	1,200
10,535	10,311	20,000	05-410-520-2120	Insurance	12,000	12,000	12,000
16,278	18,255	22,000	05-410-520-2204	Community Events & Promotion	20,000	20,000	20,000
0	0	1,050	05-410-520-2206	Postage	1,050	1,050	1,050
5,282	4,875	4,875	05-410-520-2307	Historical Rail Museum	4,875	4,875	4,875
1,341	2,218	3,000	05-410-520-2308	Sun Building Maintenance	2,200	2,200	2,200
0	0	0	05-410-520-2311	Egyptian Theater	10,000	10,000	10,000
5,000	20,000	5,000	05-410-520-2410	Boat Building Center (Tall Ships)	0	5,000	5,000
185,582	180,063	166,000	05-410-520-2429	Visitors Convention Bureau (in and out)	325,000	325,000	325,000
31,308	11,150	108,000	05-410-520-2433	Special Projects (including Christmas Lights)	10,000	10,000	10,000
100,738	101,851	110,000	05-410-520-2434	Visitor Information Center	25,000	25,000	25,000
44,704	53,952	42,500	05-410-520-2435	Art Museum Management/Maintenance/Utilities	50,000	50,000	50,000
0	0	100	05-410-520-2500	Bad Debt Expense	0	0	0
429,615	433,618	526,325		Total Materials and Services	496,325	501,325	501,325
0	0	9,527	05-410-560-6001	CONTINGENCY	43,143	38,143	38,143
253,422	307,368	0_	05-410-560-6002	UNAPPROPRIATED ENDING FUND BALANCE	0	0	0
844,395	906,955	739,664		TOTAL HOTEL/MOTEL TAX EXPENSE	754,000	754,000	754,000

### LIBRARY

### **Mission Statement**

The Coos Bay Public Library connects our community to information in various forms, ensures equitable access to information and technology and provides opportunities for learning, cultural enrichment and improved quality of life.

### **Program Description**

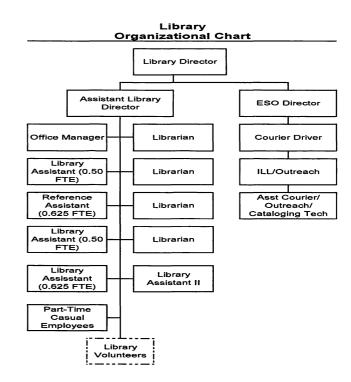
As a member of the Coos County Library Service District, the Coos Bay Public Library provides many services for the citizens of Coos Bay and the surrounding area with a state-designated service area of approximately 24,000 people. It serves as a popular materials library, research and information service, educational center, literacy facilitator, technology center, and provides a community forum.

Budget changes include monies for computer hardware and software in Contracted Services and Capital Funds.

### 2018/2019 Departmental Goals

- 1. Maximize capacity of current facility to meet community needs, and develop a plan for a new library that will provide a welcoming and well-functioning physical space for a wide range of community uses.
- 2. Support local and cultural expression; build the library's role in providing original cultural programming; and offer materials, services, and programs that stimulate curiosity and creativity.
- 3. Cultivate knowledge creation and lifelong learning for individuals from babies to seniors.

- 4. Ensure that Coos Bay residents are well connected to the information they need by utilizing efficient service technologies, providing reliable Internet access, offering library resources in a variety of digital formats, and providing training.
- 5. Provide opportunities for Coos Bay residents to improve their lives socially, economically, and professionally.
- 6. Increase awareness in all demographic groups of the wide variety of resources, services, and programs available through the Coos Bay Public Library to our community of library users.



### City of Coos Bay 2018-2019 Budget Library Fund 7

				Library Fund 7			
		Council				Committee	Council
Actual	Actual	Adopted	Acct.		Proposed	Approved	Adopted
2015-16	2016-17	2017-18	No.		2018-19	2018-19	2018-19
				CARRYOVER BALANCE			
682,709	811,902	602,252	07-000-300-0100	Carryover Balance - Regular	715,000	715,000	715,000
51,034	51,598	50,000	07-000-300-0200	Carryover Balance - Memorial/Board (Restricted)	0	0	0
733,743	863,500	652,252		Total Carryover Balance	715,000	715,000	715,000
				REVENUE FROM OTHER AGENCIES			
2,001	2,073	17,000	07-000-340-0300	State Library Grant	1,200	1,200	1,200
300	0	7,500	07-000-340-0301	Grants	7,500	7,500	7,500
0	2,000	2,500	07-000-340-0303	Federal Grants	2,500	2,500	2,500
1,091,923	1,061,321	1,000,000	07-000-340-0900	Library Tax Base	1,010,000	1,010,000	1,010,000
1,094,224	1,065,394	1,027,000		Total Revenue from other Agencies	1,021,200	1,021,200	1,021,200
				USE OF MONEY AND PROPERTY			
5,002	9,881	4,000	07-000-350-0100	Interest	6,000	6,000	6,000
1,400	2,575	1,000	07-000-350-1100	Auditorium Rental	2,000	2,000	2,000
6,402	12,456	5,000		Total Use of Money & Property	8,000	8,000	8,000
				CHARGES FOR CURRENT SERVICES			
8,129	7,968	6,000	07-000-360-0100	Copies	6,500	6,500	6,500
15,680	15,641	14,000	07-000-360-1800	Library Fees	14,200	14,200	14,200
23,809	23,609	20,000		Total Charges for Current Services	20,700	20,700	20,700
				OTHER INCOME			
0	799	0	07-000-380-0100	Miscellaneous	0	0	0
346	930	325	07-000-380-0400	Reimbursements	400	400	400
21,677	21,630	13,000	07-000-380-0900	Gifts & Donations	18,000	18,000	18,000
22,023	23,359	13,325		Total Other Income	18,400	18,400	18,400
1,880,201	1,988,318	1,717,577		TOTAL LIBRARY REVENUE	1,783,300	1,783,300	1,783,300

### City of Coos Bay 2018-2019 Budget Library Fund 7 Department 510

		Council		·		Committee	Council
Actual	Actual	Adopted	Acct.		Proposed	Approved	Adopted
2015-16	2016-17	2017-18	No.	•••	2018-19	2018-19	2018-19
				PERSONNEL SERVICES			
516,152	529,078	613,484	07-510-510-1001	Salaries	668,787	668,787	668,787
90,343	94,142	114,873	07-510-510-1003	P.E.R.S.	115,799	115,799	115,799
39,110	40,069	46,936	07-510-510-1004	Social Security	51,171	51,171	51,171
128,760	137,395	165,715	07-510-510-1005	Employee Insurance	205,917	205,917	205,917
0	105	16,150	07-510-510-1006	Unemployment	16,150	16,150	16,150
1,383	1,366	2,513	07-510-510-1007	Workers' Compensation	2,620	2,620	2,620
17	25	167	07-510-510-1008	Volunteer Worker's Compensation	162_	162	162
775,766	802,179	959,838		Total Personnel Services	1,060,606	1,060,606	1,060,606
				MATERIALS AND SERVICES			
5,604	6,856	4,200	07-510-520-2005	Training, Meetings, Travel, and Dues	8,000	8,000	8,000
40,298	39,535	40,500	07-510-520-2101	Utilities	42,000	42,000	42,000
3,352	3,641	3,200	07-510-520-2102	Telephone	13,200	13,200	13,200
1,077	1,288	1,500	07-510-520-2105	Advertising	8,000	8,000	8,000
6,500	22,638	46,000	07-510-520-2108	Contractual	12,000	12,000	12,000
18,423	20,485	21,000	07-510-520-2120	Insurance	21,000	21,000	21,000
5,215	6,555	5,200	07-510-520-2122	Duplicating	7,200	7,200	7,200
103	238	1,500	07-510-520-2123	Printing	3,000	3,000	3,000
2,027	1,892	2,000	07-510-520-2205	Office Supplies	2,200	2,200	2,200
1,870	2,496	2,000	07-510-520-2206	Postage	2,500	2,500	2,500
3,427	4,273	3,600	07-510-520-2225	Janitorial Supplies	4,400	4,400	4,400
0	0	0	07-510-520-2231	Small Equipment	33,000	33,000	33,000
254	1,111	16,000	07-510-520-2234	Library Grant Materials	11,200	11,200	11,200
11,393	12,575	12,000	07-510-520-2235	Library Supplies	14,000	14,000	14,000
66,232	68,040	70,000	07-510-520-2236	Library Books and Records	82,000	82,000	82,000
8,602	7,726	8,900	07-510-520-2237	Periodicals	8,500	8,500	8,500
115	170	200	07-510-520-2238	Microfilm	200	200	200
1,911	1,800	1,200	07-510-520-2239	State Aid to Children	2,100	2,100	2,100
4,652	4,782	5,000	07-510-520-2302	Office Equipment Rental	5,200	5,200	5,200
4,538	738	7,000	07-510-520-2303	Equipment Repairs/Replacement	7,000	7,000	7,000
4,546	11,626	14,000	07-510-520-2304	Equipment Maintenance Contracts	9,500	9,500	9,500
30,599	29,371	29,000	07-510-520-2309	Building & Grounds Maintenance	33,000	33,000	33,000
56	347	300	07-510-520-2406	Reimbursable	300	300	300
354	350	500	07-510-520-2424	Library Board	600	600	600
19,789	22,421	13,000	07-510-520-2450	Gifts, Donations & Memorials	18,000	18,000	18,000
240,935	270,954	307,800		Total Materials and Services	348,100	348,100	348,100
				CARITAL OLITIAY			
0	17,682	33,000	07-510-530-3001	CAPITAL OUTLAY Computer Hardware & Software	0	0	0
0	17,682	33,000	07 010 000 0001	Total Capital Outlay	0	0	0
0	0	416 020	07-510-560-6001	CONTINGENCY Contingency (Library Board Bosonya \$50,000)	274 504	374,594	274 504
0	0 -	416,939 416,939	07-010-000-0001	Contingency (Library Board Reserve \$50,000)  Total Contingency	374,594 374,594	374,594 374,594	374,594 374,594
U	U	410,939		Total Contingency	314,594	314,094	374,094
863,500	897,503	0	07-510-560-6002	UNAPPROPRIATED ENDING FUND BALANCE	0	0	0
1,880,201	1,988,318	1,717,577		TOTAL LIBRARY EXPENDITURES	1,783,300	1,783,300	1,783,300
1,000,201	1,300,310	1,117,011		TOTAL LIDITARY LAFLINDITURES	1,700,000	1,103,300	1,103,300

# PUBLIC WORKS AND COMMUNITY DEVELOPMENT DEPARTMENT – Building Codes

### **Program Description**

Building Codes is a subdivision of the Public Works and Community Development Department. The budget for Building Codes includes expenses for the administration of completing structural and mechanical inspections as well as carrying out the plan review program within the City of Coos Bay. By vote of the taxpayers, this budget is mandated to operate as an enterprise fund with the revenue from the permits fully supporting the related expenses. Personnel expenses are cost allocated for several personnel and paid for by this program for complete cost accounting.

The Building Codes Administrator serves as the City's Building Official and inspects and evaluates built-on-site and manufactured residential and commercial structures while they are being constructed, remodeled, or repaired. Inspections are done in areas of structural, mechanical, and fire/life safety thereby insuring compliance with the City's building codes. Construction plans are reviewed for code compliance, and permits are issued.

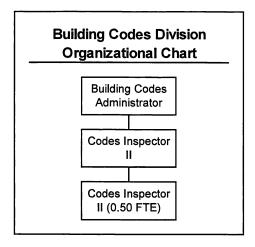
Building Codes is also responsible for implementing the City's dangerous and substandard building codes. Working with the City's Code Enforcement and the City Attorney, the City works with citizens to effectively mitigate issues arising from unsafe conditions.

Staff evaluates the current valuation tables used to base permit fees. This review is part of an ongoing monitoring process to ensure that Building Codes program operates as an enterprise fund and keeps pace with the changing economy of

the construction trade. Revisions were made to the evaluation tables this past budget year to compensate the increased cost of the department.

### **Budgeted Departmental Personnel Expenses**

Personnel related expenses listed within this budget reflects: 85% Building Codes Administrator; 100% Codes Inspector II (PT); 50% Codes Inspector II (FT), 50% of (2) Codes/Planning Specialists; 50% Code Enforcement Officer; 2% City Manager; 1% City Attorney; 2% of the Finance/Deputy Director, Finance Asst. and Intermediate Accountant; 1% Account Tech 1; 5% Public Works and Community Development Director; 10% Community Development Planning Administrator; and 1% of the Mechanic II's salary and associated benefit / employment costs. The allocation of personnel salaries charged to more than one department or fund can be found in the Appendix A & B at the end of this budget. Approximate FTE by allocation: 4.13 employees.



### City of Coos Bay 2018-2019 Budget Building Codes Fund 8

Actual 2015-16	Actual 2016-17	Council Adopted 2017-18	Acct. No.		Proposed 2018-19	Committee Approved 2018-19	Council Adopted 2018-19
 206,717	158,329	80,000	08-000-300-0100	CARRYOVER BALANCE	130,500	130,500	130,500
				LICENSES AND PERMITS			
69,923	119,336	105,850	08-000-330-0600	Plan Check Fees	135,000	135,000	135,000
84,190	143,889	153,105	08-000-330-0700	Building Permits	174,090	174,090	174,090
260	195	260	08-000-330-0800	Plumbing Permits	260	260	260
25,441	29,964	35,793	08-000-330-0900	Mechanical Permits	25,000	25,000	25,000
109	82	100	08-000-330-1000	Electrical Permits	100	100	100
704	528	500	08-000-330-1400	Mobile Home Permits	500	500	500
16,640	48,518	20,000	08-000-330-1500	Other Permits	15,000	15,000	15,000
 197,266	342,512	315,608		Total Licenses and Permits	349,950	349,950	349,950
				INTERGOVERNMENTAL REVENUE			
0	0	0	08-000-340-0600	Intergovernmental Revenue	50,000	50,000	50,000
 0	0	0		Total Use of Money & Property	50,000	50,000	50,000
				USE OF MONEY AND PROPERTY			
1,201	1,943	500	08-000-350-0100	Interest	1,500	1,500	1,500
 1,201	1,943	500		Total Use of Money & Property	1,500	1,500	1,500
				OTHER INCOME			
51	26	0	08-000-380-0100	Miscellaneous	0	0	0
0	0	0	08-000-380-0200	Cash Over/Short	0	0	0
 51	26	0		Total Other Income	0	0	0
				TRANSFERS IN			
0	0	0	08-000-390-0800	Loan from General Fund	0	0	0
0	0	0	08-000-390-0100	Transfer from Building Codes Reserve	0	0	0
 0	0	0		Total Transfers In	0	0	0
405,235	502,810	396,108		TOTAL BUILDING CODE REVENUE	531,950	531,950	531,950

### City of Coos Bay 2018-2019 Budget Building Codes Fund 8 Department 304

			Council				Committee	Council
	Actual	Actual	Adopted	Acct.		Proposed	Approved	Adopted
	2015-16	2016-17	2017-18	No.		2018-19	2018-19	2018-19
		•••••			PERSONNEL SERVICES		•••••••••••••••••••••••••••••••••••••••	
	143,728	172,465	195,304	08-304-510-1001	Salaries	255,674	255,674	255,674
	0	0	569	08-304-510-1002	Overtime	600	600	600
	30,901	33,333	52,367	08-304-510-1003	P.E.R.S.	61,142	61,142	61,142
	10,570	12,712	16,100	08-304-510-1004	Social Security	19,739	19,739	19,739
	28,138	37,047	65,887	08-304-510-1005	Employee Insurance	79,417	79,417	79,417
	0	708	71	08-304-510-1006	Unemployment	6,554	6,554	6,554
	1,267	1,584	3,196	08-304-510-1007	Workers' Compensation	4,014	4,014	4,014
	(1,601)	3,606	0	08-304-510-1009	Comp/Vacation Accruals	0	0	0
	213,003	261,456	333,494		Total Personnel Services	427,140	427,140	427,140
					MATERIAL C AND CERVICES			
	4.040	4 400	0.500	00 004 500 0004	MATERIALS AND SERVICES	5 000	5.000	5.000
	1,618	1,490	2,500	08-304-520-2001	Meetings, Travel & Memberships	5,000	5,000	5,000
	1,499	3,087	5,000	08-304-520-2005	Training	15,000	15,000	15,000
	474	1,426	2,039	08-304-520-2102	Telephone	2,053	2,053	2,053
	11,760	13,000	13,000	08-304-520-2104	Property/office lease	15,000	15,000	15,000
	63	0	200	08-304-520-2105	Advertising	200	200	200
	5,172	10,604	5,700	08-304-520-2108	Contractual	5,700	5,700	5,700
	0	0	750	08-304-520-2113	Audit Fees	750	750	750
	4,640	4,992	6,300	08-304-520-2120	Insurance	6,300	6,300	6,300
	43	122	250	08-304-520-2122	Duplicating	250	250	250
	90	58	250	08-304-520-2123	Printing	250	250	250
	2,246	3,610	2,500	08-304-520-2200	Merchant Fees	3,600	3,600	3,600
	201	748	800	08-304-520-2205	Office Supplies	1,200	1,200	1,200
	289	302	825	08-304-520-2206	Postage	500	500	500
	0	0	500	08-304-520-2216	Small Equipment	500	500	500
	0	31	500	08-304-520-2224	Data Processing Supplies	500	500	500
	431	574	500	08-304-520-2228	Petroleum Products	1,500	1,500	1,500
	0	0	250	08-304-520-2303	Equipment Repairs	250	250	250
_	76	960	750	08-304-520-2308	Automotive Parts	2,000	2,000	2,000
	28,603	41,004	42,614		Total Materials and Services	60,553	60,553	60,553
					CAPITAL OUTLAY			
	0	0	0	08-304-530-3008	Vehicles	18,284	18,284	18,284
_	0		0	00 00 1 000 0000	Total Capital Outlay	18.284	18,284	18,284
					, ,	,	•	•
					TRANSFERS OUT			
	5,300	6,000	6,000	08-304-550-5013	Transfer to Technology Fund	10,000	10,000	10,000
_	0	0	14,000	08-304-550-5035	Transfer to Major Capital Fund	0	0	0
	5,300	6,000	20,000		Total Transfers Out	10,000	10,000	10,000
_	0	0	0	08-304-560-6001	CONTINGENCY	15,973	15,973	15,973
_	158,329	194,350	0	08-304-560-6002	UNAPPROPRIATED ENDING FUND BALANCE	0	0	0
_	405,235	502,810	396,108		TOTAL BUILDING CODES	531,950	531,950	531,950

### City of Coos Bay 2018-2019 Budget 9-1-1 Tax Fund 10 Department 380

					Department 380			
			Council				Committee	Council
	Actual	Actual	Adopted	Acct.		Proposed	Approved	Adopted
	2015-16	2016-17	2017-18	No.	•••	2018-19	2018-19	2018-19
	102,694	73,566	37,146	10-000-300-0100	CARRYOVER BALANCE	40,000	40,000	40,000
					REVENUE FROM OTHER AGENCIES			
	80,352	82,915	85,401	10-000-340-1600	City of Coos Bay	85,900	85,900	85,900
	19,014	19,503	20,149	10-000-340-2000	City of Coquille (PSAP)	20,241	20,241	20,241
	76,954	76,793	78,002	10-000-340-2300	911 Contracts	79,452	79,452	79,452
	176,320	179,211	183,552		Total Revenue from Other Agencies	185,593	185,593	185,593
					USE OF MONEY AND PROPERTY			
	553	588	200	10-000-350-0100	Interest	500	500	500
	553	588	200		Total Use of Money and Property	500	500	500
					OTHER INCOME			
	253	0	0	10-000-380-0100	Miscellaneous	0	0	0
	253	0	0		Total Other Income	0	0	0
_	279,820	253,365	220,898		TOTAL 911 TAX REVENUE	226,093	226,093	226,093
					PERSONNEL SERVICES			
	131,048	129,995	110,876	10-380-510-1001	Salaries	114,857	114,857	114,857
	1,708	6,474	11,088	10-380-510-1002	Overtime	11,486	11,486	11,486
	25,091	26,466	23,880	10-380-510-1003	P.E.R.S.	24,718	24,718	24,718
	10,013	10,122	9,332	10-380-510-1004	Social Security	9,667	9,667	9,667
	19,152	22,645	39,214	10-380-510-1005	Employee Insurance	40,001	40,001	40,001
	0	0	1,000	10-380-510-1006	Unemployment	1,000	1,000	1,000
	326	306	475	10-380-510-1007	Worker's Compensation	475	475	475
	187,339	196,008	195,865		Total Personnel Services	202,204	202,204	202,204
					MATERIALS AND SERVICES			
	10,339	9,407	10,000	10-380-520-2102	Telephone	10,000	10,000	10,000
	8,577	7,689	15,033	10-380-520-2108	Contractual	13,889	13,889	13,889
	18,916	17,096	25,033		Total Materials and Services	23,889	23,889	23,889
_	0	0	0	10-380-560-6001	CONTINGENCY	0	0	0
	73,566	40,261	0	10-380-560-6002	UNAPPROPRIATED ENDING FUND BALANCE	0	0	0
_	279,820	253,365	220,898		TOTAL 9 1 1 TAX EXPENDITURES	226,093	226,093	226,093

## **GENERAL OBLIGATION AND REVENUE BOND FUNDS**

# **Program Description**

The General Obligation Bond Fund receives the property taxes specifically to fund debt service payments for general obligation bonds. The City of Coos Bay has only one general obligation bond - the 2009 Fire Station bond used to construct the new fire station located on Elrod. The property tax bond receipts received in excess of the amount of the debt service payments based upon the financing agreement can start to be remitted to pay down the principal.

Section 6 of the Bond Declaration of the financing agreement provides such payments may be made after June 1, 2019 with not less than 30 days prior notice to the bank of the intended date of principal only payments.

The Revenue Bond Fund receives the resources required to fund debt service payments for all other types of financing other than general obligation bonds. The following page details the loans and bonds requiring debt service payments. This fund also is a venue for paying the City of Coos Bay's portion of debt service obligations of the Coos Bay – North Bend Water Board. This fund also holds the Oregon Financing Infrastructure Authority and Department of Environmental Quality wastewater debt reserve to secure repayment of obligations.

### City of Coos Bay 2018-2019 Budget Bond and Coupon Redemption

Principal	Interest	Total		Series	Month	Day
					2017	
225,000	42,000	267,000	12	Wastewater IFA 1 Series 2012 (est 2027 mature)	December	1
375,000	36,000	411,000	13	Wastewater IFA 2 Series 2013 (est 2028 mature)	December	1
4,900	3,900	8,800	2	Water 2005-OECDD 6/2005 (12/29 mature)	December	1
385,000	25,000	410,000	16	Refunding Water Series 2016 (12/24 mature)	December	1
0	82,000	82,000	4	Fire Station 4/2009 (6/28 mature)	December	1
60,000	2,400	62,400	9	City Hall Seismic Loan from URA (12/21 mature)	December	1
216,000	135,000	351,000	8	Water IFA Series 2010 (12/32 mature)	December	1
65,100	3,100	68,200	10	Wastewater Land Purchase 11/12 (12/20 mature)	December	1
458,000	120,000	578,000	17	Wastewater DEQ SRF 1 R24000 2018	September	1
104,000	13,500	117,500	18	Wastewater DEQ SO SRF 2 R24001 2021	December	1
20,000	2,300	22,300	14	Water Board OTIB ODOT Loan 3/2016 (3/26 mature)	September 2018	30
20,000	2,100	22.100	14	Water Board OTIB ODOT Loan 3/2016 (3/26 mature)	March	31
26,000	2,100	28,100	10	Wastewater Land Purchase 11/12 (12/20 mature)	June	1
8,460,000	120,000	8,580,000	17	Wastewater DEQ SRF 1 R24000	June	1
1 0	12,000	12,000	18	Wastewater DEQ SO SRF 2 R24001	June	1
Ö	22,000	22,000	16	Refunding Water Series 2016 (12/24 mature)	June	1
734,892	82,000	816,892	4	Fire Station 4/2009 (6/28 mature)	June	1
0	42,000	42,000	12	Wastewater IFA 1 Series 2012 (est 2027 mature)	June	30
	35,000	35,000	13	Wastewater IFA 2 Series 2013 (est 2028 mature)	June	30
60,717	916	61,633	11	Jurisdictional Exchange Fund (39) Pay off 1 year early	August	1
11,214,609	783,316	11,997,925	TOTAL		-	
			SI	JMMARY		
9,622,000	420,500	10,042,500		Wastewater Projects (12)	10,042	,500
91,100	5,200	96,300		Wastewater Land Purchase 11/12 (12/20 mature)	96	,300
60,000	2,400	62,400		City Hall Seismic Loan from URA (12/21 mature)	62	,400
40,000	4,400	44,400		Water Board OTIB ODOT Loan	44	,400
4,900	3,900	8,800		Water 2005-OECDD (12) (12/29 mature)	8	,800
216,000	135,000	351,000		Water IFA Series 2010 (12/32 mature)	351	,000
385,000	47,000	432,000		Refunding Water Series 2016 (12/24 mature)	432	,000
10,419,000	618,400	11,037,400		Total Fund 12		
60,717	916	61,633		Jurisdictional Exchange Fund (39) Pay off 1 year early	61	,633
734,892	164,000	898,892		Fire Station (11) 6/28 mature		,892
11,214,609	783,316	11,997,925	TOTAL	Annual De	ebt 11,997	,925

### City of Coos Bay 2018-2019 Budget General Obligation Bond Redemption Fund 11 Department 600

Actual 2015-16 295,646	Actual 2016-17 342,037	Council Adopted 2017-18 356,687	Acct. No. 11-000-300-0100	CARRYOVER BALANCE	Proposed 2018-19 381,741	Committee Approved 2018-19 381,741	Council Adopted 2018-19 381,741
502,717 28,958 531,674	501,715 23,880 525,595	450,000 20,000 470,000	11-000-310-0100 11-000-310-0200	PROPERTY TAXES Current Property Taxes Delinquent Property Taxes Total Property Taxes	492,151 20,000 512,151	492,151 20,000 512,151	492,151 20,000 512,151
3,267 3,267	6,058 6,058	1,000 1,000	11-000-350-0100	USE OF MONEY AND PROPERTY Interest Total Use of Money and Property	5,000 5,000	5,000 5,000	5,000 5,000
0 0 830,587	0 0 873,690	0 0 827,687	11-000-390-0800	TRANSFERS IN General Fund Total Transfers In TOTAL G.O. BOND FUND REVENUE	0 0 898,892	0 0 898,892	0 0 898,892
290,000 198,550 488,550	305,000 186,950 491,950	317,000 176,000 493,000	11-600-540-4003 11-600-540-4004	DEBT SERVICE Principal (Fire GO 2009) Plus extra principal 6/1/19 Interest (Fire GO 2009) Total Debt Service	734,892 164,000 898,892	734,892 164,000 898,892	734,892 164,000 898,892
0	0 0	0	11-600-550-5021	TRANSFERS OUT Transfer to Fire Station Total Transfers Out	0	0 0	0
0	0	334,687	11-600-560-6001	CONTINGENCY	0	0	0
342,037 830,587	381,740 873,690	827,687	11-600-560-6002	UNAPPROPRIATED ENDING FUND BALANCE TOTAL G.O. BOND EXPENDITURES	898,892	898,892	898,892

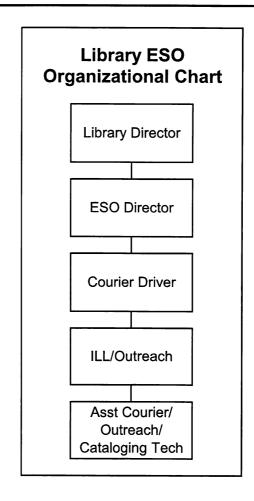
### City of Coos Bay 2018-2019 Budget Revenue Bond Fund 12 Department 610

Actual 2015-16	Actual 2016-17	Council Adopted 2017-18	Acct. No.		Proposed 2018-19	Committee Approved 2018-19	Council Adopted 2018-19
3,066,612	3,853,129	4,439,119	12-000-300-0100	CARRYOVER BALANCE REVENUE FROM OTHER AGENCIES	4,594,589	4,594,589	4,594,589
810,587	752,935	833,600	12-000-340-1100	Water Board Bond Payments	836,200	836,200	836,200
0	0	0	12-000-340-1200	Charleston Sanitary District	8,026,000	8,026,000	8,026,000
810,587	752,935	833,600		Total Revenue from Other Agencies	8,862,200	8,862,200	8,862,200
0	0	0	12-000-350-0100	USE OF MONEY AND PROPERTY Interest	0	0	0
	0	0	12-000-350-0100	Total Use of Money and Property	0		0
O	O	0		, , ,	O	O	O .
64,200	66,447	63.000	12-000-390-2000	TRANSFERS IN Transfer from General Fund for CH Seismic Loan	62,400	62,400	62,400
931,267	900,000	851,389	12-000-390-0900	Transfer from WW Fund	1,484,817	1,484,817	1,484,817
0	0	0	12-000-390-1000	Transfer from WW Improvement Fund	0	0	0
995,467	966,447	914,389		Total Transfers In	1,547,217	1,547,217	1,547,217
4,872,666	5,572,510	6,187,108		TOTAL REVENUE BOND REVENUE	15,004,006	15,004,006	15,004,006
				DEBT SERVICE			
304,165	319,372	376,600	12-610-540-4001	Principal OECDD CBNBWB	4,900	4,900	4,900
157,792	12,122	59,100	12-610-540-4002	Interest OECDD CBNBWB	3,900	3,900	3,900
194,407	201,016	208,000	12-610-540-4007	Principal CBNBWB IFA Series 2010	216,000	216,000	216,000
154,223	147,613	141,000	12-610-540-4008	Interest CBNBWB IFA Series 2010	135,000	135,000	135,000
65,000	64,837	65,100	12-610-540-4009	Principal WW Land Purchase 2012	91,100	91,100	91,100
10,405	8,450	7,200	12-610-540-4010	Interest WW Land Purchases 2012	5,200	5,200	5,200
0	0	179,000	12-610-540-4011	Principal WW Series IFA 1 2012	225,000	225,000	225,000
51,819	61,195	84,000	12-610-540-4012	Interest WW Series IFA 1 2012	84,000	84,000	84,000
0	0	320,000	12-610-540-4013	Principal WW Series IFA 2 2013	375,000	375,000	375,000
17,527	24,057	71,000	12-610-540-4014	Interest WW Series IFA 2 2013	71,000	71,000	71,000
60,000	60,000	60,000	12-610-540-4015	Principal City Hall Seismic Loan from URA 2011	60,000	60,000	60,000
4,200	3,600	3,000	12-610-540-4016	Interest City Hall Seismic Loan from URA 2011	2,400	2,400	2,400
0	37,834	44,000	12-610-540-4017	Principal CBNBWB OTIB ODOT 2016	40,000	40,000	40,000
0	5,468	4,900	12-610-540-4018	Interest CBNBWB OTIB ODOT 2016	4,400	4,400	4,400
0	0	0	12-610-540-4019	Principal 2016 JPM B06 Refi CBNBWB	385,000	385,000	385,000
0	32,356	0	12-610-540-4020	Interest 2016 JPM B06 Refi CBNBWB	47,000	47,000	47,000
0	0	918,000	12-610-540-4021	Wastewater DEQ SRF 1 R24000 Principal	8,918,000	8,918,000	8,918,000
0	0	240,000	12-610-540-4022	Wastewater DEQ SRF 1 R24000 Interest	240,000	240,000	240,000
0	0	104,000	12-610-540-4023	Wastewater DEQ SO SRF 2 R24001 Principal	104,000	104,000	104,000
0	0	24,500	12-610-540-4024	Wastewater DEQ SO SRF 2 R24001 Interest	25,500	25,500	25,500
1,019,538	977,921	2,909,400		Total Debt Service TRANSFERS OUT	11,037,400	11,037,400	11,037,400
0	0	725,000	12-610-550-5008	Transfer to Wastewater	725,000	725,000	725,000
0	0	725,000		Total Transfers Out	725,000	725,000	725,000
0	0	1,874,074	12-610-560-6001	CONTINGENCY Contingency WW (Series 2012 IFA 1 and 2013 IFA 2)	1,325,004	1,325,004	1,325,004
0	0	25,000	12-610-560-6004	Contingency WW Long Term DEQ SRF 1 & 2	1,262,968	1,262,968	1,262,968
	0	1,899,074	12-010-000-0004	Total Contingency	2,587,972	2,587,972	2,587,972
0	0	653,634	12-610-560-6005	DEQ SRF Revenue Loan Reserve	653,634	653,634	653,634
	0	653,634	12 010 000 0000	Total Reserve	653,634	653,634	653,634
3,853,129	4,594,589	000,004	12-610-560-6002	UNAPPROPRIATED ENDING FUND BALANCE	000,004	000,004	000,004
4,872,666	5,572,510	6,187,108	_ 1.1 300 0002	TOTAL REVENUE BOND EXPENSE	15,004,006	15,004,006	15,004,006
, ,	-,,	-,,		47	-,,	-,,	-,,-50

# LIBRARY - Extended Services Office

# **Extended Services Office**

The Extended Services Office of the Coos County Library Service District operates all the shared serves for the public libraries of the district including the courier van delivery service, online catalog, databases, outreach, and interlibrary loan. The ESO is funded solely through the library taxing district. The City of Coos Bay acts as the fiscal agent. In addition to the City of Coos Bay budget process, the budget is approved by the Coos Library Board and the Coos County Board of Commissioners.



## City of Coos Bay 2018-2019 Budget Coos County Library Service District Extended Services Office Fund 14

		C				C:	Carrail
A - ( I	A - t 1	Council	A 1		Decreased	Committee	Council
Actual	Actual	Adopted	Acct.		Proposed	Approved	Adopted
 2015-16	2016-17	2017-18	No.		2018-19	2018-19	2018-19
247,367	253,562	210,106	14-000-300-0100	CARRYOVER BALANCE	250,000	250,000	250,000
				TAXES			
499,143	0	0	14-000-310-0100	Property Taxes	0	0	0
 499,143	0	0		Total Taxes	0	0	0
				REVENUE FROM OTHER AGENCIES			
5,480	5,598	7,000	14-000-340-0300	State Library Grant	7,000	7,000	7,000
0,100	680,998	710,998	14-000-340-0900	ESO Library Tax Base	710,998	710,998	710,998
 5,480	686,596	717,998	14 000 040 0000	Total Revenue From Other Agencies	717,998	717,998	717,998
				·			
				USE OF MONEY AND PROPERTY			
 1,126	2,026	500	14-000-350-0100	Interest	2,000	2,000	2,000
1,126	2,026	500		Total Use of Money and Property	2,000	2,000	2,000
				OTHER REVENUE			
14,027	11,011	2,000	14-000-380-0100	Misc. Revenue	4,000	4,000	4,000
19,851	109	0	14-000-380-0400	Reimbursements/Fines	200	200	200
 33,878	11,121	2,000		Total Other Income	4,200	4,200	4,200
786,994	953,305	930,604		TOTAL LIBRARY CCLSD ESO REVENUE	974,198	974,198	974,198

### City of Coos Bay 2018-2019 Budget Coos County Library Service District Extended Services Office Fund 14 Department 615

		Council				Committee	Council
Actual	Actual	Adopted	Acct.		Proposed	Approved	Adopted
2015-16	2016-17	2017-18	No.	PERSONNEL SERVICES	2018-19	2018-19	2018-19
167,978	187,211	218,441	14-615-510-1001	Salaries	186,005	186,005	186,005
225	148	2,500	14-615-510-1002	Overtime	2,000	2,000	2,000
23,217	25,478	45,217	14-615-510-1003	P.E.R.S.	33,428	33,428	33,428
12,675	14,095	16,904	14-615-510-1004	Social Security	14,385	14,385	14,385
36,523	41,514	45,742	14-615-510-1005	Employee Insurance	83,076	83,076	83,076
0	0	18,500	14-615-510-1006	Unemployment	10,500	10,500	10,500
1,457	1,736	4,249	14-615-510-1007	Workers' Compensation	4,571	4,571	4,571
242,076	270,182	351,553		Total Personnel Services	333,965	333,965	333,965
				MATERIALS AND SERVICES			
0	0	0	14-615-520-2001	Training	9,495	9,495	9,495
2,701	7,250		14-615-520-2001	Meetings, Travel, Dues	9,495 1,705	9,495 1,705	9,495 1,705
1,654	1,595	5,000 2,000	14-615-520-2005	Telephone	2,000	2,000	2,000
1,654	75	2,000 500	14-615-520-2105	·	2,000 500	2,000 500	2,000 500
60,632	75 70,284	85,000	14-615-520-2108	Advertising Contractual	90,000	90,000	90,000
0,632	70,264	65,000 0	14-615-520-2113	Audit	5,000	5,000	5,000
13,284	16,110		14-615-520-2116		25,000	25,000	25,000
13,284 9,164	10,435	25,000 14,000	14-615-520-2116	Internet Insurance	25,000 14,000	25,000 14,000	25,000 14,000
9,164 264	10,435				14,000 500	14,000 500	
	112,705	500	14-615-520-2123 14-615-520-2131	Printing North Bend Services	0	0	500
85,647		130,000			300	300	0 300
0	0	300	14-615-520-2201	Uniform Allowance			
5,942	4,709	6,000	14-615-520-2205	Office Supplies	6,000	6,000	6,000
7,605 4,768	10,191	13,000 4,500	14-615-520-2206 14-615-520-2224	Postage Data Processing Supplies	13,000	13,000	13,000
	3,016			Petroleum Products	4,500	4,500	4,500
5,637 0	6,930 0	15,000	14-615-520-2228 14-615-520-2231		15,000 160,000	15,000 160,000	15,000 160,000
4,635	3,503	0 5.000	14-615-520-2236	Small Equipment Library Books & Records	29,000	29,000	29,000
		5,000	14-615-520-2239				
5,486 0	1,103 99	7,000 1.000	14-615-520-2239	State Grant (R2R) Equipment Repair	7,000 1,000	7,000 1,000	7,000 1,000
19,500	19,609	26,000	14-615-520-2304	Equip Maint. Contract	129,500	129,500	129,500
1,960	3,580	5,000	14-615-520-2308	Automotive Parts	7,000	7,000	7,000
19,851	3,580	,	14-615-520-2308		7,000 200	7,000 200	7,000 200
4,524	6,239	0 4,000	14-615-520-2450	Reimbursable CCLSD Project	9,000	9,000	9,000
253,429	277,432	348,800	14-613-320-2430	Total Materials and Services	529,700	529,700	529,700
255,429	211,402	540,000		Total Materials and Gervices	323,700	525,700	323,700
				CAPITAL OUTLAY			
0	0	0	14-615-530-3001	Computer Hardware/Software	0	0	0
33,043	0	175,251	14-615-530-3004	System Replacement	0	0	0
4,883	0	55,000	14-615-530-3008	Vehicles	40,000	40,000	40,000
37,926	0	230,251		Total Capital Outlay	40,000	40,000	40,000
0	0	0	14-615-560-6001	CONTINGENCY	70,533	70,533	70,533
050.500	405.001		44.045.500.0000	LINARDROODDIATED ENDING FUND DAI 1110F			
253,562	405,691	020.004	14-615-560-6002	UNAPPROPRIATED ENDING FUND BALANCE	074.400	0 074.400	074.400
786,994	953,305	930,604		TOTAL CCLSD ESO EXPENSE	974,198	974,198	974,198

### **CAPITAL IMPROVEMENT FUNDS**

#### STREET IMPROVEMENT FUND

This budget provides for improvements to City street infrastructure. Historically funds are carried over from year to year to accumulate enough funding to complete asphalt overlay projects over several areas as economically as possible. One of the revenue sources for this fund includes Surface Transportation Program (STP) dollars. These are Oregon Department of Transportation pass-through dollars from the Federal Government and will primarily be used for resurfacing and reconstruction of collector and arterial streets in the City. Another source of street repair funding is derived from the PacifiCorp franchise fee. Approximately 22% of the franchise fee collected goes into this fund. This revenue will be expended primarily on neighborhood and local street repairs as well as grant match for street repair projects.

#### PARKS IMPROVEMENT FUND

This budget provides for major upgrades and a venue for expenditure of donations specifically for the park system. The funds for park improvements come from a variety of sources: donations, grants, general fund, and bonds. This fund is used to accumulate donations for ongoing improvements in Choshi Gardens. Construction of projects proposed this year are grant dependent. Matching funds may be required for some grants, for example repair to the Topits Park bridge is also dependent upon the Major Capital Reserve Fund.

#### **BIKE/PEDESTRIAN PATH FUND**

This budget provides for improvements to the bike and pedestrian areas of the City. As required by law, one percent

of the funds received from the State gas tax revenue are setaside in this fund each year specifically for bike and pedestrian improvements in a designated right of way. The money in the fund need not be used in a specific year and can be carried over from year to year to build enough money to do a project. The money can also be used as a match to grants from the Oregon Department of Transportation to construct a largescale project.

#### SPECIAL IMPROVEMENT FUND

The budget provides for improvements to the sewer, storm water, or street infrastructure of the City through development of Local Improvement Districts. This fund has most recently been utilized for street asphalt overlays. These funds are used as loan funds to allow citizens to complete infrastructure projects that may not ever be prioritized by the City.

#### WASTEWATER IMPROVEMENT FUND

This budget provides for capital improvements to the City's wastewater system. Money from the Wastewater Resources (Fund 3) is transferred into this fund along with grant and loan proceeds for wastewater capital improvements. This year's budget includes the construction of Wastewater Treatment Plant #2, sewer line repairs at Mingus Park, pump station #16 design.

### City of Coos Bay 2018-2019 Budget Special Improvement (LID) Fund 15 Department 760

	Actual 2015-16	Actual 2016-17	Council Adopted 2017-18	Acct. No.		Proposed 2018-19	Committee Approved 2018-19	Council Adopted 2018-19
	140,615	145,551	145,551	15-000-300-0100	CARRYOVER BALANCE	147,000	147,000	147,000
					USE OF MONEY AND PROPERTY			
	930	1,616	100	15-000-350-0100	Interest	1,000	1,000	1,000
	930	1,616	100		Total Use of Money and Property	1,000	1,000	1,000
					SERVICES AND REPAYMENTS			
	0	0	0	15-000-370-0100	Principal Payments (District 98) LID 22nd St.	0	0	0
_	761	740	0	15-000-370-0200	Interest Payments (District 98) LID 22nd St.	0	0	0
-	761	740	0		District 98 Lien & Loan Repayment LID 22nd St.	0	0	0
	682	0	0	15-000-370-0300	Principal Payments (District 2009) LID Minnesota	0	0	0
	3,318	0	0	15-000-370-0400	Interest Payments (District 2009) LID Minnesota	0	0	0
	4,000	0	0		District 2009 Loan Repayment LID Minnesota	0	0	0
	1,222				Total Services and Repayments			
	0	0	0	15-000-380-0300	LID Deposit	0	0	0
-	0	0	0		Total Other Revenue	0	0	0
	146,306	147,907	145,651		TOTAL SPECIAL IMPROVEMENT (LID) REVENUE	148,000	148,000	148,000
					MATERIALS AND SERVICES			
	0	0	40,000	15-760-520-2108	Contractual	40,000	40,000	40,000
	0	0	40,000		Total Materials and Services	40,000	40,000	40,000
					CAPITAL OUTLAY			
	755	0	105,651	15-760-530-3102	Construction	108,000	108,000	108,000
	755	0	105,651		Total Capital Outlay	108,000	108,000	108,000
					TRANSFERS OUT			
	0	0	0	15-760-550-5010	Transfer to General Fund	0	0	0
	0	0	0		Total Transfers Out	0	0	0
_	0	0	0	15-760-560-6001	CONTINGENCY	0	0	0
	145,551	147,907	0	15-760-560-6002	UNAPPROPRIATED ENDING FUND BALANCE	0	0	0
	146,306	147,907	145,651		TOTAL SPECIAL IMPROVEMENT (LID) EXPENSE	148,000	148,000	148,000

### City of Coos Bay 2018-2019 Budget Street Improvement Fund 16 Department 710

	Actual 2015-16	Actual 2016-17	Council Adopted 2017-18	Acct. No.		Proposed 2018-19	Committee Approved 2018-19	Council Adopted 2018-19
	271	384,368	491,638	16-000-300-0100	CARRYOVER BALANCE	620,658	620,658	620,658
					REVENUE FROM OTHER AGENCIES			
	499,679	(80,793)	500,000	16-000-340-0300	Federal Grant	100,000	100,000	100,000
	0	0	1,000,000	16-000-340-1000	ODOT Grant	200,000	200,000	200,000
	317,321	0	923,794	16-000-340-1200	Surface Transportation Program Funds (STP)	199,000	199,000	199,000
	816,999	(80,793)	2,423,794		Total Revenue From Other Agencies	499,000	499,000	499,000
					USE OF MONEY AND PROPERTY			
	458	1,591	0	16-000-350-0100	Interest	0	0	0
	458	1,591	0		Total Use of Money and Property	0	0	0
					OTHER REVENUE			
	21,401	0	0	16-000-380-0100	Miscellaneous Revenue	0	0	0
	21,401	0	0		Total Other Income	0	0	0
					TRANSFERS IN			
	292,517	349,664	300,000	16-000-390-1001	Streets Fund Electricy Franchise Fee	400,000	400,000	400,000
	292,517	349,664	300,000		Total Transfers In	400,000	400,000	400,000
_	1,131,646	654,830	3,215,432		TOTAL STREET IMPROVEMENT REVENUE	1,519,658	1,519,658	1,519,658
					MATERIALS AND SERVICES			
	0	0	0	16-710-520-2108	Contractual	100,000	100,000	100,000
	0	0	0		Total Materials and Services	100,000	100,000	100,000
					CAPITAL OUTLAY			
	0	78,110	920,658	16-710-530-3101	Construction - Electricity Franchise Fees	1,020,658	1,020,658	1,020,658
	370,461	245	2,294,774	16-710-530-3102	Construction	399,000	399,000	399,000
	355,416	84,836	0	16-710-530-3103	Federally Funded Projects	0		
	21,401	0	0	16-710-530-3105	Ocean Blvd	0_	0	0
	747,278	163,191	3,215,432		Total Capital Outlay	1,419,658	1,419,658	1,419,658
_	384,368	491,638	0	16-710-560-6002	UNAPPROPRIATED ENDING FUND BALANCE	0	0	0_
	1,131,646	654,830	3,215,432		TOTAL STREET IMPROVEMENT EXPENSE	1,519,658	1,519,658	1,519,658

### City of Coos Bay 2018-2019 Budget Parks Improvement Fund 17

Actual 2015-16	Actual 2016-17	Council Adopted 2017-18	Acct. No.		Proposed 2018-19	Committee Approved 2018-19	Council Adopted 2018-19
				CARRYOVER BALANCE			
140,449	130,289	106,840	17-000-300-0100	Carryover Balance - Regular	0	0	0
1,193	1,193	3,000	17-000-300-0200	Carryover Balance - Choshi Gardens	3,000	3,000	3,000
141,642	131,482	109,840		Total Carryover Balance	3,000	3,000	3,000
				REVENUE - OTHER AGENCIES			
0	81,649	300,723	17-000-340-0300	Grants - State	85,000	85,000	85,000
0	0	215,000	17-000-340-0302	Grant - Dog Park	0	0	0
18,525	0	0	17-000-340-0303	FEMA Grant	0	0	0
0	0	420,000	17-000-340-0304	Grant - School District 9	0	0	0
0	0	200,000	17-000-340-0305	Grant - Empire Lakes Bridge Replacement	216,000	216,000	216,000
18,525	81,649	1,135,723		Total Revenue - Other Agencies	301,000	301,000	301,000
				USE OF MONEY AND PROPERTY			
872	1,316	50	17-000-350-0100	Interest	0	0	0
872	1,316	50	17 000 000 0100	Total Use of Money and Property	0	0	0
				OTHER REVENUE	_		_
0	0	0	17-000-380-0100	Miscellaneous	0	0	0
2,387	2,451	3,000	17-000-380-0900	Donations-Choshi Gardens	3,000	3,000	3,000
0	0	0	17-000-380-1000	Gifts and Donations other	36,000	36,000	36,000
2,387	2,451	3,000		Total Other Revenue	39,000	39,000	39,000
				TRANSFERS IN			
0	61,584	100,000	17-000-390-0850	Major Capital Fund	50,050	50,050	50,050
0	61,584	100,000		Total Transfers In	50,050	50,050	50,050
163,426	278,481	1,348,613		TOTAL PARKS IMPROVEMENT REVENUE	393,050	393,050	393,050

### City of Coos Bay 2018-2019 Budget Parks Improvement Fund 17 Department 720

		Council	_			Committee	Council
Actual 2015-16	Actual 2016-17	Adopted 2017-18	Acct. No.		Proposed 2018-19	Approved 2018-19	Adopted 2018-19
2010-10	2010-17	2017-16	INU.	MATERIALS AND SERVICES	2010-19	2010-19	2010-19
2,363	2,419	6,050	17-720-520-2108	Contractual	157,050	157,050	157,050
2,363	2,419	6,050		Total Materials and Services	157,050	157,050	157,050
				CAPITAL OUTLAY			
26,600	29,610	0	17-720-530-3102	Construction	0	0	0
2,981	96,256	328,000	17-720-530-3103	Mingus Park Pool	0	0	0
0	0	85,000	17-720-530-3104	Mingus Park /Boardwalk	0	0	0
0	0	200,000	17-720-530-3107	Empire Lakes Bridge Replacement	236,000	236,000	236,000
0	0	215,000	17-720-530-3108	Dog Park	0	0	0
0	0	420,000	17-720-530-3109	School District 9 Parks Grant	0	0	0
0	0	37,723	17-720-530-3110	Boat Ramps	0	0	0
0	0	0	17-720-530-3116	Skateboard Park	0	0	0
0	0	0	17-720-530-3117	Parks Master Plan	0	0	0
29,581	125,866	1,285,723		Total Capital Outlay	236,000	236,000	236,000
				TRANSFERS OUT			
0	0	0	17-720-550-5035	Major Capital Fund	0_	0	0
0	0	0		Total Transfers Out	0	0	0
0	0	56,840	17-720-560-6001	CONTINGENCY	0	0	0
131,482	150,197	0	17-720-560-6002	UNAPPROPRIATED ENDING FUND BALANCE	0	0	0
163,426	278,481	1,348,613		TOTAL PARKS IMPROVEMENT EXPENSE	393,050	393,050	393,050

#### City of Coos Bay 2018-2019 Budget Bike/Pedestrian Path Fund 18 Department 730

Actual Actual	Council Adopted Acct.		Proposed	Committee Approved	Council Adopted
2015-16 2016-17	2017-18 No.	CARRYOVER BALANCE	2018-19	2018-19	2018-19
42,229 49,678	57,678 18-000-300-010		69,000	69,000	69,000
		REVENUE - OTHER AGENCIES			
0 0	0 18-000-340-030	00 State Grant	50,000	50,000	50,000
9,705 9,902	9,750 18-000-340-080	00 State Gas Tax	11,350	11,350	11,350
9,705 9,902	9,750	Total Revenue - Other Agencies	61,350	61,350	61,350
		USE OF MONEY AND PROPERTY			
290 595	200 18-000-350-010		500	500	500
290 595	200	Total Use of Money and Property	500	500	500
		OTHER REVENUE			
00	<u> </u>		0	0	0
0 0	0	Total Other Revenue	0	0	0
		TRANSFERS IN			
0 0	0 18-000-390-100		0	0	0
0 0	<u> </u>		0	0	0
0 0 52,223 60,176	<u>0</u> 67,628	Total Transfers In TOTAL BIKE/PED REVENUE	130,850	130,850	0 130,850
52,225 60,176	07,020	TOTAL BIRE/PED REVENUE	130,630	130,630	130,830
		CAPITAL OUTLAY			
2,545 0	67,628 18-730-530-310		130,850	130,850	130,850
2,545 0	67,628	Total Capital Outlay	130,850	130,850	130,850
0	0 18-730-560-600	1 CONTINGENCY	0	0	0
49,678 60,176	0 18-730-560-600	2 UNAPPROPRIATED ENDING FUND BALANCE	0	0	0
52,223 60,176	67,628	TOTAL BIKE/PED EXPENDITURES	130,850	130,850	130,850

### City of Coos Bay 2018-2019 Budget Transportation SDC Fund 19 Department 760

					Department 700			
	Actual 2015-16	Actual 2016-17	Council Adopted 2017-18	Acct. No.		Proposed 2018-19	Committee Approved 2018-19	Council Adopted 2018-19
•••					CARRYOVER BALANCE			
	12,162	12,242	12,333	19-000-300-0100	Carryover-Improvement Fee	12,580	12,580	12,580
	1,758	1,770	1,783	19-000-300-0200	Carryover-Reimbursement Fee	1,819	1,819	1,819
	733	737	743	19-000-300-0300	Carryover-Compliance Fee	758	758	758
	14,654	14,749	14,859		Total Carryover Balance	15,157	15,157	15,157
					USE OF MONEY AND PROPERTY			
	79	135	92	19-000-350-0102	Interest-Improvement Fee	216	216	216
	11	20	13	19-000-350-0103	Interest-Reimbursement Fee	31	31	31
	5	8	6	19-000-350-0104	Interest-Compliance Fee	13	13	13
	95	163	111		Total Use of Money and Property	260	260	260
-	14,749	14,912	14,970		TOTAL TRANSPORTATION SDC REVENUE	15,417	15,417	15,417
					CARITAL OUTLAY			
	0	0	40.405	40 700 500 0400	CAPITAL OUTLAY	40.700	40.700	40.700
	0	0	12,425	19-760-530-3102	Construction-Improvement Fee	12,796	12,796	12,796
	0	0	1,796	19-760-530-3103	Construction-Reimbursement Fee	1,850	1,850	1,850
_		0	749	19-760-530-3104	Construction-Compliance Fee	771	771	771
	0	0	14,970		Total Capital Outlay	15,417	15,417	15,417
					TRANSFERS			
_	0	0	0	19-760-550-5001	Transfer to Bike Improvement Fund	0	0	0
	0	0	0		Total Transfers	0	0	0
_	0	0	0	19-760-560-6005	RESERVE FOR FUTURE EXPENDITURES	0	0	0
_	14,749	14,912	0	19-760-560-6002	UNAPPROPRIATED ENDING FUND BALANCE	0	0	0
_	14,749	14,912	14,970		TOTAL TRANSPORTATION SDC EXPENSE	15,417	15,417	15,417

### City of Coos Bay 2018-2019 Budget Wastewater SDC Fund 20

		Council	• .			Committee	Council
Actual	Actual	Adopted	Acct.		Proposed	Approved	Adopted
2015-16	2016-17	2017-18	No.	CARRYOVER BALANCE	2018-19	2018-19	2018-19
12,865	12,948	13,045	20-000-300-0100	Carryover-Treatment Improvement Fee	13,307	13,307	13,307
12,854		13,045	20-000-300-0100	Carryover-Treatment Reimbursement Fee	13,296	13,296	13,296
1,285		1,303	20-000-300-0200	Carryover-Treatment Compliance Fee	1,329	1,329	1,329
149,902		152,008	20-000-300-0300	Carryover-Collections Improvement Fee	1,329	1,329	155,051
33,771		34,245	20-000-300-0400	Carryover-Collections Improvement Fee Carryover-Collections Reimbursement Fee	34,931	34,931	34,931
33,769		34,245 34,244	20-000-300-0500	Carryover-Collections Compliance Fee	34,929	34,929	34,929
2,008		2,036	20-000-300-0600	Carryover-CSD Treatment Improvement Fee	· ·		
		2,036 511	20-000-300-0700	Carryover-CSD Treatment Improvement Fee Carryover-CSD Treatment Reimb. Fee	2,077 521	2,077 521	2,077 521
504				Carryover-CSD Treatment Relimb. Fee Carryover-CSD Treatment Compliance Fee			
300		304	20-000-300-0900	•	310	310	310
247,258	3 248,864	250,731		Total Carryover Balance	255,751	255,751	255,751
				USE OF MONEY AND PROPERTY			
84	143	97	20-000-350-0101	Interest-Treatment Improvement Fee	229	229	229
84	143	97	20-000-350-0102	Interest-Treatment Reimbursement Fee	229	229	229
8	3 14	10	20-000-350-0103	Interest-Treatment Compliance Fee	23	23	23
974	1,669	1,132	20-000-350-0201	Interest-Collections Improvement Fee	2,667	2,667	2,667
219		255	20-000-350-0202	Interest-Collections Reimbursement Fee	601	601	601
219	376	255	20-000-350-0203	Interest-Collections Compliance Fee	601	601	601
13	3 22	15	20-000-350-0301	Interest-CSD Treatment Improvement Fee	36	36	36
3	6	4	20-000-350-0302	Interest-CSD Treatment Reimb. Fee	9	9	9
2		2	20-000-350-0303	Interest-CSD Treatment Compliance Fee	5_	5	5
1,606	2,753	1,867		Total Use of Money and Property	4,400	4,400	4,400
				CHARGES FOR CURRENT SERVICES			
(	0	0	20-000-360-2100	CSD Treatment Improvement Fees	0	0	0
(	0	0	20-000-360-2200	CSD Treatment Reimbursement Fees	0	0	0
(	0	0	20-000-360-2300	CSD Treatment Compliance Fees	0	0	0
(	0	0	20-000-360-3100	BHSD Treatment Improvement Fees	0	0	0
(	0	0	20-000-360-3200	BHSD Treatment Reimbursement Fees	0	0	0
(	0	0	20-000-360-3300	BHSD Treatment Compliance Fees	0	0	0
(	0	0	20-000-360-4100	BHSD Collections Improvement Fees	0	0	0
(	0	0	20-000-360-4200	BHSD Collections Reimbursement Fees	0	0	0
(	0	0	20-000-360-4300	BHSD Collections Compliance Fees	0	0	0
(	0	0		Total Charges for Current Services	0	0	0
248,864	251,617	252,598		TOTAL WASTEWATER SDC REVENUE	260,151	260,151	260,151

### City of Coos Bay 2018-2019 Budget Wastewater SDC Fund 20 Department 770

		Council				Committee	Council
Actual	Actual	Adopted	Acct.		Proposed	Approved	Adopted
2015-16	2016-17	2017-18	No.		2018-19	2018-19	2018-19
				CAPITAL OUTLAY			
0	0	0	20-770-520-2200	Merchant Fees WW Collection	0	0	0
0	0	0	20-770-520-2201	Merchant Fees WW Treatment	0	0	0
0	0	13,142	20-770-530-3102	Construction-Treatment Improvement	13,536	13,536	13,536
0	0	13,132	20-770-530-3103	Construction-Treatment Reimbursement	13,525	13,525	13,525
0	0	1,313	20-770-530-3104	Construction-Treatment Compliance	1,352	1,352	1,352
0	0	153,140	20-770-530-3105	Construction-Collections Improvement	157,718	157,718	157,718
0	0	34,500	20-770-530-3106	Construction-Collections Reimbursement	35,532	35,532	35,532
0	0	34,499	20-770-530-3107	Construction-Collections Compliance	35,530	35,530	35,530
0	0	2,051	20-770-530-3108	CSD ConstTreatment Improvement	2,113	2,113	2,113
0	0	515	20-770-530-3109	CSD ConstTreatment Reimbursement	530	530	530
0	0	306	20-770-530-3110	CSD ConstTreatment Compliance	315	315	315
0	0	0	20-770-530-3111	BHSD ConstTreatment Improvement	0	0	0
0	0	0	20-770-530-3112	BHSD ConstTreatment Reimbursement	0	0	0
0	0	0	20-770-530-3113	BHSD ConstTreatment Compliance	0	0	0
0	0	0	20-770-530-3114	BHSD ConstCollections Improvement	0	0	0
0	0	0	20-770-530-3115	BHSD ConstCollections Reimbursement	0	0	0
0	0	0	20-770-530-3116	BHSD ConstCollections Compliance	0	0	0
0	0	252,598		Total Capital Outlay	260,151	260,151	260,151
0	0	0	20-770-560-6005	RESERVE FOR FUTURE EXPENDITURES	0	0	0
248,864	251,617	0	20-770-560-6002	UNAPPROPRIATED ENDING FUND BALANCE	0	0	0
248,864	251,617	252,598		TOTAL WASTEWATER SDC EXPENSE	260,151	260,151	260,151

### City of Coos Bay 2018-2019 Budget Stormwater SDC Fund 21 Department 780

Actual	Actual	Council	Acct.		Drangood	Committee	Council
2015-16	2016-17	Adopted 2017-18	No.		Proposed 2018-19	Approved 2018-19	Adopted 2018-19
				CARRYOVER BALANCE			
15,468	15,569	15,686	21-000-300-0100	Carryover-Improvement Fee	16,000	16,000	16,000
3,573	3,596	3,623	21-000-300-0200	Carryover-Compliance Fee	3,696	3,696	3,696
19,042	19,165	19,309		Total Carryover Balance	19,696	19,696	19,696
				USE OF MONEY AND PROPERTY			
100	172	117	21-000-350-0102	Interest-Improvement Fee	275	275	275
23	40	27	21-000-350-0104	Interest-Compliance Fee	64	64	64
124	212	144		Total Use of Money and Property	339	339	339
19,165	19,377	19,453		TOTAL STORMWATER SDC REVENUE	20,035	20,035	20,035
				CAPITAL OUTLAY			
0	0	15,803	21-780-530-3102	Construction-Improvement Fee	16,275	16,275	16,275
0	0	3,650	21-780-530-3104	Construction-Compliance Fee	3,760	3,760	3,760
0	0	19,453		Total Capital Outlay	20,035	20,035	20,035
0	0	0	21-780-560-6005	RESERVE FOR FUTURE EXPENDITURES	0	0	0
19,165	19,377	0	21-780-560-6002	UNAPPROPRIATED ENDING FUND BALANCE	0	0	0
19,165	19,377	19,453		TOTAL STORMWATER SDC EXPENSE	20,035	20,035	20,035

### City of Coos Bay 2018-2019 Budget Fire Station Reserve Fund 27 Department 835

		Council				Committee	Council
Actual	Actual	Adopted	Acct.		Proposed	Approved	Adopted
2015-16	2016-17	2017-18	No.		2018-19	2018-19	2018-19
215,423	216,822	216,822	27-000-300-0100	CARRYOVER BALANCE	245,000	245,000	245,000
				USE OF MONEY AND PROPERTY			
0	0	525,000	27-000-340-0100	OEM Grant	0	0	0
1,399	2,399	1,626	27-000-350-0100	Interest	6,000	6,000	6,000
0	0	0	27-000-380-0100	Miscellaneous	0	0	0
1,399	2,399	526,626		Total Use of Money and Property	6,000	6,000	6,000
				TRANSFERS IN			
0	0	0	27-000-390-1200	General Obligation Bond Fund	0	0	0
0	0	0		Total Transfers In	0	0	0
216,822	219,221	743,448		TOTAL FIRE STATION RESERVE REVENUE	251,000	251,000	251,000
2.0,022		1 10,110			201,000	201,000	20.,000
				CAPITAL OUTLAY			
0	0	0	27-835-530-3023	Fire Station	0	0	0
0	0	743,448	27-835-530-3034	Vehicle	251,000	251,000	251,000
0	0	743,448	27 000 000 000 1	Total Capital Outlay	251,000	251,000	251,000
				TRANSFERS OUT			
0	0	0	27-835-550-5010	Transfer to General Fund	0	0	0
0	0	0	27-033-330-3010	Total Transfers Out	0	0	0
U	U	U		Total Transfers Out	U	U	U
216,822	219,221	0	27-835-560-6005	RESERVE FOR FUTURE EXPENDITURES	0	0	0
216,822	219,221	743,448		TOTAL FIRE STATION RESERVE EXPENSE	251,000	251,000	251,000

City of Coos Bay 2018-2019 Budget Wastewater Improvement Fund 29

Council   Department 810   Actual   Adopted   Acct.   Proposed   2015-16   2016-17   2017-18   No.   2018-19   3,310,506   4,435,934   2,724,610   29-000-300-0100   CARRYOVER BALANCE   3,500,000   CARRYOVER BALANCE   O 0 0 1,250,000   29-000-340-0300   State Grants DEQ 0 0 0 23,019   O 29-000-340-0301   State Grants IFA 1 Y12005   150,000   150,000   CARRYOVER BALANCE   O 0 0 0 0 0 0 0 0 0 0 0 0 0 0 0 0 0 0	Committee Approved 2018-19 3,500,000  0 150,000 50,000 50,000	Council Adopted 2018-19 3,500,000  0 150,000 0 150,000
2015-16         2016-17         2017-18         No.         2018-19           3,310,506         4,435,934         2,724,610         29-000-300-0100         CARRYOVER BALANCE         3,500,000           GRANTS           0         0         1,250,000         29-000-340-0300         State Grants DEQ         0	2018-19 3,500,000 0 150,000 0 150,000	2018-19 3,500,000 0 150,000 0
3,310,506 4,435,934 2,724,610 29-000-300-0100 <b>CARRYOVER BALANCE</b> 3,500,000 <b>GRANTS</b> 0 0 1,250,000 29-000-340-0300 State Grants DEQ 0	3,500,000 0 150,000 0 150,000	3,500,000 0 150,000 0
<b>GRANTS</b> 0 0 1,250,000 29-000-340-0300 State Grants DEQ 0	0 150,000 0 150,000	0 150,000 0
0 0 1,250,000 29-000-340-0300 State Grants DEQ 0	150,000 0 150,000 50,000	150,000 0
	150,000 0 150,000 50,000	150,000 0
0 23 010 0 20 000 340 0301 State Grants IEA 1 V12005 150 000	0 150,000 50,000	0
0 20,010 0 20-000-040-0001 State Glatits II A 1 1 12000 150,000	50,000	
0 648,595 0 29-000-340-0302 State Grants IFA 2 Y14002 0	50,000	150,000
0 671,614 1,250,000 150,000		
USE OF MONEY AND PROPERTY		
50,589 104,303 32,372 29-000-350-0100 Interest 50,000	50 000	50,000
50,589 104,303 32,372 <b>Total Use of Money and Property</b> 50,000	30,000	50,000
SERVICES		
0 28,582 0 29-000-360-1000 In Lieu of Other Reimbursement 0	0	0
0 28,582 0 Total Use of Money and Property 0	0	0
OTHER FINANCING SOURCES		
2,500 0 0 29-000-380-0100 Miscellaneous Revenue 0	0	0
232,684 581,993 1,455,963 29-000-380-0400 Loan/Bond Proceeds IFA #1 750,000	750,000	750,000
125,223 1,257,574 3,500,000 29-000-380-0401 Loan/Bond Proceeds IFA #2 2,000,000	2,000,000	2,000,000
0 6,461,535 19,894,944 29-000-380-0402 Loan/Bond Proceeds DEQ SRF #1 5,000,000 0 0 2,200,000 29-000-380-0403 Loan/Bond Proceeds DEQ SRF SO #2 500,000	5,000,000	5,000,000
0 0 2,200,000 29-000-380-0403 Loan/Bond Proceeds DEQ SRF SO #2 500,000 360,407 8,301,102 27,050,907 <b>Total Other Financing Sources</b> 8,250,000	500,000 8,250,000	500,000 8,250,000
300,407 6,301,102 27,030,907 Total Other Finalicing Sources 6,230,000	6,230,000	6,250,000
TRANSFERS IN		
	1,559,817	1,559,817
1,650,433 1,553,823 1,450,769 <b>Total Transfers In</b> 1,559,817	1,559,817	1,559,817
5,371,935 15,095,358 32,508,658 <b>TOTAL WW IMPROVEMENT REVENUE</b> 13,509,817	13,509,817	13,509,817
CAPITAL OUTLAY		
0 0 29-810-530-2000 Other In Lieu of Reimbursement 39,151	39,151	39,151
36,105 1,386 1,000,000 29-810-530-3001 Stormwater Collection System-Capital Projects 300,000	300,000	300,000
41,644 66,590 140,000 29-810-530-3002 Wastewater Plant 1 - Capital Projects 50,666	50,666	50,666
145,173 69,329 140,000 29-810-530-3003 Wastewater Plant 2 - Capital Projects 100,000	100,000	100,000
126,130 46,355 1,300,000 29-810-530-3004 Wastewater Collection System - Capital Projects 2,900,000	2,900,000	2,900,000
23,255 0 40,000 29-810-530-3008 Vehicles 170,000	170,000	170,000
222,756 509,914 1,219,614 29-810-530-3010 WW Emergency 1,300,000	1,300,000	1,300,000
0 0 368,137 29-810-530-3011 Debt Issuance Costs 250,000	250,000	250,000
0 6,651 250,000 29-810-530-3012 Stormwater Collections - IFA#1 250,000	250,000	250,000
0 0 75,000 29-810-530-3013 Wastewater Plant 1 - IFA#1 0 0 500 000 29-810-530-3014 Wastewater Plant 2 - IFA#1	0	0
0 000,000 20 010 000 0014 Wastewater Flant 2 1174F1	0	0
232,682 598,358 1,130,963 29-810-530-3015 Wastewater Collection - IFA#1 650,000	650,000	650,000
0 880 167,750 29-810-530-3017 Wastewater Plant 1 - IFA#2 0	450.000	0
56,253 336,840 3,382,250 29-810-530-3018 Wastewater Plant 2 - IFA#2 450,000	450,000	450,000
52,003 1,630,498 700,000 29-810-530-3019 Wastewater Collection - IFA#2 1,550,000	1,550,000	1,550,000
0 6,775,507 19,894,944 29-810-530-3020 WW Plant 2 DEQ SRF - #1 Loan 5,000,000	5,000,000	5,000,000
0 0 2,200,000 29-810-530-3021 WW DEQ SRF SO - #2 Loan 500,000	500,000	500,000
936,001 10,042,307 32,508,658 <b>Total Capital Outlay</b> 13,509,817	13,509,817	13,509,817
4,435,934 5,053,051 0 29-810-560-6005 <b>RESERVE FOR FUTURE EXPENDITURES</b> 0	0	0
5,371,935 15,095,358 32,508,658 <b>TOTAL WW IMPROVEMENT EXPENDITURES</b> 13,509,817	13,509,817	13,509,817

### City of Coos Bay 2018-2019 Budget Major Capital Reserve Fund 34

		Council					
Actual	Actual	Adopted	Acct.		Proposed	Approved	Adopted
2015-16	2016-17	2017-18	No.		2018-19	2018-19	2018-19
927,349	723,962	672,897	34-000-300-0100	CARRYOVER BALANCE	380,000	380,000	380,000
				REVENUE - OTHER AGENCIES			
58,741	150,316	600,000	34-000-340-0300	Federal Grants	250,000	250,000	250,000
0	0	20,000	34-000-340-0301	Grants	20,000	20,000	20,000
0	25,000	75,000	34-000-340-0302	State Grants	75,000	75,000	75,000
58,741	175,316	695,000		Total Revenue - Other Agencies	345,000	345,000	345,000
				USE OF MONEY AND PROPERTY			
5,213	8,647	2,000	34-000-350-0100	Interest	2,000	2,000	2,000
5,213	8,647	2,000	34-000-330-0100		2,000	2,000	2,000
5,213	0,047	2,000		Total Use of Money and Property	2,000	2,000	2,000
				OTHER REVENUE			
450	0	0	34-000-380-0100	Miscellaneous	0	0	0
0	0	0	34-000-380-0500	Property Sales	0	0	0
3,745	4,113	0	34-000-380-0600	Equipment and Scrap Sales	0	0	0
35,000	449,825	109,000	34-000-380-0700	Timber Sales	175,000	175,000	175,000
39,195	453,938	109,000		Total Other Revenue	175,000	175,000	175,000
				TRANSFERS IN			
0	0	14,000	34-000-390-0800	General Fund	73,000	73,000	73,000
0	0	14,000	34-000-390-1600	Building Codes Fund	0	0	0
0	0	28,000		Total Transfers In	73,000	73,000	73,000
1,030,497	1,361,862	1,506,897		TOTAL MAJOR CAPITAL RESERVE REVENUE	975,000	975,000	975,000
7,000,407	1,301,002	1,500,057		TO THE MINISTRUCTION TO THE PERSON	370,000	370,000	370,000

### City of Coos Bay 2018-2019 Budget Major Capital Reserve Fund 34 Department 870

		Council		·		Committee	Council
Actual	Actual	Adopted	Acct.		Proposed	Approved	Adopted
2015-16	2016-17	2017-18	No.		2018-19	2018-19	2018-19
				MATERIALS AND SERVICES			
0	0	11,000	34-870-520-2108	Contractual	1,950	1,950	1,950
0	0	30,000	34-870-520-2216	Small Equipment	20,000	20,000	20,000
60,294	26,325	150,000	34-870-520-2301	Timber Costs	130,000	130,000	130,000
0	0	0	34-870-520-2309	Bldg Maintenance	85,000	85,000	85,000
60,294	26,325	191,000		Total Materials and Services	236,950	236,950	236,950
				CAPITAL OUTLAY			
0	25,000	0	34-870-530-3005	Brownfields State Grant	0	0	0
46,241	138,847	200,000	34-870-530-3007	Brownfields Federal Grant	100,000	100,000	100,000
95,269	194,560	128,000	34-870-530-3008	Vehicles	100,000	100,000	100,000
0	0	0	34-870-530-3012	Police Equipment/Improvements	0	0	0
0	0	338,812	34-870-530-3013	Fire Equipment (Fire Truck)	438,000	438,000	438,000
22,611	3,807	11,142	34-870-530-3023	Equipment	0	0	0
7,121	11,417	31,000	34-870-530-3025	Building Maintenance	0	0	0
0	52,425	0	34-870-530-3044	Public Works Projects	0	0	0
0	0	897	34-870-530-3046	Library Improvements	0	0	0
0	0	0	34-870-530-3055	Coos Art Musuem	0	0	0
171,242	426,055	709,851		Total Capital Outlay	638,000	638,000	638,000
				TRANSFERS TO			
0	0	0	34-870-550-5010	General Fund	0	0	0
75,000	175,000	100,000	34-870-550-5020	Technology Fund	50,000	50,000	50,000
0	61,584	100,000	34-870-550-5021	Parks Improvement Fund	50,050	50,050	50,050
75,000	236,584	200,000		Total Transfers	100,050	100,050	100,050
0	0	406,046	34-870-560-6001	CONTINGENCY	0	0	0
723,962	672,898	0	34-870-560-6002	UNAPPROPRIATED ENDING FUND BALANCE	0	0	0
1,030,497	1,361,862	1,506,897		TOTAL MAJOR CAPITAL RESERVE EXPENSE	975,000	975,000	975,000

### City of Coos Bay 2018-2019 Budget Jurisdictional Exchange Streets Reserve Fund 39 Department 880

		Council				Committee	Council
Actual	Actual	Adopted	Acct.		Proposed	Approved	Adopted
2015-16	2016-17	2017-18	No.		2018-19	2018-19	2018-19
4,850,649	4,851,313	4,856,513	39-000-300-0100	CARRYOVER BALANCE	4,951,941	4,951,941	4,951,941
				USE OF MONEY AND PROPERTY			
31,463	53,392	30,000	39-000-350-0100	Interest	90,000	90,000	90,000
31,463	53,392	30,000		Total Use of Money and Property	90,000	90,000	90,000
				OTHER FINANCING SOURCES			
0	0	0	39-000-390-0100	Loan from General Fund	0	0	0
0	0	0		Total Other Financing Sources	0	0	0
4,882,113	4,904,704	4,886,513		TOTAL JURISDICTIONAL EXCHANGE	5,041,941	5,041,941	5,041,941
				STREETS RESERVE FUND			
				MATERIALS AND SERVICES			
0	0	20,713	39-880-520-2108	Contractual	155,308	155,308	155,308
0	0	20,713		Total Materials and Services	155,308	155,308	155,308
				DEBT SERVICE			
29,298	29,592	29,890	39-880-540-4001	Principal	60,717	60,717	60,717
1,502	1,207	910	39-880-540-4002	Interest	916	916	916
30,800	30,799	30,800		Total Debt Service	61,633	61,633	61,633
0	0	35,000	39-880-560-6001	CONTINGENCY	25,000	25,000	25,000
		00,000	00 000 000 0001		20,000	20,000	20,000
51,313	73,905	0	39-880-560-6002	UNAPPROPRIATED ENDING FUND BALANCE	0	0	0
4,800,000	4,800,000	4,800,000	39-880-560-6005	RESERVE FOR FUTURE EXPENDITURES	4,800,000	4,800,000	4,800,000
1,000,000	1,000,000	1,000,000	22 222 222 2000	TELEVISION OF THE ENGLISHED	1,000,000	1,000,000	1,000,000
4,882,113	4,904,704	4,886,513		TOTAL JURISDICTIONAL EXCHANGE	5,041,941	5,041,941	5,041,941
				STREETS RESERVE EXPENSE			

### City of Coos Bay 2018-2019 Budget Technology Reserve Fund 40 Department 830

Actual 2015-16	Actual 2016-17	Council Adopted 2017-18	Acct. No.	•	Proposed 2018-19	Committee Approved 2018-19	Council Adopted 2018-19
65,189	16,411	51,411	40-000-300-0100	CARRYOVER BALANCE	80,000	80,000	80,000
				FINES, GRANTS, & STATE REVENUE			
0	0	0	40-000-340-0300	Grants	0	0	0
0	0	0		Total Fines, Grants, & State Revenue	0	0	0
				USE OF MONEY AND PROPERTY			
558	1,306	200	40-000-350-0100	Interest	1,500	1,500	1,500
558	1,306	200		Total Use of Money and Property	1,500	1,500	1,500
				SERVICES			
0	5,716	5,000	40-000-360-0100	Technology Fee	5,000	5,000	5,000
0	5,716	5,000		Total Services	5,000	5,000	5,000
				OTHER REVENUE			
2,986	0	0	40-000-380-0100	Misc Revenue	0	0	0
2,986	0	0		Total Other Revenue	0	0	0
				TRANSFERS IN			
0	0	0	40-000-390-0800	General Fund	40,000	40,000	40,000
6,500	25,000	25,000	40-000-390-0900	Wastewater Fund	25,000	25,000	25,000
1,000	5,000	5,000	40-000-390-1000	Gas Tax	10,000	10,000	10,000
75,000	175,000	100,000	40-000-390-1400	Major Capital	50,000	50,000	50,000
5,300	6,000	6,000	40-000-390-1700	Building Codes	10,000	10,000	10,000
87,800	211,000	136,000		Total Transfers In	135,000	135,000	135,000
156,533	234,434	192,611		TOTAL TECHNOLOGY RESERVE REVENUE	221,500	221,500	221,500
				MATERIALS AND SERVICES			
52,700	95,351	105,000	40-830-520-2108	Contractual	117,000	117,000	117,000
52,700	95,373 <u>22</u>	105,000	40-830-520-2200	Merchant Fees  Total Materials and Services	300 117,300	300 117,300	300 117,300
52,700	95,373	105,000		Total Materials and Services	117,300	117,300	117,300
				CAPITAL OUTLAY			
82,061	41,306	65,250	40-830-530-3001	Computer Hardware & Software	95,000	95,000	95,000
82,061	41,306	65,250		Total Capital Outlay	95,000	95,000	95,000
				DEBT SERVICE			
0	12,408	17,000	40-830-540-4001	Principal	5,000	5,000	5,000
0	12,408	17,000		Total Debt Service	5,000	5,000	5,000
				TRANSFERS OUT			
5,361	5,361	5,361	40-830-550-5020	Transfer to County-wide CAD Reserve Fund	4,200	4,200	4,200
5,361	5,361	5,361		Total Transfers Out	4,200	4,200	4,200
16,411	79,985	0	40-830-560-6005	RESERVE FOR FUTURE EXPENDITURES	0	0	0
0	0	0		UNAPPROPRIATED ENDING FUND BALANCE	0	0	0
156,533	234,434	192,611		TOTAL TECHNOLOGY RESERVE EXPENSE	221,500	221,500	221,500
					-		

### City of Coos Bay 2018-2019 Budget County-wide CAD Core Reserve Fund 41 Department 890

		Council		·		Committee	Council
Actual	Actual	Adopted	Acct.		Proposed	Approved	Adopted
2015-16	2016-17	2017-18	No.		2018-19	2018-19	2018-19
26,969	30,923	23,896	41-000-300-0100	CARRYOVER BALANCE	21,000	21,000	21,000
				REVENUE FROM OTHER AGENCIES			
753	753	753	41-000-340-1100	City of Bandon	753	753	753
9,857	9,857	9,857	41-000-340-1200	Coos County Sheriffs Office	9,857	9,857	9,857
1,507	1,507	1,507	41-000-340-1300	Coos County District Attorneys Office	1,507	1,507	1,507
753	753	753	41-000-340-1400	SCINT	753	753	753
1,302	1,302	1,302	41-000-340-1500	City of Coquille	1,302	1,302	1,302
873	873	873	41-000-340-1600	City of Myrtle Point	873	873	873
3,554	3,554	3,554	41-000-340-1700	City of North Bend	3,554	3,554	3,554
377	377	377	41-000-340-1800	Coquille Indian Tribe	377	377	377
18,976	18,976	18,976		Total Revenue from Other Agencies	18,976	18,976	18,976
				USE OF MONEY AND PROPERTY			
209	423	50	41-000-350-0100	Interest	200	200	200
209	423	50		Total Use of Money and Property	200	200	200
				TRANSFERS IN			
5,361	5,361	5,361	41-000-390-1500	Transfer from Technology Fund	4,200	4,200	4,200
5,361	5,361	5,361		Total Transfers In	4,200	4,200	4,200
51,515	55,683	48,283		TOTAL COUNTY-WIDE CAD RESERVE REVENUE	44,376	44,376	44,376
				MATERIALS AND SERVICES			
0	0	2,000	41-890-520-2101	Utilities	2,000	2,000	2,000
11,896	18,742	28,000	41-890-520-2108	Contractual	20,000	20,000	20,000
0	0	0	41-890-520-2231	Small Equipment	5,000	5,000	5,000
11,896	18,742	30,000		Total Materials and Services	27,000	27,000	27,000
				CAPITAL OUTLAY			
8,696	7,380	18,283	41-890-530-3001	Computer Hardware & Software	17,376	17,376	17,376
8,696	7,380	18,283		Total Capital Outlay	17,376	17,376	17,376
30,923	29,561	0	41-890-560-6005	RESERVE FOR FUTURE EXPENDITURES	0	0	0
0	0	0		UNAPPROPRIATED ENDING FUND BALANCE	0	0	0
51,515	55,683	48,283		TOTAL COUNTY-WIDE CAD RESERVE EXPENSE	44,376	44,376	44,376

### City of Coos Bay 2018-2019 Budget Rainy Day Reserve Fund 42 Department 890

	Actual	Actual	Council Adopted	Acct.		Proposed	Committee Approved	Council Adopted
	2015-16 490,298	2016-17 582,360	2017-18 586,728	No. 42-000-300-0100	CARRYOVER BALANCE	2018-19 753,956	2018-19 753,956	2018-19 753,956
	490,290	302,300	300,720	42-000-300-0100	CARRIOVER BALANCE	755,950	733,930	755,950
					USE OF MONEY AND PROPERTY			
	3,510	6,914	3,000	42-000-350-0100	Interest	12,000	12,000	12,000
	3,510	6,914	3,000		Total Use of Money and Property	12,000	12,000	12,000
					TRANSFERS IN			
	88,552	77,237	100,000	42-000-390-0800	Transfer from General Fund	90,000	90,000	90,000
	88,552	77,237	100,000		Total Transfers In	90,000	90,000	90,000
	582,360	666,511	689,728		TOTAL RAINY DAY RESERVE REVENUE	855,956	855,956	855,956
					CAPITAL OUTLAY			
	0	0	689,728	42-890-530-3001	Construction	855,956	855,956	855,956
	0	0	689,728		Total Capital Outlay	855,956	855,956	855,956
	0	0	0	40 000 550 5040	TRANSFERS OUT	0	0	0
	0	0	0	42-890-550-5010	Transfer to General Fund Total Transfers Out	0	0	0
	O	U	U		Total Translets Out	U	U	U
	582,360	666,511	0	42-890-560-6005	RESERVE FOR FUTURE EXPENDITURES	0	0	0
	0	0	0		UNAPPROPRIATED ENDING FUND BALANCE	0	0	0
	500.000		200 700		TOTAL DAINING DAY DECEDING EVENING	055.050	055.050	055.050
_	582,360	666,511	689,728		TOTAL RAINY DAY RESERVE EXPENSES	855,956	855,956	855,956
	35,173,283	46,377,035	66,798,569		TOTAL OTHER EXPENDITURES	54,890,298	54,890,298	54,890,298
	13,649,698	17,348,910	14,308,110		TOTAL GENERAL FUND EXPENDITURES	14,301,947	14,301,947	14,301,947
	48,822,981	63,725,945	81,106,679		TOTAL OF ALL CITY FUNDS	69,192,245	69,192,245	69,192,245

#### **APPENDIX A**

### **Time Driven Activity Based Costing**

Not counting the URA funds, the City budget is comprised of 24 funds. Employee salaries and benefits are paid from a variety of revenue sources, and some employee costs are paid from more than one source. The City of Coos Bay provides our residents with a wide array of municipal services. Police and fire protection, beautiful parks, street repair and maintenance programs, stormwater and wastewater utilities, and many other fine services which are provided by dedicated City employees. To provide these services to our residents, other City employees are required to supply internal functions in areas such as finance, legal, and human resources services.

Much like other businesses (architects, engineers, lawyers, etc.) the City uses what is known as time driven activity based costing (budget) model to allocate the cost of staff time spent to the respective fund(s). Staff reviews the hours expended for non-general fund on at least an annual basis and forecasts for the coming year how much time will be required, and the personnel expenses are allocated accordingly.

What makes TDABC different is that you're using the consumption of resources by the activities (or processes) to determine how costs are allocated throughout the entire system. The idea here is that resources (in the case of people, it's time) cost money and so if you can connect how your business processes actually consume these resources, you'll have a pretty accurate picture of what's actually happening in your business. This concept is pretty simple and somewhat analogous to the thought behind driver-based allocations, but there's a subtle difference. The difference is capacity. A highly capable TDABC system uses the demand for capacity to pull costs through the system at *every* level. So, what you end up with is a highly fluid capacity flow map that can dynamically adjust to variations in demand. This system has been used in the City of Coos Bay's budget forecasting method for many years and is an accepted method to evidence to grantors, bond holders, state, and federal agencies that the City allocates their personnel services in a fair and transparent manner. The ability to reflect accurately the eligible use of state and federal dollars ensures the City remains compliant with grant and other covenants when the City accepts such funding.

City of Coos Bay 2018-2019 Budget Salaries Charged to More than One Department by Percentage

	- AT 13A	A 1 1 4 1 -	1 01 170	01-140	01-190	01-243	01-301	01-305	01-306	00 330	1 A3 32A	04 521	T - 00 000				
Fund XX-XXX	01-120 General	01-121 General	01-130 General	General	General	General	General	General PW	General	02-320 Gas Tax	03-350 WW	03-351 WW	03-352 WW	03-353 WW	03-355 WW	05-410 Hotel	08-304 Codes
						Police/	C D										
Position Department City Manager	Manager	UR	Finance	Attorney	Non-dept.	Codes	Com. Dev.	Admin/Eng.	Parks	Maint	Admin.	Plant I	Plant 2	Coll/Sanitary	Coll./Storm	Motel	Codes
Rodger Craddock	27%	21%								2%	12%	8%	10%	8%	8%	2%	2%
Codes Specialist																	
Denise Bowers		5%					95%										
Executive Assistant Jackie Mickelson	49%	10%	27%				ŀ				2%	3%	3%	3%	3%		
Finance Director	1370	170	27.70								270	370	370	3,0	376		
Susanne Baker		10%	17%							7%	10%	12%	15%	12%	10%	5%	2%
Deputy Finance Director		10%	24%				ļ			8%	50/	100/					
Amy Kinnaman Finance Assistant		10%	24%							8%	5%	12%	15%	12%	10%	2%	2%
Melissa Olson		5%	30%		_					7%	5%	12%	12%	12%	12%	3%	2%
Accounting Tech I																	
Kristin Sandahl Finance Succession Planning		5%	30%							7%	5%_	12%	12%	12%	12%	4%	1%
rmance Succession Flamming		10%	17%							7%	10%	12%	15%	12%	10%	5%	2%
Intermediate Accountant													1370	12/0	1070	/ 0	2/6
Nicki Rutherford		6%	15%							7%	5%	15%	15%	15%	15%	5%	2%
City Attorney		10%		2,10/						10/	149/	100/	100/	100	1001		
Nathan McClintock Public Works & Community		10%		34%			<b></b>			1%	14%	10%	10%	10%	10%		1%
Dev. Director Jim Hossley		25%						5%		13%		14%	18%	12%	8%	ļ	5%
Community Development							4651		-								
Administrator Tom Dixon City Engineer		50%					40%										10%
Jennifer Wirsing												23%	27%	25%	25%		
Resident Project Engineer																	
Jan Kerbo													100%				
Planner I Debbie Erler		35%					65%								ŀ		. 1
Code Enforcement		3376					0570								-		
Nik Rapelje						40%	10%										50%
Contracts Admin Spec. Pam Patton		15%					1	10%	10%	10%	35%	20/	40/				
Contracts Admin Spec.		1376						1076	1070	1076	33/6	3%	4%	7%	1%	5%	
Risha Mitchell								10%			65%	3%	14%	7%	1%		.
Codes/Planning Spec.		2.50/					26.504	50/									
Sheri Corgill Codes/Planning Spec.	<del> </del>	2.5%					26.5%	5%		5%		3%	4%	3%	1%		50%
Tonya Davis	[	2.5%					26.5%	5%		5%		3%	4%	3%	1%		50%
Bldg Codes Administrator																	
Mike Smith Codes Inspector II PT		10%					5%										85%
Steve Werst																	100%
Codes Inspector II FT																	10070
Bruce Kupersmith		10%				40%											50%
Eng. Services Coord. Jessica Spann		5%						5%		10%		12%	18%	37%	13%		
Operations Superintendent		370						376		1076		1276	10/0	31/6	13%		
Jon Eck									39.4%	39.4%				5.6%	5.6%	10%	
GIS Coordinator Kevin Neff			ľ					10%		109/		1.50/	150/	2504		1	
Civil Engineering Tech								1070		10%		15%	15%	35%	15%		
Greg Hamblet								5%		10%		20%	25%	20%	20%		1
Operations Administrator		£00/							201								
Randy Dixon Lead Maintenance Wrkr II	<del>                                     </del>	58%							3%	14%		3%	8%	6%	8%		
Matt Pace	L								5%	60%				ľ	5%	30%	
Lead Mtnc Worker II																	
David Crandall	<del> </del>								60%	10%						30%	
Waintenance II Walter Shaeffer									2%	60%					20%	18%	
Maintenance II											<del></del>	<del> </del>			20/0	10/0	
Alexi Seleshanko				ļ.,					2%	60%					20%	18%	
Maintenance II Trent Walker	l	1							2%	60%	İ			T	2001	105:	
Maintenance II	-								270	00%	-				20%	18%	
Joseph Coney									67%	5%						28%	
Maintenance II									(70)	55:		7					
Vacant Mechanic II	<del> </del>			-					67%	5%	<del></del>					28%	
Jared Anderson	L				72%					10%		2%	2%	10%	2%	1%	1%

# City of Coos Bay 2018-2019 Budget

# Salaries Charged to More than One Department by Percentage

Fund	XX-XXX	01-120 General	01-121 General	01-130 General	01-140 General	01-190 General	01-243 General	01-301 General	01-305 General	01-306 General	02-320 Gas Tax	03-350 WW	03-351 WW	03-352 WW	03-353 WW	03-355 WW	05-410 Hotel	08-304 Codes
Position	Department	Manager	UR	Finance	Attorney	Non-dept.	Police/ Codes	Com. Dev.	PW Admin/Eng.	Parks	Maint	Admin.	Plant 1	Plant 2	Coll/Sanitary	Coll./Storm	Motel	Codes
City Manager	- · p						codes		rama zag.									
Rodger Craddock		27%	21%								2%	12%	8%	10%	8%	8%	2%	2%
Codes Specialist Denise Bowers			5%					95%										
Executive Assist	tant		570					7570										
Jackie Mickelson		49%	10%	27%								2%	3%	3%	3%	3%		
Finance Director Susanne Baker	r		10%	17%							7%	10%	12%	15%	12%	10%	5%	2%
Deputy Finance	Director		1070	1770							7 70	1070	12/0	1370	12/0	1070	3 /0	270
Amy Kinnaman			10%	24%							8%	5%	12%	15%	12%	10%	2%	2%
Finance Assistar Melissa Olson	nt		5%	30%							7%	5%	12%	12%	12%	12%	3%	2%
Accounting Tech	h I		370	3070							7.70	370	1270	1270	1270	1270	370	270
Kristin Sandahl			5%	30%							7%	5%	12%	12%	12%	12%	4%	1%
Finance Successi	ion Planning		100/	17%							70/	100/	12%	15%	120/	100/	£0/	2%
Intermediate Ac	countant		10%	17%							7%	10%	12%	13%	12%	10%	5%	2%
Nicki Rutherford			6%	15%							7%	5%	15%	15%	15%	15%	5%	2%
City Attorney		-	1004		2401					-	101	1.407	1001	1007	1000	1001		10/
Nathan McClinto Public Works &			10%		34%						1%	14%	10%	10%	10%	10%		1%
	Jim Hossley		25%		<u></u>				5%		13%	<u></u>	14%	18%	12%	8%		5%
Community Dev	velopment																	
Administrator City Engineer	Tom Dixon		50%					40%										10%
Jennifer Wirsing													23%	27%	25%	25%		
Resident Project	t Engineer																	
Jan Kerbo														100%				
Planner I Debbie Erler			35%					65%										
Code Enforceme	ent																	
Nik Rapelje							40%	10%										50%
Contracts Admi Pam Patton	ın Spec.		15%						10%	10%	10%	35%	3%	4%	7%	1%	5%	
Contracts Admi	in Spec.		1370						1070	1070	1070	3370	370	470	7.70	170	370	
Risha Mitchell									10%			65%	3%	14%	7%	1%		
Codes/Planning Sheri Corgill	Spec.		2.5%					26.5%	5%		5%		3%	4%	3%	1%		50%
Codes/Planning	Spec.		2.370					20.370	370		370		370	470	370	1 70		3070
Tonya Davis			2.5%					26.5%	5%		5%		3%	4%	3%	1%		50%
Bldg Codes Adn Mike Smith	ninistrator		10%					5%										85%
Codes Inspector	· II PT		10%					3%										83%
Steve Werst																		100%
Codes Inspector			100/				400/											500/
Bruce Kupersmit Eng. Services Co			10%				40%											50%
Jessica Spann			5%						5%		10%		12%	18%	37%	13%		
Operations Supe	erintendent	-								20. 401	20.40	-		-	F 601	F 601	1007	
Jon Eck GIS Coordinato	r									39.4%	39.4%				5.6%	5.6%	10%	
Kevin Neff									10%		10%		15%	15%	35%	15%		
Civil Engineerin	ng Tech	-								-	10	-	20	25	26:-	20		
Greg Hamblet Operations Adm	ninistrator					<del>                                     </del>			5%		10%		20%	25%	20%	20%		
Randy Dixon			58%							3%	14%		3%	8%	6%	8%		
Lead Maintenan	nce Wrkr II																	
Matt Pace Lead Mtnc Wor	ker II									5%	60%					5%	30%	
David Crandall	NCI II									60%	10%						30%	
Maintenance II																		
Walter Shaeffer										2%	60%					20%	18%	
Maintenance II Alexi Seleshanko	,									2%	60%					20%	18%	
Maintenance II										2/0	3370					2070	10/0	
Trent Walker										2%	60%					20%	18%	
Maintenance II Joseph Coney										67%	5%						28%	
Maintenance II										0770	70 ل						2070	
Vacant										67%	5%						28%	
Mechanic II						700/				_	100/		20/	20/	100/	20/	10/	10/
Jared Anderson						72%					10%		2%	2%	10%	2%	1%	1%

AFSCME - Contract Expires 06/30/2019 102.5%											
	1	11	III	IV	V	VI	VII				
Effective 7/1/18	.5 - 2.5%										
GIS Coordinator	5314	5524	5747	5978	6215	6463	6625				
Engineering Svc Coord. Supv.	4900	5096	5301	5512	5731	5961	6108				
GIS Specialist	4831	5023	5223	5433	5650	5875	6023				
Codes Inspector II/Engr. Svc Coord. Non Supv.	4714	4901	5099	5303	5516	5734	5878				
IT Administrator	4408	4582	4766	4958	5154	5361	5496				
Intermediate Accountant	4353	4527	4710	4896	5093	5298	5429				
Codes Inspector I	4311	4483	4663	4847	5042	5243	5375				
Foreman (Maintenance)	3999	4159	4325	4498	4676	4864	4985				
Planner I	3999	4159	4325	4498	4676	4864	4985				
Finance Assistant	3949	4107	4271	4441	4620	4806	4925				
Engineering Tech, Codes/Planning Tech	3763	3915	4070	4232	4402	4580	4693				
Mechanic II, Master Mechanic	3763	3915	4070	4232	4402	4580	4693				
Lead Maintenance Worker II	3754	3903	4058	4221	4389	4564	4678				
PC & Periphials Technician	3733	3882	4038	4199	4367	4542	4655				
Engineering Aide II/Draftsman	3596	3739	3890	4045	4207	4376	4486				
Office Mgr., Data Base Specialist	3596	3739	3890	4045	4207	4376	4486				
Maintenance Worker II	3587	3730	3879	4036	4197	4363	4472				
Accounting Technician I	3513	3655	3800	3952	4110	4274	4382				
Plan Tech/Code Enforce/Econ Dev Asst	3494	3634	3778	3929	4087	4250	4355				
Librarian	3378	3512	3651	3797	3950	4110	4210				
Codes/Planning Spec, Contracts Admin Spec	3311	3443	3579	3721	3872	4029	4127				
Maintenance Worker I	3290	3422	3559	3703	3848	4003	4103				
Engineering Aide I	3286	3419	3554	3697	3845	3999	4099				
Codes Specialist, Secretary, PW Admin Clerk	3184	3312	3445	3584	3727	3876	3973				
Library Assistant II	3036	3157	3284	3416	3552	3695	3787				
Library Assistant, Reference Service Asst.,	2841	2954	3073	3196	3325	3455	3543				
ILL/Outreach, ILL/Outreach/Courier											
Clerk Typist	2774	2884	3001	3120	3246	3375	3459				
Parks Utility Worker	2336	0	0	0	0	0	0				
Courier Driver	2145	2231	2321	2414	2510	2611	2676				

CBPOA - Contract Expires 6/30/2018										
		11	III	IV		VI	103.0%			
Effective 7/1/18	5 - 3%									
Sergeant	5773	6062	6365		7019	7368				
Police Officer	4753	4992	5241	5504	5779	6067				
Communication Supervisor	4466	4689	4924		5427	5698				
Dispatcher	3888	4079	4284	4499	4722	4958				
Clerical Specialist Supervisor	3717	3902	4099	4304	4521	4746				
Clerical Specialist	3360	3528	3706	3892	4084	4290				
Evidence/Prop. Clerk/Civilian Police Asst.	3360	3528	3706	3892	4084	4290				
CBPOA Certification Pay:	Dispatcher			Officer						
Intermediate DPSST Cert.	173.53			212.35						
Advanced DPSST Cert.	297.48			364.02						
	Clerical &			Officers	&					
CBPOA Longevity Pay:	Non-Cert. I	Dispatche	ers	Cert. Dis	patcher	s				
10 years	2.0%			0.0%		of base	pay			
15 years	4.5%			2.5%		of base	pay			
20 years	7.0%			5.0%		of base	pay			
25 Years	9.0%			7.0%		of base	pay			
Bilingual, Investigations, canine, BA/BS or equi	valent	5%	of base	oay for ea	ch categ	jory				
Motorcycle Pay			see con	-		•				
AA/AS or equivalent		2.5%	of base	pav						
Physical Abilities Test				in Novem	nber					

NON-REPRESENTED		103.0%				
		11	III	IV	V	VI
Effective 7/1/18						
City Manager	10356	10875	11418	11989	12589	13218
Fire Chief, Police Chief; PW & CD Dir, Finance Dir	7759	8147	8556	8984	9432	9903
Police Captain, Deputy Finance Director	6713	7050	7402	7770	8157	8567
PW Ops Admin, City Engineer,	6713	7050	7402	7770	8157	8567
Resident Project Rep, Comm. Dev. Admiistrator						
Fire Battalion Chief	6519	6845	7187	7547	7925	8320
Library Director	6375	6694	7028	7380	7749	8135
City Attorney	6365	6683	7016	7368	7736	8124
Bldg Codes Admin, Planning Director	6319	6636	6968	7316	7682	8065
Economic Revitalization Administrator	5624	5904	6201	6512	6837	7177
PW Engineer Admin	5624	5904	6201	6512	6837	7177
Deputy PW Director	1				j	
Asst Library Director, ESO Director	4616	4847	5087	5343	5610	5891
PW Admin Asst, Library Data Base Admin	4092	4296	4511	4738	4973	5223
Operations Superintendent						
Library Staff Services Supervisor	3686	3869	4062	4265	4480	4702
Executive Assistant	3279	3443	3616	3796	3985	4186

NON-REPRESENTED EMPLOYEES, PART-TIME PER HOUR (NO PERS)						
			111	IV	V	VI
Library Substitute	12.07	12.67	12.90	13.55		
Library Page	10.00					
Library Reference Substitute	14.07	14,77				
Evidence Custodian	20,00				$\overline{}$	

IAFF - Contract Expires 06/30/2020						
	· · · · · · · · · · · · · · · · · · ·	11	111	īV	V	VI
Effective 7/1/18	1%					
Lieutenant	4929	5176	5433	5704	5990	6290
Firefighter/Engineer	4693	4929	5176	5433	5704	5990
IAFF Certification Pay:						
EMT Intermediate	4.0%		of base p	av		
Fire Officer I	1.0%	of base pay				
Fire Officer II	2.0%	of base pay				
Hazardous Materials Team Member	1.5%	of base pay				
Associates Degree	3%		of base p	av		
Bachelors Degree	5%		of base p			
Physical Abilities Test	1,000	Annually in November				

#### APPENDIX E

# **Budget Glossary**

**Accrual Basis:** A method of accounting recognizing transactions when they occur without regard toward cash flow timing.

Ad Valorem Tax: A property tax computed as a percentage of the value of taxable property. See "Assessed Value."

**Annexation:** The incorporation of land into an existing city with a resulting change in the boundaries of that city.

**Appropriation:** A legal authorization made by the City Council to incur obligations and make expenditures for specific purposes, and shall be limited to a single fiscal year.

Assessed Value: The value set on real and personal property in order to establish a basis for levying taxes. It is the lesser of the property's maximum assessed value or real market value.

Assigned Fund Balance: Amounts that are *intended* by the government to be used for a particular purpose, but are neither restricted nor committed. Intent should be expressed by the governing body itself or a subordinate high-level official possessing the authority to assign resources to be used for specific purposes in accordance with policy established by the governing body. This is also the residual category of Fund Balance for classification for any governmental fund other than the General Fund. When used in the General Fund, the intent is to use the resources in a manner that is narrower than general purposes of the government and cannot cause a deficit in the unassigned category.

Balanced Budget: A budget is considered balanced when the fund's total resources of beginning fund balance or working

capital, revenues and other financing sources is equal to the total of expenditures, other financing uses and ending fund balance, contingency or working capital.

**Bond:** A written promise to pay a specified sum of money on a specific date at a specified interest rate. Bonds are most frequently used to finance large capital projects, such as buildings, streets and wastewater upgrades.

**Budget:** A written report showing the local government's comprehensive financial plan for one fiscal year. It must include a balanced statement of actual revenues and expenditures during each of the last two years, and estimated revenues and expenditures for the current and upcoming year.

**Budget Calendar:** The schedule of key dates which the City follows in the preparation and adoption of the budget.

**Budget Committee:** A fiscal planning board of a local government, consisting of the governing body plus an equal number of legal voters.

**Budget Document:** The estimates of expenditures and budget resources as set forth on the estimated sheets, tax levy and the financial summary.

**Budget Message:** A general discussion of the proposed budget as presented in writing by the Mayor to the legislative body. The budget message should contain an explanation of the principal budget items, an outline of the governmental unit's experience during the past period and its financial policy for the coming period.

**Budget Transfers:** Amounts moved from one fund to finance activities in another fund. They are shown as expenditures in the originating" fund and revenues in the receiving fund.

Capital Improvements Program (CIP): A plan for capital expenditures to be incurred each year over a period of years to meet capital needs arising from the long term work program.

Capital Outlay: Items with a value of \$5,000 or more which generally have a useful life of one or more years, such as machinery, land, furniture, equipment, or buildings.

**Capital Projects:** A long term major improvement or acquisition of equipment or property for public use.

Cash Carryover: Cash Carryover and Cash forward are terms that are used interchangeably. This is a reserve appropriation intended to provide fund equity to begin the next fiscal year. This appropriation is required to fund City activities when revenue is not received. An example is in the General Fund wherein the majority of tax revenue is not received between the months of July and October.

**CDBG Community Development Block Grant Fund:** A fund used to account for entitlement grant funds from the U.S. Department of Housing and Urban Development (HUD).

Committed Fund Balance: Constraints placed on the use of amounts are imposed by formal action of the government's highest level of decision-making authority.

**Contingency:** An appropriation of funds to cover unforeseen events and emergencies which occur during the fiscal year.

**Debt Service**: Payment of general long-term debt principal and interest.

**Debt Service Fund:** A fund established to finance and account for the payment of interest and principal on all general obligation debt, serial and term, other than that payable exclusively from special assessments and revenue debt issued for and serviced by a governmental enterprise.

**Departments:** A major administrative division of the City which indicates overall management responsibility for an operation or a group of related operations within a functional area.

**Depreciation:** (1) Expiration' in the service life of capital assets attributable to wear and tear, deterioration, action of the physical elements, inadequacy of obsolescence. (2) That portion of the cost of a capital asset which is charged as an expense during a particular period.

**EMS:** Emergency Management Services

**Encumbrance**: Obligations in the form of purchase orders, contracts or salary commitments which are chargeable to an appropriation and for which a part of the appropriation is reserved. Obligations cease to be encumbrances when paid or when the actual liability is set up.

Enterprise Fund: A fund established to account for operations that are Financed and operated in a manner similar to private business enterprise in that the costs of providing services to the general public on a continuing basis are recovered primarily through user charges. An example would be the Water Fund or Sewer Fund.

**Expenditure**: This term refers to the outflow of funds paid or to be paid for an asset or goods and services obtained regardless of when the expense is actually paid.

**Fiscal Year**: A twelve month period to which the annual operating budget applies and at the end of which a government determines its financial position and the results of its operations. (July 1 through June 30 for all Oregon municipalities.)

**Forfeiture:** The automatic loss of cash or other property as a punishment for not complying with provisions and as compensation for the resulting damages or losses.

FTE: Full time equivalent position.

**Fund**: A sum of money or other resources set aside for a specific purpose. A division in a budget segregating independent fiscal and accounting requirements.

Fund Balance: The excess of the fund's assets and estimated revenues for the period over its liabilities, reserves, and appropriations for the period. A negative fund balance is sometimes called a deficit.

GASB 54: In February 2009, the Governmental Accounting Standards Board (GASB) issued Statement No. 54, Fund Balance Reporting and Governmental Fund Type Definitions. GASB 54 changed the number of fund balances categories from two to five and required abolishing special revenue funds that were simply transfers from another fund rather than a segregation of incoming restricted revenue for use for a specific purpose.

General Fund: A fund used to account for financial operations of the City which are not accounted for in any other fund. The primary source of revenue are property taxes, franchise fees, state and local shared revenues, licenses and permits, and charges for services provided to other funds. Primary

expenditures in the General Fund are made for police and fire protection, public works and general government.

**General Obligation Bonds:** Bonds for which the full faith and credit of the insuring government are pledged for payment.

**Goal:** A statement of broad direction, purpose or intent; the purpose toward which an endeavor is directed.

**Grant:** A donation or contribution by one governmental unit to another unit. The donation or contribution may be made to aid in the support of a specified purpose or function or general purpose.

**Interfund Loans:** A loan made by one fund to another and authorized by resolution or ordinance.

**Internal Service Fund**: A fund used to account for fiscal activities when goods or services are provided by one department to other departments.

**Levy:** The amount of ad valorem tax certified by a local government for the support of governmental activities.

Local Improvement District (LID): The property which is to be assessed for the cost or part of the cost of local improvement and the property on which the local improvement is located.

Maximum Assessed Value (MAV): The maximum assessed value limitation placed on real or personal property by the constitution. It can increase a maximum of 3 percent each year. The 3 percent limit may be exceeded if there are qualifying improvements made to the property, such as a major addition or new construction.

Modified Accrual Basis: A form of accrual accounting in which expenditures are recognized when the goods or services are received and revenues, such as taxes, are recognized when measurable and available to pay expenditures in the current accounting period.

Nonspendable Fund Balance: Amounts in this classification represent funds that cannot be spent such as inventory, prepaid items, long term receivables and loans; or are legally or contractually required to be maintained intact such as the principal of a Permanent Fund (Jurisdictional Exchange Fund).

**Objective**: A statement of specific direction, purpose or intent based on the needs of the community and the goals established for a given program.

**Operating Budget**: The portion of the budget that pertains to daily operations providing basic governmental services. The operating budget contains appropriations for such expenditures as personal services, supplies, utilities, materials, and capital outlay.

Operating Rate: The rate determined by dividing the local government's operating tax amount by the estimated assessed value of the local government. This rate is needed when a local government wants to impose less tax than its permanent rate will rise.

**Ordinance**: A formal legislative enactment by the governing board of a municipality.

**Organizational Unit:** Any administrative subdivision of the local government, especially one charged with carrying on one or more specific function (such as a department, office or division).

**PERS**: The Public Employees Retirement System. A State of Oregon defined benefit pension plan to which both employees and employer contribute.

**Performance Measures:** Specific quantitative measures of work performed within an activity or program.

Permanent Rate Limit: The maximum rate of ad valorem property taxes that a local government can impose. Taxes generated from the permanent rate limit can be used for any purpose. No action of the local government can increase a permanent rate limit.

**Personnel Services**: Payroll expenses, such as wages, Social Security, medical and dental insurance benefits and retirement contributions.

**Program:** A group of related activities aimed at accomplishing a major service or function for which the municipality is responsible.

**Property Taxes:** Ad valorem tax certified to the county assessor by a local government unit.

Real Market Value (RMV): The amount in cash which could reasonably be expected by an informed seller from an informed buyer in an arm's length transaction as of the assessment date. In most cases, the value used to test the constitutional limit.

**Reserve Fund**: A fund established to accumulate money from year to year for a specific purpose, such as purchase of new equipment.

**Resolution**: A formal order of a governing body, lower legal status than an ordinance.

**Resources:** Total amount available for appropriation, consisting of estimated beginning funds on hand plus anticipated revenues.

Restricted Fund Balance: Constraints placed on the use of funds are either externally imposed by creditors (such as through debt covenants), grantors, contributors, laws or regulations of other governments, or imposed by law through constitutional provisions or enabling legislation.

**Revenues:** Funds that the government receives as income such as tax payments, fees for specific services, receipts from other governments, fines, forfeitures, grants, shared revenues and interest income.

**Revenue Bonds:** Bonds issued pledging future revenues, usually water, sewer, or storm drainage charges, to cover debt payments in addition to operating costs.

**Risk Management:** An organized attempt to protect a government's assets against accidental loss in the most economical manner.

**Special Revenue Fund:** A fund used to account for the proceeds of specific revenue sources (other than special assessments, expendable trusts, or major capital projects) that are legally restricted to expenditure for specific purposes.

System Development Charges (SDC): A charge levied on new construction to help pay for additional expenses created by this growth or to compensate for already existing capacity in key facilities and systems already in place which support the new development.'

Supplemental Budget: A financial plan prepared to meet unexpected needs or to spend revenues not anticipated when

the regular budget was adopted. It cannot be used to authorize a tax levy.

**Tax Rate**: The amount of property tax paid by property owners for each \$1,000 of their property's assessed value.

**Transfers:** Amounts distributed from one fund to finance activities in another fund. Shown as a requirement in the originating fund and a revenue in the receiving fund.

**Trust Fund:** A fund used to account for fiscal activities of assets held in trust by a local government.

Unappropriated Ending Fund Balance: An amount set aside in the budget to be used as a cash carryover to the next year's budget. It provides the local government with cash until tax money is received from the county treasurer in November. This amount cannot be transferred by resolution or used through a supplemental budget.

**Unassigned Fund Balance:** Amounts in this category are the residual classification of the General Fund.

Working Capital: See unappropriated ending fund balance.

# **APPENDIX F**

# City of Coos Bay Budget Acronyms

ADA	Americans with Disabilities Act	NEPA	National Environmental Policy Act
AFSCME	American Federal State County Municipal Employees	NPDES	National Pollution Discharge Elimination System
AIRS	Area Information Regional System	OCDBG	Oregon Community Development Block grant
BM	Ballot Measure	OCMA	Oregon Coast Music Association
CAM	Coos Art Museum	OCZMA	Oregon Coastal Zone Management Association
CCAT	Coos County Area Transit	ODDA	Oregon Downtown Development Association
CMI	Custom Micro Inc.	ODOT	Oregon Department of Transportation
COLA	Cost of Living Adjustment	OEDD	Oregon Economic Development Department
CPI	Consumer Price Index	OMI	Operations Management International
DARE	Drug and Alcohol Resistance Education	ORS	Oregon Revised Statutes
DEQ	Department of Environmental Quality	OSP	Oregon State Prevention Grant
DSL	Division of State Lands	PERS	Public Employees Retirement System
DUII	Driving Under the Influence of Intoxicants	RSVP	Retired Senior Volunteer Program
ELCB	Empire Lakes Community Building	SCBEC	South Coast Business Employment Corporation
FEMA	Federal Emergency Management Agency	SCDC	South Coast Development Council
FTE	Full Time Employee	SCINT	South Coast Interagency narcotics Team
FY	Fiscal Year – July 1 <sup>st</sup> through June 30 <sup>th</sup>	SDC	System Development Charge
G.O. Bonds	General Obligation Bonds	SMART	Start Making a reader today
LB	Local Budget	SWOYA	Southwestern Oregon Youth Activities
LCDC	Land Conservation and Development Commission		(Boys and Girls Club)
LDO	Land Development Ordinance	SARA	Survey Analyze review Assess
LEDS	Law Enforcement Data Systems		(Community Policing term)
LEED	Leadership Energy Environmental Design	SRO	School Resource Officer
LGPI	Local Government Personnel Institute	STIP	State Transportation Improvement Program
LID	Local Improvement District	The House	Temporary Help in Emergency House
LOC	League of Oregon Cities	UGB	Urban Growth Boundary
LUBA	Land Use Board of Appeals	URA	Urban Renewal Agency
MOA	Mutual Order Agreement	WW	Wastewater
MOU	Memorandum of Understanding		